Dissertation zur Erlangung des Doktorgrades
der Fakultät für Chemie und Pharmazie
der Ludwig-Maximilians-Universität München

Copper(I)-Mediated Regio- and Stereoselective Allylic Substitution	ns
and Their Applications to Natural Product Syntheses	

Von

Darunee Soorukram

Aus

Buriram, Thailand

München 2006

Erklärung

Diese Dissertation wurde im Sinne von § 13 Abs. 3 bzw. 4 der Promotionsordnung vom 29. Januar 1998 von Professor Dr. Paul Knochel betreut.

Ehrenwörtliche Versicherung

Diese Dissertation wurde selbständig, ohne unerlaubte Hilfe erarbeitet.

München, 6.11.2006

Darunee Soorukram

Dissertation eingereicht am 6.11.2006

1. Gutachter: Prof. Dr. Paul Knochel

2. Gutachter: Prof. Dr. Thomas Lindel

Mündliche Prüfung am 4.12.2006

This work was carried out from June 2003 to July 2006 under the supervision of Professor Dr. Paul Knochel at the Department Chemie und Pharmazie of the Ludwig-Maximilians-Universität, München.



Firstly, I would like to express my appreciation to Prof. Dr. Paul Knochel for giving me the great opportunity to do my PhD in his group and for his encouragement throughout the course of this work.

I am grateful to Prof. Dr. Thomas Lindel for agreeing to be my "Zweigutachter", as well as Prof. Dr. Hans Rudolf Pfaendler, Prof. Dr. Konstantin Karaghiosoff and Prof. Dr. Manfred Heuschmann for their interest for this manuscript.

I also would like to thank Dr. Lutz Ackermann, Dr. Srinivas Reddy Dubbaka and Sylvie Perrone for the careful correction of this manuscript.

I thank Ludwig-Maximilians-Universität, München and the DFG for financial support.

Furthermore, I would like to thank all the students and post-docs who came and went throughout my PhD for their suggestions, support and friendships which have made my time in Germany an enjoyable and worthwhile experience. I would especially like to thank Dr. Tanasri Bunlaksananusorn, Dr. Isabel M. Calaza, Dr. Xiaoyin Yang, Dr. Ioannis Sapountzis, Dr. Nina Gommermann, Dr. Tobias Korn, Dr. Helena Leuser, Andrei Gavryshin, Murthy Cheemala, Christiane Kofink, Christina Despotopoulou, Christoph Rohbogner, Marc Morsin, Wenwei Lin, Ching-Yaun Liu, Sylvie Perrone, Armin Stoll, Christian Rahut, Hongjun Ren, Felix Kopp, Simon Matthe, Dr. Arkady Krasovskiy, Valeria Krasovskaya, Nadege Boudet, Ludwig Kaspar and Robert Born for their support and friendships.

I thank Vladimir Malakov and Beatrix Cammelade for their professional administrative assistance facilitates my life in the group and in Germany. I thank the analytical team, Dr. D. Stephenson, Dr. C. Dubler, Dr. W. Spahl, B. Tschuk, T. Bruck, H. Schulz and G. Kaser for their invaluable help, and also Yulia Tavik for the measurement of HPLC spectra.

Finally, none of this would have been possible without the constant love and encouragement of my family. I would like to thank them especially my mother, brother and sisters for their great love, kind understanding and unquestioning support, as well as my friends for their friendship and support throughout my time in Germany.

Parts of this Ph.D. thesis have been published

- 1. Calaza, I. M.; Yang, X.; Soorukram, D.; Knochel, P. "Stereoselective S_N 2-Substitutions Using Polyfunctional Lithium Arylcuprates Prepared by an Iodine-Copper Exchange" Org. Lett. **2004**, 6, 529.
- 2. Soorukram, D.; Knochel, P. "Enantioselective Synthesis of α -Ionone Derivatives Using an Anti S_N2' Substitution of Functionalized Zinc Organometallics" *Org. Lett.* **2004**, *6*, 2409.
- 3. Soorukram, D.; Knochel, P. "Copper-Catalyzed Preparation of Ketones Bearing a Stereogenic Center in α Position" *Angew. Chem. Int. Ed.* **2006**, *45*, 3686.
- 4. Soorukram, D.; Knochel, P. "A Practical Synthesis of Optically Active α-Substituted Ketones in High Enantiomeric Excess" *Synthesis (Accepted)*.
- 5. Soorukram, D.; Knochel, P. "Formal Enantioselective Synthesis of (+)-Estrone" *Manuscript submitted for publication.*
- 6. Soorukram, D.; Metzger, A.; Knochel, P. "Copper(I)-Mediated Regio- and Stereoselective Allylic Substitutions and Applications to Natural Products Syntheses" *Manuscript in preparation*.

Table of Contents

Introduction

1. General introduction	1
1.1. Transition metal-catalyzed allylic substitutions	1
1.2. Enantioselective copper-catalyzed (and -mediated) allylic substitution reaction	ons 5
1.3. Applications of allylic substitutions to natural products syntheses	12
2. Objectives	13
Results and Discussion	
1. Copper(I)-mediated enantioselective <i>anti-S</i> _N 2′substitution reactions with cycl	ic allylic
alcohol derivatives	15
1.1. Introduction	15
1.2. Preparation of the chiral cyclic allylic alcohol (24)	16
1.3. Enantioselective anti-S _N 2' substitution reactions of sterically hindere	ed allylic
phosphate (R)-26 and pentafluorobenzoate (R)-27 with diorganozincs (R_2Zn_2)) 18
1.4. Enantioselective anti-S _N 2'substitution reactions of sterically hindere	d allylic
phosphate (R)-26 with mixed diorganozincs RZnCH ₂ SiMe ₃	19
1.5. Applications	23
2. Copper(I)-mediated stereoselective $anti-S_N2'$ substitution reactions ar	nd their
applications	25
2.1. Application to cross-coupling reactions	25
2.2. Application to the synthesis of chiral ketones bearing an α-stereogenic center.	r 27
2.2.1. Introduction	27
2.2.2. Synthesis of enantiomerically enriched cycloalkenyl iodides	29
2.2.3. Oxidation reaction using dioxybis(trimethylsilane) [(Me ₃ SiO) ₂]	33
2.2.4. Oxidation reaction using B(OMe) ₃ / NaBO ₃ ·4H ₂ O	37
2.2.5. Application: Preparation of a chiral caprolactone	40

3. Formal total synthesis of (+)-estrone via asymmetric allylic substitution					
3.1. Introduction	41				
3.2. Retrosynthesis	44				
3.3. Synthesis of the chiral polyfunctional cyclopentenol derivative 70	45				
3.3.1. Synthesis of a cyclic electrophile starting from racemic starting materials	45				
3.3.2. Determination of the relative configuration of the starting materials	47				
3.3.3. Synthesis of enantiomerically pure allylic alcohol by enzymatic resolution	48				
3.4. Synthesis of the diorganozinc reagent	52				
3.5. Formal total enantioselective synthesis of (+)-estrone					
3.5.1. Enantioselective <i>anti-S_N2′</i> substitution reaction	53				
3.5.2. Formation of the C-ring of the steroidal skeletal	54				
3.5.2.1. Attempted formation of the C-ring of the steroidal skeletal by us	ing a				
Heck reaction	54				
3.5.2.2. Formation of the C-ring of the steroidal skeletal via a ke	etone				
intermediate	56				
4. Summary	58				
Experimental Part					
1. General Conditions	63				
2. Typical Procedures	64				
2.1. Typical procedure for the synthesis of 2-iodocycloalk-2-enones (TP 1)	64				
2.2. Typical procedure for the asymmetric reduction of 2-iodocycloalk-2-enones (TP 2	2)65				
2.3. Typical procedure for <i>anti</i> -S _N 2′substitutions of mixed dialkylzinc reas	gents				
RZnCH ₂ SiMe ₃ (TP 3)	65				
2.4. Typical procedure for <i>anti-S_N2</i> substitutions of dialkylzincs (TP 4)	65				
2.5. Typical procedure for <i>anti-S_N2</i> substitutions of alkylzinc halides (TP 5)	65				
2.6. Typical procedure for S_N 2 substitutions of arylcuprates (TP 6)	66				
2.7. Typical procedure for the preparation of chiral ketones bearing α-stereogenic ce					
by the oxidation using $(TMSO)_2(TP7)$	66				

	2.8. Typical procedure for the preparation of chiral ketones bearing α -stereogenic center				
	by the oxidation using B(OMe) ₃ /NaBO ₃ ·4H ₂ O (TP 8)	66			
3.	Copper(I)-mediated enantioselective anti-S _N 2'substitution reactions with	sterically			
hindered cyclic allylic alcohol derivatives 67					
4.	$Copper(I)\mbox{-mediated} stereoselective \textit{anti-}S_{N}2' \ \ substitution reactions \ \mbox{arti-}S_{N}2' \ \ substitution \ \ \ reactions \ \ \ \ \ \ \ \ \ \ \ \ \ \ \ \ \ \ \$	nd their			
ap	plications	79			
5. Formal total synthesis of (+)-estrone via asymmetric allylic substitution					
6.	Abbreviation	119			

1. General introduction

The continuous search for biologically active molecules in the pharmaceutical and agrochemical industries is one of the largest research areas, in which synthetic organic chemistry plays a fundamental role. Most biologically active molecules are synthesized in chemical laboratories and not extracted from plants, therefore there is a constant need for the development of new methods for selective carbon-carbon and carbon-heteroatom bond forming reactions. Such procedures should ideally be mild and highly tolerant towards a wide range of functional groups. The development of asymmetric metal-catalyzed reactions has played a significant role for the access to biologically relevant molecules. Among the most widely used reactions such as hydrogenations, ¹ epoxidations ² or dihydroxylations, ³ asymmetric allylic substitutions are also considered as a powerful method to access to biologically active molecules.

1.1 Transition metal-catalyzed allylic substitutions

Synthetic methods, which allow the stereoselective construction of a carbon skeleton in a predictable and reliable fashion, are of great value in organic synthesis. Among the methodologies that chemists use to create stereogenic centers, allylic substitution is of considerable importance. Transition metal-catalyzed (or -mediated) allylic substitutions are particularly important and have become versatile synthetic methodologies in contemporary

-

¹ a) Rautenstrauch, V.; Hoang-Chong, X.; Churlaud, R.; Abdur-Rashid, K.; Morris, R. H. *Chem. Eur. J.* **2003**, *9*, 4954; b) Blaser, H.-U.; Malan, C.; Pugin, B.; Spindler, F.; Steiner, H.; Studer, M. *Adv. Synth. Catal.* **2003**, *345*, 103; c) Everaere, K.; Mortreux, A.; Carpentier, J.-F. *Adv. Synth. Catal.* **2003**, *345*, 67; d) Saluzzo, C.; Lemaire, M. *Adv. Synth. Catal.* **2002**, *344*, 915; e) Fan, Q. H.; Li, Y. M.; Chan, A. S. C. *Chem. Rev.* **2002**, *102*, 3385; f) Palmer, M. J.; Wills, M. *Tetrahedron Asymmetry* **1999**, *10*, 2045; g) Noyori, R.; Hashiguchi, S. *Acc. Chem. Res.* **1997**, *30*, 97; h) Noyori, R. *Angew. Chem. Int. Ed.* **2002**, *41*, 2008.

² a) Behrens, C. H.; Sharpless, K. B. *Aldrichim. Acta* **1983**, *16*, 67; b) Rao, A. S. *Comprehensive Organic Synthesis*, (Eds.; Trost, B. M.; Fleming, I.), Pergamon Press, Oxford, **1991**, *Vol.* 7, 357; c) Jacobsen, E. N.; Wu, M. H. in *Comprehensive Asymmetric Catalysis*, (Eds.; Jacobsen, E. N.; Pfaltz, A.; Yamamoto, H.), Springer, Berlin, **1999**, 649; d) Katsuki, T. in *Catalytic Asymmetric Synthesis*, 2nd ed.; (Ed.; Ojima, I.), Wiley-VCH, New York, **2000**, 287; e) Muniz-Fernandez, K.; Bolm, C. in *Transition Metals for Organic Synthesis*, (Eds.; Beller, M.; Bolm, C.), Wiley-VCH, Weinhiem, **1998**, *Vol.* 2, 271.

³ For reviews, see: a) Kolb, H. C.; Van nieuwenhze, M. S.; Sharpless, K. B. Chem. Rev. 1994, 94, 2483; b) Johnson, R. A. Catalytic asymmetric dihydroxylation discovery and development, in: Catalytic Asymmetric Synthesis, (Eds.; Ojima, I.; Sharpless, K. B.), VCH, New York, 2000, 357; c) Wang, Z.-M.; Sharpless, K. B. J. Org. Chem. 1994, 59, 8302; d) Ahrgren, L.; Sutin, L. Org. Process Res. Dev. 1997, 1, 425; e) Lu, X.; Xu, Z.; Yang, G. Org. Process Res. Dev. 2000, 4, 575; f) Bolm, C.; Gerlach, A. Eur. J. Org. Chem. 1998, 21; g) Song, C. E.; Lee, S. G. Chem. Rev. 2002, 102, 3495; h) Vos, D. E. D.; Dams, M.; Sels, B. F.; Jacobs, P. A. Chem. Rev. 2002, 102, 3615; i) Kolb, H. C.; Anderson, P. G.; Sharpless, K. B. J. Am. Chem. Soc. 1994, 116, 1278.

organic chemistry.⁴ The allylic substitution of the substrate $\bf 1$ with a carbon nucleophile can give two different products, the S_N2 -product or α -product ($\bf 2a$) or the S_N2 -product or γ -product ($\bf 2b$) (Scheme 1). These two products are formed by the direct displacement of a leaving group in $\bf 1$ through an S_N2 reaction affording $\bf 2a$ or by the displacement of a leaving group in $\bf 1$ involving an allylic shift of the double bond affording the regioisomer $\bf 2b$ (Scheme 1).

Scheme 1. Regioselectivity of the allylic substitution reaction.

Because of this regioselectivity issue, the development of methods allowing a selective C–C bond formation have been extensively studied and it has been shown that the regioselectivities of these processes depend on a variety of factors: i.e. metal ion, ligand, nucleophile, leaving group and reaction conditions. A selective C–C bond formation at the γ -position has attracted more interest, since, in addition to the formation of a new C–C bond in the allylic substitution, a new stereogenic center is created (for Nu \neq R, Nu \neq vinyl and R \neq H) (Scheme 1).

A variety of organometallic compounds undergo nucleophilic substitutions on allylic substrates. Palladium has been often used as a catalyst for these reactions. Palladium-catalyzed allylic substitutions and their asymmetric version have been extensively studied and widely used in a variety of total syntheses.⁵ However, in spite of the success achieved with

Soc. 2005, 127, 17516; g) Hegedus, L. in Organometallic in Synthesis, (Ed.; Schlosser, M.), Wiley, New York, 1994, 385.
a) Diederich, F.; Stang, P. J. Eds. Metal-catalyzed Cross-coupling Reactions, Wiley-VCH, Weinheim, 1998; b)

⁴ a) Trost, B. M.; Lee, C. in *Catalytic Asymmetric Synthesis*, 2nd ed.; (Ed.; Ojima, I.), Wiley-VCH, New York, **2000**, 593; b) Pfaltz, A.; Lautens, M. in *Comprehensive Asymmetric Catalysis I-III*, (Eds.; Jacobsen, E. N.; Pfaltz, A.; Yamamoto, H.), Springer, Berlin, **1999**, 833; c) Fristrup, P.; Jensen, T.; Hoppe, J.; Norrby, P.-O. *Chem. Eur. J.* **2006**, *12*, 5352; d) Tan, Z.; Negishi, E. *Angew. Chem. Int. Ed.* **2006**, *45*, 762; e) Hayashi, S.; Hirano, K.; Yorimisu, H.; Oshima, K. *J. Am. Chem. Soc.* **2006**, *128*, 2210; f) Watson, I. D. G.; Yudin, A. K. *J. Am. Chem.*

a) Diederich, F.; Stang, P. J. Eds. Metal-catalyzed Cross-coupling Reactions, Wiley-VCH, Weinheim, 1998; b) Tsuji, J. Palladium Reagents and Catalysts. Innovations in Organic Synthesis, John Wiley & Sons, New York, 1995, 290; c) Godleski, S. A. in Comprehensive Organic Synthesis, (Ed.; Trost, B. M.), Perganon Press, New York, 1991, Vol. 4, 585; d) Farina, V.; Drishnamurthy, V.; Scott, W. J. in Organic Reactions, (Ed.; Paquette, L. A.), John Wiley & Sons, New York, 1997, Vol. 50, 1; e) Hegedus, L. S. Coord. Chem. Rev. 1996, 147, 443; f) Suzuki, A.; Miyaura, N. Chem. Rev. 1995, 95, 2457; g) Reiser, O. Angew. Chem. Int. Ed. Engl. 1993, 32, 547; h) Trost, B. M.; VanVranken, D. L. Chem. Rev. 1996, 96, 395; i) Frost, C. G.; Howarth, J.; Williams, J. M. J. Tetrahedron: Asymmetry 1992, 3, 1089; j) Consiglio, G.; Waymouth, R. M. Chem. Rev. 1989, 89, 257.

palladium-catalyzed allylic substitution reactions, this research area is still challenging. For example, the control of the regio- and enantioselectivities for unsymmetrically substituted allylic substrates, especially for monosubstituted ones, remain an unsolved problem, because the nucleophile usually attacks the terminal carbon in these substrates, when palladium complexes are used as catalyst (Scheme 2).^{6,7}

$$\begin{array}{c} \text{CH}_2(\text{CO}_2\text{Me})_2 \\ [\text{Pd}(\text{allyl})\text{CI}]_2 \text{ - Ligand (2 mol\%)} \\ \hline \text{BSA, KOAc, toluene, } -10 \, ^{\circ}\text{C, 16 h} \\ \hline \\ \text{Ph} \\ \hline \\ \text{OAc} \\ \\ \hline \\ \text{Ph} \\ \hline \\ \text{OAc} \\ \\ \hline \\ \text{Ph} \\ \hline \\ \text{OAc} \\ \hline \\ \text{CO}_2\text{Me} \\ \hline \\ \text{CO}_2\text{Me} \\ \hline \\ \text{Ph} \\ \hline \\ \text{CO}_2\text{Me} \\ \hline \\ \text{Ph} \\ \hline \\ \text{CO}_2\text{Me} \\ \hline \\ \text{Ph} \\ \hline \\ \text{CO}_2\text{Me} \\ \hline \\ \text{CO}_2\text{M$$

Scheme 2. Regioselectivity for palladium-catalyzed substitution reaction.^{6,7}

Numerous nucleophiles have been used in palladium-catalyzed allylic substitution reactions.⁸ However, the reaction is more difficult with non-stabilized carbanions, such as organozinc compounds⁹ and Grignard reagents.¹⁰ Further, for unsymmetrically substituted allylic derivatives (Scheme 2) the situation is more complex and challenging, as both regioand enantioselectivity need to be controlled. Accordingly, metals, such as nickel (Scheme 3),¹¹ iridium (Scheme 4),¹² molybdenum (Scheme 5),¹³ ruthenium (Scheme 6),¹⁴ tungsten

Delapierre, G.; Brunel, J. M.; Constantieux, T.; Buono, G. Tetrahedron: Asymmetry 2001, 12, 1345.

⁷ Prétôt, R.; Pfaltz, A. Angew. Chem. Int. Ed. **1998**, 37, 323.

⁸ Keinan, E.; Sahai, M. J. Chem. Soc., Chem. Comm. 1984, 10, 648.

⁹ Knochel, P.; Calaza, M. I.; Hupe, E. Carbon-Carbon Bond-Forming Reactions Mediated by Organozincs Reagents in Metal-Catalyzed Cross-Coupling Reactions, (Eds.; de Meijere, A.; Diederich, F.), Wiley-VCH, Weinheim, **2004**, Vol. 2, 619.

Knochel, P.; Sapountzis, I.; Gommermann, N. Carbon-Carbon Bond Forming Reactions Mediated by Organomagnesium Reagents in Metal-Catalyzed Cross-Coupling Reactions, (Eds.; de Meijere, A.; Diederich, F.), Wiley-VCH, Weinheim, 2004, Vol. 2, 671.

¹¹ a) Bricout, H.; Carpentier, J.-F.; Mortreux, A. *Tetrahedron Lett.* **1996**, *37*, 6105; b) Chung, K.-G.; Miyake, Y.; Uemura, S. *J. Chem. Soc.*, *Perkin Trans.* 1 **2000**, 2725.

¹² a) Garcia-Yebra, C.; Janssen, J. P.; Rominger, F.; Helmchen, G. *Organometallics* **2004**, 23, 5459; b) Fuji, K.; Kinoshita, N; Tanaka, K.; Kawabata, T. *Chem. Commun.* **1999**, 2289; For a review, see: c) Takeuchi, R. *Synlett* **2002**, 1954.

a) Belda, O.; Moberg, C. Acc. Chem. Res. **2004**, 37, 159; b) Trost, B. M.; Hachiya, I. J. Am. Chem. Soc. **1998**, 120, 1104; c) Lloyd-Jones, G. C.; Krska, S. W.; Hughes, D. L.; Gouriou, L.; Bonnet, V. D.; Jack, K.; Sun, Y.;

(Scheme 7),¹⁵ rhodium (Scheme 8)¹⁶ and copper (Scheme 9-13)¹⁷ have emerged as efficient systems.

OAc
$$\frac{\text{Ni(COD)}_2 - \text{Ligand (2 mol\%)}}{\text{CH}_2(\text{CO}_2\text{Me})_2 \text{ (1.5 equiv)}}$$

BSA (1.5 equiv), THF

 $20\,^{\circ}\text{C}$, 3.5 min $\frac{\text{CO}_2\text{Me}}{\text{Me}}$
 $\frac{\text{CO}_2\text{Me}}{$

Scheme 3. Regioselectivity for nickel-catalyzed substitution reaction. 11a

Ph OAc
$$\frac{[IrCl(COD)]_2 - Ligand (2 mol\%)}{NaCH(CO_2Me)_2 (3 equiv)} + Ph CO_2Me + Ph CO_2Me$$

$$THF, 67 °C, 24 h$$

$$Yield = 99\%$$

$$Branched:Linear = 95:5$$

Scheme 4. Regioselectivity for iridium-catalyzed substitution reaction. ^{12a}

$$\begin{array}{c} \text{OCO}_2\text{Me} \\ \text{F} \\ \hline \\ \text{Mo(CO)}_6 \text{ (10 mol\%)} \\ \text{Ligand (15 mol\%)} \\ \\ \text{NaCH(CO}_2\text{Me)}_2 \\ \text{THF, 67 °C} \\ \end{array} \\ \begin{array}{c} \text{MeO}_2\text{C} \\ \text{CO}_2\text{Me} \\ \\ \text{CO}_2\text{Me} \\ \\ \text{Yield = 84-91\%} \\ \\ \text{Branched:Linear = 19:1} \\ \end{array}$$

Scheme 5. Regioselectivity for molybdenum-catalyzed substitution reaction. ^{13f}

$$\begin{array}{c} \text{Ph} & \text{OCO}_2 \text{t-Bu} & \frac{\text{NaCH}(\text{CO}_2\text{Me})_2 \text{ (3 equiv)}}{[\text{Cp}^*\text{Ru}(\text{NCCH}_3)_3]\text{PF}_6} & \text{Ph} & \text{CO}_2\text{Me} \\ & \text{(10 mol\%), DMF, r.t., 10 min} & \text{Yield = 99\%} \\ & \text{Cp}^* = \eta^5 - \text{C}_5\text{Me}_5 & \text{Branched:Linear = 12:1} \\ \end{array}$$

Scheme 6. Regioselectivity for ruthenium-catalyzed substitution reaction. ^{14a}

Reamer, R. A. *J. Am. Chem. Soc.* **2004**, *126*, 702; d) Glorius, F.; Pfaltz, A. *Org. Lett.* **1999**, *1*, 141; e) Glorius, F.; Neuburger, M.; Pfaltz, A. *Helv. Chim. Acta* **2001**, *84*, 3178; f) Palucki, M.; Um, J. M.; Yasuda, N.; Conlon, D. A.; Tsay, F.-R.; Hartner, F. W.; Hsiao, Y.; Marcune, B.; Karady, S.; Hughes, D. L.; Dormer, P. G.; Reider, P. J. *J. Org. Chem.* **2002**, *67*, 5508.

a) Trost, B. M.; Fraisse, P. L.; Ball, Z. T. *Angew. Chem. Int. Ed.* **2002**, *41*, 1059; b) Zhang, S. W.; Mitsudo, T.; Kondo, T.; Watanabe, Y. *J. Organomet. Chem.* **1993**, *450*, 197; c) Kondo, T.; Ono, H.; Satake, N.; Mitsudo, T.; Watanabe, Y. *Organometallics* **1995**, *14*, 1945.

a) Lloyd-Jones, G. C.; Pfaltz, A. Angew. Chem. Int. Ed. 1995, 34, 462; b) Trost, B. M.; Hung, M. H. J. Am. Chem. Soc. 1983, 105, 7757; c) Lehmann, J.; Lloyd-Jones, G. C. Tetrahedron 1995, 51, 8863.

¹⁶ a) Hayashi, T.; Okada, A.; Suzuka, T.; Kawatsura, M. *Org. Lett.* **2003**, *5*, 1713; b) Evans, P. A.; Leahy, D. K. *J. Am. Chem. Soc.* **2003**, *125*, 8974; c) Kazmaier, U.; Stolz, D. *Angew. Chem. Int. Ed.* **2006**, *45*, 3072.

Karlström, A. S. E.; Bäckvall, J.-E. in *Modern Organocopper Chemistry*, (Ed.; Krause, N.), Wiley-VCH, Weinheim, Germany, **2002**, 259.

$$Ar = 1-naphthyl$$

$$Ar = 1-naphthyl$$

$$OP(O)(OEt)_2$$

$$OP(OEt)_2$$

$$OP(O$$

Scheme 7. Regioselectivity for tungsten-catalyzed substitution reaction. ^{15a}

$$\begin{array}{c} \text{Ot-$Bu} \\ \text{Me} \\ \text{OP(O)(OEt)}_2 \end{array} \\ \begin{array}{c} F_3 \text{COC}^{N} \\ \text{Zn} \end{array} (2 \text{ equiv}) \\ \hline [RhCl(PPh_3)_3] \ (2.5 \text{ mol}\%) \\ P(Oi-$Pr)_3 \ (10 \text{ mol}\%) \\ \text{THF, -78 $^{\circ}$C to r.t., 12 h} \end{array} \\ \begin{array}{c} \text{Me} \\ \text{F}_3 \text{COCN} \\ \text{CO}_2 t\text{-Bu} \\ \text{Yield = 98\%} \\ \text{Branched:Linear = 99:1} \end{array}$$

Scheme 8. Regioselectivity for rhodium-catalyzed substitution reaction. ^{16c}

1.2 Enantioselective copper-catalyzed (and -mediated) allylic substitution reactions

Copper(I) salts are generally less expensive than the corresponding palladium(II) salts, 18 and are widely used in organic synthesis. 19 Copper(I)-catalyzed and -mediated allylic substitution reactions allow the use of nucleophiles including organozine compounds and Grignard reagents, thus being complementary to palladium catalysis. Moreover, copper(I)-catalyzed allylic substitution reactions usually proceed with high S_N2 regionselectivity. 20 Copper(I)-catalyzed allylic substitutions attracted considerable attention, and valuable investigations have been carried out to elucidate their mechanisms.

The chiral information in copper-catalyzed allylic substitution reactions can be contained either in the allylic electrophile²¹ or in the chiral copper catalyst.²² For the later

Price from Aldrich catalog 2005-2006: $PdCl_2$ (99%); 1 g = 65.40 Euro, CuCl (\geq 98%); 100 g = 29.30 Euro.

¹⁹ a) Lipshutz, B. H.; Sengupta, S. *Org. React.* **1992**, *41*, 135; b) Krause, N.; Gerold, A. *Angew. Chem. Int. Ed. Engl.* **1997**, *36*, 186; c) Nakamura, E.; Mori, S. *Angew. Chem. Int. Ed. Engl.* **2000**, *39*, 3750.

^{a) Goering, H. L.; Singleton, V. D., Jr. J. Am. Chem. Soc. 1976, 98, 7854; b) Goering, H. L.; Singleton, V. D., Jr. J. Org. Chem. 1983, 48, 1531; c) Ibuka, T.; Nakao, T.; Nishii, S.; Yamamoto, Y. J. Am. Chem. Soc. 1986, 108, 7420; d) Ibuka, T.; Tanaka, M.; Nishii, S.; Yamamoto, Y. J. Am. Chem. Soc. 1989, 111, 4864; e) Arai, M.; Kawasuji, T.; Nakamura, E. J. Org. Chem. 1993, 58, 5121; f) Yamamoto, Y.; Yamamoto, S.; Yatagai, H.; Maruyama, K. J. Am. Chem. Soc. 1980, 102, 2318; g) Goering, H. L.; Kantner, S. S. J. Org. Chem. 1984, 49, 422; h) Bäckvall, J.-E.; Sellen, M.; Grant, B. J. Am. Chem. Soc. 1990, 112, 6615.}

²¹ a) Belelie, J. L.; Chong, J. M. *J. Org. Chem.* **2001**, *66*, 5552; b) Ibuka, T.; Habashita, H.; Otaka, A.; Fujii, N.; Oguchi, Y.; Uyehara, T.; Yamamoto, Y. *J. Org. Chem.* **1991**, *56*, 4370; c) Marino, J. P.; Viso, A.; Lee, J.-D.; de

approach, the first report appeared in 1995 by Bäckvall, van Koten and co-workers. They disclosed the copper-catalyzed asymmetric allylic substitution of allylic acetate $\bf 3$ using butylmagnesium iodide providing the product ($\it R$)- $\bf 4$ using the chiral arenethiolato-copper(I) complex $\bf 5$ (Scheme 9).

Scheme 9. The first copper-catalyzed asymmetric allylic substitution by Bäckvall, van Koten and co-workers.^{22a}

The enantiomeric excess of the product, such as **4**, heavily depends on several factors including the coordinating ability of the leaving group in the allylic substrate, the reaction temperature and the sequence of substrate addition. Subsequently, the enantiomeric excess of 64% was achieved by using the chiral copper catalyst **6** (Scheme 9).^{22b-c}

A breakthrough in copper-catalyzed asymmetric allylic substitutions was reported in 1999, when Dübner and Knochel used dialkylzincs as an alkyl source in the presence of a novel copper/ferrocenyl amine catalysts (Scheme 10). ^{22d-e} To reach high enantioselectivities, the catalytic system required a high ratio of ligand to copper, very low reaction temperatures

la Pradilla, R. F.; Fernandez, P.; Rubio, M. B. *J. Org. Chem.* **1997**, *62*, *645*; d) Smitrovich, J. H.; Woerpel, K. A. *J. Org. Chem.* **2000**, *65*, 1601; e) Spino, C.; Beaulieu, C. *J. Am. Che. Soc.* **1998**, *120*, 11832; f) Spino, C.; Beaulieu, C. *Angew. Chem., Int. Ed.* **2000**, *39*, 1930; g) Spino, C.; Beaulieu, C.; Lafreniere, J. *J. Org. Chem.* **2000**, *65*, 7091; h) Denmark, S. E.; Marble, L. K. *J. Org. Chem.* **1990**, *55*, 1984; i) Fleming, I.; Winter, S. B. D. *Tetrahedron Lett.* **1995**, *36*, 1733; j) Tiecco, M.; Testaferri, L.; Santi, C.; Tomassini, C.; Bonini, R.; Marini, F.; Bagnoli, L; Temperini, A. *Org. Lett.* **2004**, *6*, 4751.

a) van Klaveren, M.; Persson, E. S. M.; del Villar, A.; Grove, D. M.; Bäckvall, J.-E.; van Koten, G. Tetrahedron Lett. 1995, 36, 3059; b) Karlström, A. S. E.; Huerta, F. F.; Meuzelaar, G. J.; Bäckvall, J.-E. Synlett 2001, 923; c) Meuzelaar, G. J.; Karlström, A. S. E.; van Klaveren, M.; Persson, E. S. M.; del Villar, A.; van Koten, G.; Bäckvall, J.-E. Tetrahedron 2000, 56, 2895; d) Dübner, F.; Knochel, P. Angew. Chem. Int. Ed. 1999, 38, 379; e) Dübner, F.; Knochel, P. Tetrahedron Lett. 2000, 41, 9233; f) Alexakis, A.; Malan, C.; Lea, L.; Benhain, C.; Fournioux, X. Synlett 2001, 927; g) Alexakis, A.; Croset, K. Org. Lett. 2002, 4, 4147; h) Malda, H.; van Zijl, A. W.; Arnold, L. A.; Feringa, B. L. Org. Lett. 2001, 3, 1169; i) Luchaco-Cullis, C. A.; Mizutani, H.; Murphy, K. E.; Hoveyda, A. H. Angew. Chem. Int. Ed. 2001, 40, 1456.

and the presence of bulky alkyl groups on zinc. For instance, the reaction of cinnamyl chloride (7) with dineopentylzinc provided the product (*S*)-8 with 82% *ee* under catalysis by CuBr·Me₂S/9 (1:10) at –90 °C. By using the chiral ligand 10, the reaction could be carried out at higher temperature, and the enantiomeric excess was increased up to 96% *ee*. However, the use of unbranched dialkylzinc reagents such as dipentylzinc or the functionalized dialkylzinc 11 afforded the corresponding products, such as (*S*)-12, with only 44-65% *ee* (Scheme 10).

Scheme 10. Copper-catalyzed asymmetric allylic substitution by Dübner and Knochel.^{22d-e}

Despite the necessity of bulky alkyl groups on zinc, the work of Dübner and Knochel was an important milestone in copper-catalyzed asymmetric allylic substitutions.

Highly enantioselective allylic substitutions with linear dialkylzincs remained a major challenge, until Feringa and co-workers proposed chiral phosphoramidites as ligands (Scheme 11). Treatment of cinnamyl bromide (**13**) with diethylzinc in the presence of CuBr·Me₂S and phosphoramidite **15** in diglyme at –40 °C afforded (*S*)-**14** with 77% *ee*. Using phosphoramidite **16** with CuOTf in THF led to improved enantioselectivities (86% *ee*). ²³

-

²³ van Zijl, A. W.; Arnold, L. A.; Minnaard, A. J.; Feringa, B. L. Adv. Synth. Catal. **2004**, 346, 413.

Scheme 11. Copper-catalyzed asymmetric allylic substitution by Feringa and co-workers.^{22h}

Recently, an increasing number of copper-catalyzed asymmetric allylic substitutions have emerged. ²⁴ However, asymmetric allylic substitutions catalyzed by chiral copper complexes suffer also from a poor scope, and the corresponding chiral copper complexes have to be optimized for each class of allylic substrates. Moreover, the deliberate use of functionalized alkylzinc halides (RZnX) instead of dialkylzinc reagents (R₂Zn) led to poor enantioselectivities. ^{22d-e} Therefore, syntheses relying on generally applicable chiral allylic electrophiles are more appealing, ²¹ since allylic alcohols can be readily prepared in optically enriched form by several asymmetric syntheses. ²⁵ Furthermore, the transfer of chirality using chiral precursors has the advantage of being rather predictable. Based on this approach, Calaza and Knochel recently reported the use of various functionalized diorganozincs and organozinc halides in the presence of CuCN·2LiCl ²⁶ for enantioselective *anti*-S_N2′ substitutions with chiral cyclic 2-iodo-allylic alcohol derivatives leading to the substitution products in high yields and up to 97% *ee* (Scheme 12).²⁷

Ochima, K.; Yorimitsu, H. Angew. Chem. Int. Ed. 2005, 44, 4435; and references cited therein.

_

a) Lin, G.-Q.; Li, Y.-M.; Chan, A. S. C. *Principles and Applications of Asymmetric Synthesis*, Wiley-Interscience, New York, **2001**; b) Gawley, R. E.; Aube, J. *Principles of Asymmetric Synthesis*, Pergamon, Oxford, **1996**; c) Noyori, R. *Asymmetric Catalysis in Organic Synthesis*, Wiley, New York, **1994**; d) Gao, Y.; Hanson, R. M.; Klunder, J. M.; Ko, S. Y.; Masamune, H.; Sharpless, K. B. *J. Am. Chem. Soc.* **1987**, *109*, 5765; e) Carlier, P. R.; Mungall, W. S.; Schröder, G.; Sharpless, K. B. *J. Am. Chem. Soc.* **1988**, *110*, 2978.

²⁶ Knochel, P.; Yeh, M. C. P.; Berk, S. C.; Talbert, J. *J. Org. Chem.* **1988**, *53*, 2390.

²⁷ Calaza. M. I.; Hupe, E.; Knochel, P. *Org. Lett.* **2003**, *5*, 1059.

Scheme 12. Stereoselective *anti*- S_N 2′substitutions of chiral cyclic 2-iodo-allylic alcohol derivatives with organozinc reagents. ²⁷

The reaction proved also to be generally applicable for open-chain substrates. The reaction of the (E)-allylic pentafluorobenzoate 17 (94% ee) with dipentylzinc produced the expected (E)-substituted product in 83% yield with 90% ee as well as ca. 9% yield of the (Z)product (Scheme 13). ²⁸ The formation of the (Z)-product results from an *anti*-substitution of the zinc-copper reagent via a conformation of type **18B** (Scheme 13). By comparing the allylic 1,3-strain²⁹ of the two possible conformations (18A and 18B) that can undergo an anti-S_N2'substitution, a higher allylic 1,3-strain (between H¹ and R¹) in conformer **18B** (Scheme 13) disfavored the substitution reaction via this conformer. To disfavor this conformation further, the (Z)-allylic pentafluorobenzoate was used. With such a substrate, the disfavoured conformation of type 18C displays considerable allylic 1,3-strain.²⁹ The (Z)allylic pentafluorobenzoates 19 reacted with various linear functionalized zinc-copper reagents with high anti-S_N2'selectivity allowing excellent stereocontrol for the synthesis of acyclic alkenes (Scheme 13). Interestingly, this substitution reaction can be applied to the elaboration of stereoselective chiral quaternary centers. The reactions of trisubstituted (Z)allylic pentafluorobenzoates furnished the substitution products with high enantiomeric excesses (Scheme 14). 30 The applications of this method for the preparation of natural products as well as of chiral tertiary alcohols, amines and isocyanates bearing a tertiary chiral center with high enantioselectivities were also subsequently reported (Scheme 14). ^{28, 30}

Harrington-Frost, N.; Leuser, H.; Calaza, M. I.; Kneisel, F. F.; Knochel, P. Org. Lett. 2003, 5, 2111.

²⁹ Hoffmann, R. W. Chem. Rev. **1989**, 89, 1841.

³⁰ Leuser, H.; Perrone, S.; Liron, F.; Kneisel, F. F.; Knochel, P. Angew. Chem. Int. Ed. **2005**, 44, 4627.

Scheme 13. Stereoselective *anti*- S_N2 'substitutions of (*Z*)-allylic pentafluorobenzoates with polyfunctionalized zinc-copper reagents.²⁸

Scheme 14. Stereoselective *anti*- S_N 2'allylic substitutions of the trisubstituted allylic pentafluorobenzoates and applications to the preparation of chiral tertiary alcohols, amines and isocyanates.³⁰

As mentioned above, copper-catalyzed or -mediated allylic substitution reactions usually proceed with high S_N2 regionselectivity with various allylic electrophiles. Further, it has been shown that organocuprates will undergo *anti*- S_N2 reaction with allylic carboxylates, $^{20a-b}$ sulfonates, $^{20c-d}$ halides, 20e and phosphates. The allylic substitution reaction between an allylic ester and a lithium dialkylcuprate is presently considered to involve three

_

³¹ Yanagisawa, A.; Noritake, Y.; Nomura, N.; Yamamoto, H. Synlett, **1991**, 251.

steps (Scheme 15). $^{20, 32}$ The initial loss of the leaving group generates a π -allylcopper(III) intermediate, in which the memory of the position of the leaving group is lost. This intermediate equilibrates with a σ -allylcopper(III) intermediates, from which a mixture of α -and γ -allylation products form. The formation of E- and Z-products has been taken as evidence of the presence of the σ -allylcopper(III) intermediates, and the regioselectivity has been considered to depend on the reactivity of these intermediates from which the allylation products form.

Recently, based on the reports that Lewis acid favors *anti* and γ -selective reaction³³ and on the study in mechanism and regioselectivity of reductive elimination of π -allylcopper(III) intermediates by E. Nakamura,³⁴ the mechanism of allylic substitutions was proposed to occur via an enyl[σ + π]-complex without going through a π -allylcopper(III) complex (Scheme 16).

Scheme 15. Conventional mechanism of allylic carboxylates with lithium diorganocuprate.³²

³² a) Karlstorm, A.; Sofia, E.; Bäckvall, J.-E. *Chem. Eur. J.* **2001**, 7, 1981; b) Keinan, E.; Bosch, E. *J. Org. Chem.* **1986**, *51*, 4006.

-

³³ a) Nakamura, E.; Sekiya, K.; Arai, M.; Aoki, S. *J. Am. Chem. Soc.* **1989**, *111*, 3091; b) Arai, M.; Nakamura, E. *J. Org. Chem.* **1991**, *56*, 5489; c) Yamamoto, Y.; Yamamoto, S.; Yatagai, H.; Maruyama, K. *J. Am. Chem. Soc.* **1980**, *102*, 2318.

³⁴ Yamamoto, M.; Kato, S.; Nakamura, E. J. Am. Chem. Soc. **2004**, 126, 6287.

Scheme 16. Model pathway of allylic substitution reaction of a Lewis acid (M⁺) complexed diorganocuprate by E. Nakamura.³⁴

1.3 Applications of allylic substitutions to natural product syntheses

Stereoselective allylic substitution reactions serve as a powerful method for total syntheses of natural products. While there are only few reports on the use of acyclic electrophiles in asymmetric allylic substitution reactions, the majority of applications to total synthesis use cyclic electrophiles, particularly five- or six-membered rings.³⁵

To introduce the carboxyalkyl side chain selectively cis to the lactone function of jasmonoids, an anti-S_N2′ substitution reaction with zinc cyanocuprates was used by Helmchen and Ernst. ³⁶ They synthesized the desired product, as starting material for the enantioselective synthesis of 12-oxyphytodienoic acid, a biosynthetic precursor for jasmonoids (Scheme 17). ³⁷

Brilling H
$$\frac{O}{O}$$
 Br(CN)ZnCu(CH₂)₇CO₂ t -Bu $\frac{O}{O}$ H/// $\frac{12$ -Oxophytodienoic acid (12-OPDA)

Scheme 17. Synthetic route to enantiomerically pure jasmonoids by Helmchen.³⁶

³⁷ Reviews: a) Sarkar, T. K.; Ghorai, B. K. *J. Indian. Chem. Soc.* **1999**, 76, 693; b) Helmchen, G.; Goeke, A.;

Lauer, G.; Urmann, M.; Fries, J. *Angew. Chem. Int. Ed. Engl.* **1990**, 29, 1024; c) Sarkar, T. K.; Mukherjee, B.; Gosh, S. K. *Tetrahedron* **1998**, 54, 3243; d) Fehr, C.; Galindo, J. *Angew. Chem. Int. Ed.* **2000**, 39, 569.

³⁵ a) Trost, B. M.; Crawley, M. L. *Chem. Rev.* **2003**, *103*, 2921; b) Mori, M.; Kuroda, S.; Zhang, C.-S.; Sato, Y. *J. Org. Chem.* **1997**, *62*, 5265; c) Nishimata, T.; Mori, M. *J. Org. Chem.* **1998**, *63*, 7586f; d) Nishimata, T.; Yamagudhi, K.; Mori, M. *Tetrahedron Lett.* **1999**, *40*, 5713

³⁶ Ernst, M.; Helmchen, G. Angew. Chem. Int. Ed. **2002**, 41, 4054.

Recently, Y. Kobayashi and co-workers developed a new reagent for obtaining high regio- and stereoselectivities in the allylic displacement of 4-cyclopenten-1,3-diol monoacetate with aryl- and alkenylmagnesium bromides.³⁸ This protocol was successfully utilized as the key step in the synthesis of AH-13205, which is an analogue of PGA₁ (Scheme 18).³⁹

$$\begin{array}{c} \text{BrMg} \\ \text{OAc} \\ \hline \\ \begin{array}{c} 1. & \text{(3 equiv)} \\ \hline \\ \text{CuCN (0.3 equiv), LiCl} \\ \text{(4 equiv), THF, 0 °C, 1 h} \\ \text{2. Ac}_2\text{O (3 equiv), py (5 equiv)} \\ \text{r.t., 1 h} \\ \hline \\ \\ \text{PGA}_1 \\ \hline \\ \end{array} \begin{array}{c} \text{OAc} \\ \hline \\ \text{O} \\ \hline \\ \text{CO}_2\text{H} \\ \hline \\ \text{O} \\ \hline \\ \text{AH-13205} \end{array} \begin{array}{c} \text{OTBS} \\ \text{OH} \\ \hline \\ \text{OTBS} \\ \\ \text{OTBS} \\ \hline \\ \text{OTBS} \\ \\ \text{OTBS}$$

Scheme 18. Synthesis of AH-13205, an analogue of PGA₁.

2. Objectives

Reagents for highly regio- and stereoselective allylic substitution reactions have been developed and their application to natural product synthesis has flourished. Therefore, the first objective of this project was to develop reaction conditions that allow copper-mediated stereoselective allylic substitutions with organozinc reagents and sterically hindered allylic electrophiles. This should lead to the core structure of interesting natural products, such as damascone, α -ionone and their derivatives (Scheme 19).

³⁸ a) Kobayashi, Y. *Curr. Org. Chem.* **2003**, *7*, 133; b) Hattori, H.; Abbas, A. A.; Kobayashi, Y. *Chem. Commun.* **2004**, 884; c) Ito, M.; Matsuumim M.; Murugesh, M. G.; Kobayashi, Y. *J. Org. Chem.* **2001**, *66*, 5881; d) Ainai, T.; Ito, M.; Kobayashi, Y. *Tetrahedron Lett.* **2003**, *44*, 3983; e) Kobayashi, Y.; Nakata, K.; Ainai, T. *Org. Lett.* **2005**, *7*, 183.

³⁹ a) Nials, A. T.; Vardey, C. J.; Denyer, L. H.; Thomas, M.; Sparrow, S. J.; Shephere, G. D.; Coleman, R. A. *Cardiovasc. Drug Rev.* **1993**, *11*, 165; b) Spada, C. S.; Nieves, A. L.; Woodward, D. F. *Ecp. Eye Tes.* **2002**, 75, 155; c) Nials, A. T.; Coleman, R. A.; Hartley, D.; Sheldrick, R. L. G. *Br. J. Pharmacol.* **1991**, *102*, 24P; d) Coleman, R. A.; Kennedy, I.; Sheldrick, R. L. G. *Br. J. Pharmacol.* **1987**, *91*, 323P.

$$\begin{array}{c} & & & \\ & &$$

Scheme 19. Allylic substitution with sterically hindered allylic electrophiles and applications to natural product syntheses.

The previously reported use of 2-iodo-substituted cyclic allylic alcohol derivatives as precursors for stereoselective allylic substitutions would allow the synthesis of chiral iodocycloalkenyl compounds in high enantioselectivities. These types of compounds show great potential in organic synthesis. They contain a vinyl iodide moiety in the α -position to the stereogenic center, which could be, for example, further functionalized by transition metal-catalyzed cross coupling or iodine/metal-exchange reactions. It is also interesting to transform these chiral compounds to chiral ketones. Therefore, the second objective of the project was the application of chiral iodocycloalkenyl compounds to the preparation of chiral compounds such as chiral ketones (Scheme 20).

$$X_{II}$$
 R^{1}
 R^{2}
 R^{2}

Scheme 20. Applications of chiral iodocycloalkenyl compounds to the preparation of chiral compounds.

Finally, another objective was to apply the copper(I)-catalyzed stereoselective allylic substitution reactions using organozinc reagents to the asymmetric synthesis of (+)-estrone. The key step of our proposed synthesis will be using the enantioselective *anti*- S_N2 'substitution to install the chiral quaternary carbon center in the target molecule (Scheme 21).

Scheme 21. Synthesis of (+)-estrone via an asymmetric S_N2 allylic substitution.

Results and Discussion

1. Copper(I)-mediated enantioselective $\it anti-S_N2$ substitution reactions with cyclic allylic alcohol derivatives

1.1 Introduction

Copper(I)-catalyzed or -mediated asymmetric allylic substitutions using organozinc reagents as nucleophiles have been developed in our group. ^{22d-e, 27, 28, 30} Following the successful works mentioned above which allowed an excellent transfer of chirality, it is of interest to perform an allylic substitution reaction with cyclic allylic systems, such as **20**, which may be used for the preparation of natural products (Scheme 22). ⁴⁰

⁴⁰ Soorukram, D.; Knochel, P. *Org. Lett.* **2004**, *6*, 2409.

Scheme 22. Enantioselective allylic substitution of the cyclic allylic alcohol derivative 20 leading to α -ionone.

1.2 Preparation of the chiral cyclic allylic alcohol (24)

Asymmetric reduction of prochiral ketones is a commonly used method for preparing allylic alcohols. ^{25, 41} Recently, the preparation of various chiral 2-iodocycloalk-2-en-1-ols with high optically pure form has been carried out in our group. ^{27, 42} The use of the MeO-CBS catalyst ⁴³ ((*S*)- or (*R*)-**21**; 5 mol%, prepared *in situ* by treatment of (*S*)- or (*R*)-diphenylprolinol (DPP) and B(OMe)₃ at 25 °C for 1 h, Scheme 23) and borane *N*,*N*-diethylaniline complex (1 equiv) allowed the reproducible preparation of various chiral 2-iodocycloalk-2-en-1-ols in high yields and % *ee* (up to 99% *ee*). Notably, the catalytic system is stable at room temperature (25 °C), which allows a convenient and stereoselective reduction of the corresponding prochiral ketones.

Scheme 23. Preparation of the MeO-CBS catalysts, (*S*)- and (*R*)-21.

For the asymmetric reduction with the CBS-method see: a) Corey, E. J.; Helal, C. J. *Angew. Chem. Int. Ed.* **1998**, *37*, 1986; b) Wallbaum, S.; Martens, J. *Tetrahedron: Asymmetry* **1992**, *3*, 1475.

Gavryushin, A.; Calaza, M. I.; Knochel, P. Unpublished results.

⁴³ Cho, B. T. *Tetrahedron* **2006**, *62*, 7621; and references cited therein.

Thus, treatment of the (*S*)-MeO-CBS catalyst ((*S*)-**21**; 5 mol%) and borane *N*,*N*-diethylaniline complex (1 equiv) with 2-iodo-4,4-dimethylcyclohex-2-en-1-one (**23**), readily obtained from the ketone **22** after an iodination reaction⁴⁴ in 93% yield, in THF at 25 °C for 1.5 h afforded the allylic alcohol (1*R*)-2-iodo-4,4-dimethylcyclohex-2-en-1-ol (**24**) in 90% and 98% ee^{45} (HPLC: Chiralcel OD-H, heptane:*i*-PrOH = 98:2, flow rate 0.3 mL/min) (Scheme 24). The stereochemical outcome observed for the allylic alcohol (*R*)-**24** could be explained by the transition state **25** depicted in Scheme 24.

Scheme 24. Preparation of the chiral allylic alcohol (*R*)-24.

Having the chiral allylic alcohol (R)-24 with high enantiomeric excess in hand, our attention was focused on the transformation of the hydroxy group into a leaving group. It was known that the nature of the leaving group is an important factor, influencing the regio- and stereoselectivity of allylic substitution reactions. ^{20, 21} In previous studies, selective *anti*-S_N2′ substitutions proceeded smoothly to give the substitution products in good yields and high enantioselectivities using either a phosphate (-OP(O)(OEt)₂)²⁷ or a pentafluorobenzoate (-OCOC₆F₅)^{27, 28, 30} as leaving groups. Although allylic phosphates gave better yields of the substitution products, in some cases for example the 5-membered analogue, the difficulties associated with the purification of the allylic phosphates and their decreased stability limited their use. Moreover, the higher reactivity of phosphates as leaving groups compared to

_

Bovonsombat, P.; Angara, G. J.; NcNelis, E. Tetrahedron Lett. **1994**, 35, 6787.

⁴⁵ Kamatani, A.; Overman, L. E. *Org. Lett.* **2001**, *3*, 1229.

pentafluorobenzoates led to a lower selectivity in these transformations. In order to investigate the effect of the leaving groups for performing selective *anti*- S_N2 'substitution with sterically hindered systems using mixed zinc-copper reagents, the corresponding allylic phosphate (R)-26, 31 and pentafluorobenzoate (R)-27 were prepared as depicted in Scheme 25.

Scheme 25. Preparation of the allylic phosphate (R)-26 and pentafluorobenzoate (R)-27.

Allylic alcohol (R)-24 was converted into the allylic phosphate (R)-26 by treatment with diethyl chlorophosphate (2.4 equiv) and N-methylimidazole (2.4 equiv) in Et₂O. Surprisingly, unlike for the 5-membered analogue, the resulting phosphate could be purified by chromatography on silica gel to give the allylic phosphate (R)-26 in 85% with 98% ee. Similarly, the allylic pentafluorobenzoate (R)-27 was obtained in 96% with 98% ee after treatment of the allylic alcohol (R)-24 with pentafluorobenzoyl chloride (1.3 equiv), pyridine (1.3 equiv) and DMAP (0.1 equiv) in Et₂O. It should be noted that the allylic phosphate (R)-26 and pentafluorobenzoate (R)-27 are stable and can be stored at 4 $^{\circ}$ C for several months without decomposition.

1.3 Enantioselective *anti*- S_N2' substitution reactions of sterically hindered allylic phosphate (R)-26 and pentafluorobenzoate (R)-27 with diorganozincs (R_2Z_1)

In a preliminary experiment, the allylic phosphate (R)-26 was treated with dipentylzinc (2 equiv) and CuCN·2LiCl (1 equiv) in a 3:1 solvent mixture of THF and NMP⁴⁶ at reaction temperatures from -30 to -10 °C for 14 h. Thereby, the formation of the *anti*-substitution product (R)-28a was obtained in 80% yield and 97% *ee* (Scheme 26).

-

 $^{^{\}rm 46}\,$ We have observed that NMP strongly enhances the reactivity of zinc-copper reagents.

Scheme 26. Comparison between allylic phosphate (*R*)-26 and pentafluorobenzoate (*R*)-27.

Despite the presence of a quaternary center bearing two methyl groups in α -position, the *anti*-S_N2′product was obtained selectively and no product derived from a S_N2 substitution could be detected. To compare the effect of the leaving group, the allylic pentafluorobenzoate (*R*)-27 was also treated with dipentylzinc under the same reaction conditions. In this case, the desired product (*R*)-28a was obtained with the same high enantioselectivity (97% ee), but only in 55% of isolated yield.

Interestingly, the substitution reactions between the allylic phosphate (R)-26 and dialkylzinc reagents under our reaction conditions showed high regio- and enantioselectivities. Thus, the reaction between the allylic phosphate (R)-26 and more sterically hindered secondary dialkylzincs such as i-Pr₂Zn (2 equiv), in the presence of CuCN-2LiCl (1 equiv), also afforded only the anti-S_N2′ product (R)-28b in 95% yield and 98% ee (Scheme 26).

1.4 Enantioselective *anti*- S_N2 'substitution reactions of sterically hindered allylic phosphate (R)-26 with mixed diorganozincs RZnCH₂SiMe₃

Since allylic substitution reactions of sterically hindered allylic phosphate (R)-26 with a range of functionalized organozinc reagents⁴⁷ were planned, 3-buten-1-ylzinc iodide (29a)

⁴⁷ a) Knochel, P.; Millot, N.; Rodriguez, A. L. *Org. React.* **2001**, *58*, 417; b) Yeh, M. C. P.; Knochel, P. *Tetrahedron Lett.* **1988**, *29*, 2395; c) Knochel, P.; Singer, R. D. *Chem. Rev.* **1993**, *93*, 2117; d) Knochel, P.; Jones, P. *Organozinc Reagents. A practical approach*, Oxford University Press, **1999**; e) Rao, S. A.; Knochel, P. *J. Am. Chem. Soc.* **1991**, *113*, 5735.

was prepared by the direct insertion of activated $zinc^{47d}$ to 4-iodobut-1-ene. The resulting zinc reagent **29a** was then reacted with the allylic phosphate (R)-**26** (Scheme 27).

Scheme 27. Attempts to react the allylic phosphate (*R*)-26 with alkylzinc iodide 29a.

Unfortunately, under the standard reaction conditions which were used for dialkylzinc reagents (Scheme 26), the substitution did not take place even at 25 °C. GC-analysis of the crude reaction mixture showed only unchanged starting material (*R*)-26. This result indicated that for an allylic substitution of the sterically hindered allylic phosphate (*R*)-26, highly reactive zinc reagents are required.

Since the reactivity of mixed diorganozincs (R¹ZnR²) is comparable to the one of diorganozincs (R₂Zn), the organozinc RZnCH₂SiMe₃⁴⁹ (**30a**; R: CH₂=CHCH₂CH₂-) was prepared by the addition of a commercially available solution of Me₃SiCH₂Li (1 M in pentane, 1 equiv) to freshly prepared but-3-en-1-ylzinc iodide (**29a**) (Scheme 28). After stirring at -40 °C for 1 h, the resulting mixture was ready to be used.

The reaction between the mixed zinc reagent **30a** (2.4 equiv) and the allylic phosphate (*R*)-**26** in the presence of CuCN·2LiCl (2.4 equiv) in a 3:1 solvent mixture of THF and NMP at reaction temperatures from −30 °C to 25 °C gave the desired *anti*-S_N2′substitution product (*R*)-**28c** in 85% yield and 98% *ee* (Scheme 28, Table 1, entry 1). It is worth noting that this mixed zinc reagent allows a selective transfer of the but-2-enyl substituent. The Me₃SiCH₂ group is too unreactive to be transferred and acts only as a spectator ligand. It is also important to note that for allylic substitutions a low reaction temperature is usually crucial for high enantioselectivity. However, following our protocol (Scheme 28) the reaction could be

⁴⁸ Hoarau, S.; Fauchere, J. L.; Pappalardo, L.; Roumestant, M. L.; Viallefont, P. *Tetrahedron: Asymmetry* **1996**, 7, 2585.

⁴⁹ Berger, S.; Langer, F.; Lutz, C.; Knochel, P.; Mobley, T. A.; Reddy, C. K. *Angew. Chem. Int. Ed.* **1997**, *36*, 1496.

⁵⁰ a) Lutz, C.; Knochel, P. *J. Org. Chem.* **1997**, *62*, 7895; b) Reddy, C. K.; Knochel, P. *Angew. Chem. Int. Ed.* **1996**, *35*, 1700; c) Bertz, S. H.; Eriksson, M.; Miao, G.; Snyder, J. P. *J. Am. Chem. Soc.* **1996**, *118*, 10906; d) Jones, P.; Reddy, C. K.; Knochel, P. *Tetrahedron* **1998**, *54*, 1471.

carried out at reaction temperatures from -30 °C to 25 °C without erosion of enantiomeric excess.

RZnI + Me₃SiCH₂Li
$$\xrightarrow{THF}$$
 RZnCH₂SiMe₃ 29a-h 30a-h $\xrightarrow{OP(O)(OEt)_2}$ RZnCH₂SiMe₃ (30a-h) $\xrightarrow{(2.4 \text{ equiv})}$ CuCN·2LiCl (2.4 equiv) $\xrightarrow{THF:NMP (3:1)}$ Me Me $\xrightarrow{RZnCH_2SiMe_3}$ Me Me (R)-26: 98% ee (R)-28c-j: 65-95%; 95-98% ee

Scheme 28. Preparation and enantioselective *anti*-S_N2′ substitution of mixed diorganozincs RZnCH₂SiMe₃ (**30a-h**).

Under the optimized reaction conditions, the reaction of mixed zinc reagents 30a-h (2.4 equiv) with the allylic phosphate (R)-26 in the presence of CuCN-2LiCl (2.4 equiv) in a 3:1 solvent mixture of THF and NMP at reaction temperatures from -30 °C to 25 °C for 14-48 h produced the desired *anti*-S_N2′substitution products 28c-j. Despite the steric hindrance of the two adjacent methyl groups, a remarkably selective formation of only the S_N2′-products in yields between 65 and 95% and enantioselectivities of 95-98% was observed (Table 1 and Scheme 28).

Excellent transfer of chirality was achieved. Remarkably, a range of functionalized (30b-h)(entries 2-8). zinc reagents can be used The less reactive cyanoethyl(trimetylsilylmethyl)zinc reagent (30b) required a reaction time of 40 h but provided the expected nitrile **28d** in 73% yield with a slight erosion of the optical purity (95% ee, entry 2). Ester-substituted diorganozines such as **30c-e** (entries 3-5) reacted perfectly affording the anti-S_N2'substitution products (28e-g) in 97-98% ee. Whereas aldehyde and ketone functionalities are not tolerated in this procedure, the use of the corresponding acetal and ketal was viable under our mild reaction conditions, leading to the desired anti-S_N2' substitution products (28h and 28i) in 71-90% yield with 98% ee (entries 6 and 7).

Table 1. Allylic substitution products **28c-j** obtained by the reaction of the mixed diorganozines **30a-h** with the allylic phosphate (*R*)-**26** in the presence of CuCN-2LiCl.

Entry	RZnCH ₂ SiMe ₃ (R)	Product of type (<i>R</i>)- 28	Yield [%] ^a	<i>ee</i> [%] ^b
1	(CH ₂) ₂ -	Me Me	85	98
	30a	(<i>R</i>)- 28 c		
2	NC(CH ₂) ₂ -	Me Me CN	73	95
	30 b	(<i>R</i>)- 28d		
3	EtO ₂ C(CH ₂) ₂ -	Me CO ₂ Et	81	97
	30c	(<i>R</i>)- 28e		
4	EtO ₂ C(CH ₂) ₃	Me Me CO ₂ Et	82	98
	30 d	(<i>R</i>)- 28f		
5	AcO(CH ₂) ₃ -	Me Me OAc	65	97
	30e	(<i>R</i>)- 28g		
6	\bigcirc	Me Me	90	98
	30f	(<i>R</i>)- 28h		
7	Me (CH ₂) ₂ -	Me Me O O	71	98
	30 g	Me Me O O (<i>R</i>)- 28i		
8	Ph(CH ₂) ₂ -	Ph	95	98
	30h	Me Me (<i>R</i>)- 28 j		

^a Isolated yield of analytical pure product.

^b The enantiomeric excess was determined by capillary GC-analysis using chiraldex B-PH and chiraldex CB columns. In all cases, the analysis was calibrated with a sample of the racemate.

Unfortunately, attempts to react the mixed dialkylzinc reagents 30i, 51 30j and 30k with the allylic phosphate (R)-26 under the standard reaction conditions did not give any conversion as judged by the NMR and GC-analysis (Scheme 29).

Scheme 29. Attempts to react the mixed dialkylzinc reagents **30i**, **30j** and **30k** with allylic phosphate (*R*)-**26**.

1.5 Applications

Several of the products of type 28 can be used for the preparation of optically active α -ionone derivatives (Figure 1). ⁵⁴ This group of natural products are among the most important fragrance constituents due to their distinctive fine violet and rose scents. They are formed by the oxidative degradation of carotenes and are widely distributed in vegetables and

⁵¹ For the preparation of RZnI see: a) Knochel, P.; Chou, T.-S.; Jubert, C.; Rajagopal, D. *J. Org. Chem.* **1993**, 58, 588; b) Knochel, P.; Chou, T.-S.; Chen, H.-G.; Yeh, M.-C. P.; Rozema, M. J. *J. Org. Chem.* **1989**, 54, 5202.

⁵² For the preparation of RZnI see: a) Knochel, P. J. Am. Chem. Soc. **1990**, 112, 7431; b) Rozema, M. J.; Sidduri, A.-R.; Knochel, P. J. Org. Chem. **1992**, 57, 1956.

Prepared by iodine/lithium-exchange reaction of the corresponding alkenyl iodide, subsequent transmetallation to the corresponding zinc organometallic by treatment with a ZnBr₂ solution, and reaction of the resulting alkenylzinc bromide with LiCH₂SiMe₃.

Serra, S.; Fuganti, C.; Brenna, E. *Helv. Chim. Acta* **2006**, 89, 1110; and references cited therein.

fruits, especially in tea and tobacco.⁵⁵ The α - and β -ionones are widely used as flavour ingredients ⁵⁶ and as starting material in several industrial processes, whereas regioisomerically and enantiomerically pure α - and γ -ionones are suitable building blocks for the synthesis of various natural products.

Figure 1. Ionone derivatives.

Thus, palladium-catalyzed oxidation⁵⁷ of the terminal alkene of cyclohexenyl iodide (R)-**28c** provided the ketone (R)-**31** in 82% yield (98% ee). Cross-coupling reaction between ketone (R)-**31** and MeZnCl in the presence of Pd(dba)₂ (5 mol%) and *bis*-diphenylphosphinoferrocene (dppf)⁵⁸ (5 mol%) led to (R)-dihydro- α -ionone (**32**) in 70% yield and 98% ee (Scheme 30).

Scheme 30. Synthesis of (R)-dihydro- α -ionone (**32**).

⁵⁵ a) Brenna, E.; Fuganti, C.; Serra, S.; Kraft, P. *Eur. J. Org. Chem.* **2002**, 967; b) See also: Fehr, C.; Galindo, J. *Helv. Chim. Acta* **1995**, 78, 539; c) Fehr, C. *Angew. Chem. Int. Ed.* **1996**, *35*, 2567; d) Fehr, C.; Guntern, O. *Helv. Chim. Acta* **1992**, 75, 1023.

Bauer, K.; Garbe, D.; Surburg, H. *Common Fragrance and Flavor Materials*, 4th ed.; Wiley-VCH, Weinheim, Germany, **2001**.

a) Henry, P. M. in *Handbook of Organopalladium Chemistry for Organic Synthesis*, (Ed.; Negishi, E.), Wiley-Interscience, New York, **2002**; *Vol.* 2, 2119; b) Feringa, B. L. *Transition Metals for Organic Synthesis*, (Eds.; Beller, M.; Bolm, C.), Wiley-VCH, Weinheim, **1998**, *Vol* 2, 307; c) Tsuji, J. *Synthesis* **1984**, 369.

⁵⁸ a) Green, L.; Chauder, B.; Snieckus, V. J. *Heterocycl. Chem.* **1999**, *36*, 143; b) Negishi, E.; Valente, L. F.; Kobayashi, M. *J. Am. Chem. Soc.* **1980**, *102*, 3298; c) Kobayashi, M.; Negishi, E. *J. Org. Chem.* **1980**, *45*, 5223; d) Negishi, E. *Acc. Chem. Res.* **1982**, *15*, 340; e) Tamaru, Y.; Ochiai, H.; Nakamura, T.; Yoshida, Z. *Tetrahedron Lett.* **1986**, *27*, 955; f) Klement, I.; Rottländer, M.; Tucker, C. E.; Majid, T. N.; Knochel, P.; Venegas, P.; Cahiez, G. *Tetrahedron* **1996**, *52*, 7201.

(*R*)-α-Ionone (**35**) was best prepared from the iodoester (*R*)-**28e** (Scheme 31). Negishi cross-coupling^{57, 58} with Me₂Zn (Pd(dba)₂ (5 mol%), dppf (5 mol%), 25 °C, 26 h) provided the desired methylated product (*R*)-**33** in 81% yield. Reduction of this intermediate with LiAlH₄ followed by Swern oxidation gave aldehyde (*R*)-**34** with an overall yield of 91% and 98% *ee*. Phenylselenation with PhSeCl and *t*-BuOK followed by oxidation and elimination (30% aq. H₂O₂, CH₂Cl₂, 25 °C) furnished the expected unsaturated aldehyde intermediate. The synthesis of (*R*)-**35** was completed by the addition of MeMgCl in THF at 0 °C followed by oxidation with PDC in DMF (25 °C, 16 h), affording (*R*)-α-ionone (**35**) in 61% yield and 97% *ee*.⁵⁹ Attempts of using the iodoacetal (*R*)-**28i** as starting material for the synthesis of (*R*)-**35** were complicated by acid-catalyzed cyclization side-reactions.

Scheme 31. Synthesis of (R)- α -ionone (**35**).

2. Copper(I)-mediated stereoselective $\it anti-S_N2'$ substitution reactions and their applications

2.1 Application to cross-coupling reactions

The allylic substitution products are interesting, because they contain a double bond, which is a versatile functional group in organic synthesis. Particularly, the products which

⁵⁹ a) Mori, K.; Puapoomchareon, P. *Liebigs Ann. Chem.* **1991**, 1053; b) Mori, K.; Khlebnikov, V. *Liebigs Ann. Chem.* **1993**, 77; c) Mori, K. *Synlett* **1995**, 1097.

were obtained from the use of 2-iodo-substituted cyclic allylic precursors are valuable, since they contain an alkenyl iodide moiety adjacent to the chiral center, which can be used for various further transformations. It can be replaced by various groups using cross-coupling reactions (Scheme 32).

Scheme 32. Cross-coupling reactions of compound (*R*)-**36**.

Thus, treatment of the cyclohexenyl iodide (R)-36 (95% ee), obtained from a stereoselective S_N2 allylic substitution reaction of functionalized lithium arylcuprate ⁶⁰ prepared by I/Cu exchange, ⁶¹ with hex-1-yne in the presence of a catalytic amounts of $PdCl_2(PPh_3)_2$ (5 mol%), CuI (5 mol%)^{57, 58, 62} provided the expected enyne (R)-37 in 70% yield (Scheme 32). Similarly, the reaction of (R)-36 with 4-phenoxycarbonylphenylzinc bromide ⁶³ in the presence of $Pd(dba)_2$ (5 mol%) and dppf (5 mol%) furnished the desired Negishi cross-coupling ^{57, 58, 64} product (R)-38 in 75% yield. Finally, a cross-coupling reaction with Palot = 1 with Palot = 1 product (Palot = 1) Palot = 1 product (Palot = 1). These cross-coupling

⁶⁰ a) Calaza, I. M.; Yang, X.; Soorukram, D.; Knochel, P. *Org. Lett.* **2004**, *6*, 529; b) Yang, X. *Dissertation*, Ludwig-Maximilians-Universität München, **2005**.

a) Piazza, C.; Knochel, P. Angew. Chem. Int. Ed. 2002, 41, 3263; b) Piazza, C. Dissertation, Ludwig-Maximilians-Universität München, 2002.

⁶² a) Qing, F.-L.; Gao, W.-Z. *Tetrahedron Lett.* **2000**, *41*, 7727; b) Marshall, J. A.; Pinney, K. G. *J. Org. Chem.* **1993**, *58*, 7180.

⁶³ Staubitz, A.; Dohle, W.; Knochel, P. Synthesis 2003, 233.

⁶⁴ a) Negishi, E.; Matsushita, M.; Kobayashi, M.; Rand, C. L. *Tetrahedron Lett.* **1983**, 24, 3822; b) Negishi, E.; Owczarczyk, Z. *Tetrahedron Lett.* **1991**, 32, 6683.

reactions indicated that the carbon-iodine bond can be readily converted into Csp²-Csp³, Csp²-Csp² and Csp²-Csp bonds.

2.2 Application to the synthesis of chiral ketones bearing an α-stereogenic center

2.2.1 Introduction

The enantioselective preparation of α -alkylated cyclic and acyclic ketones is an important reaction, 65 since chiral α -alkylated carbonyl moieties are present in numerous natural products. 66 Asymmetric alkylation reactions, for example, the alkylation of chiral nucleophiles, the alkylation with chiral electrophiles or the alkylation using chiral additives, are commonly used methods in the synthesis of this class of compounds.

For the alkylation reactions of ketone enolates, the regio- and stereoselectivity of enolate formation are essential for the overall selectivity of the alkylation reaction. The regioselectivity of ketone deprotonation was extensively investigated. The alkylation of metalated azaenolates, for example employing metalated imines, hydrazones, 4,5-dihydrooxazoles, 4,5-dihydroisoxazoles, 5,6-dihydro-4H-1,2-oxazines and 2,5-dialkoxy-3,6-dihydropyrazines, is a commonly used method for the asymmetric synthesis of enantiomerically enriched carbonyl compounds. A generalized reaction sequence for this methodology is outlined in Scheme 33. However, this method has limitations with respect to the preparation of α -arylsubstituted ketones.

a) Fey, P.; Hartwig, W. in *Stereoselective Synthesis*, (Eds.; Helmchen, G.; Hoffmann, R. W.; Mulzer, J.; Schaumann, E.), Thieme Verlag, Stuttgart, **1996**, *Vol* 2, 969 and 994; b) Corey, E. J.; Enders, D. *Tetrahedron Lett.* **1976**, *17*, 11; c) Corey, E. J.; Enders, D. *Chem. Ber.* **1978**, *111*, 1337; 1362; d) Doyle, A. G.; Jacobsen, E. N. *J. Am. Chem. Soc.* **2005**, *127*, 62; e) Luchaco-Cullis, C. A.; Hoveyda, A. H. *J. Am. Chem. Soc.* **2002**, *124*, 8192; f) Liao, S.; Collum, D. B. *J. Am. Chem. Soc.* **2003**, *125*, 15114; g) Job, A.; Janeck, C. F.; Bettray, W.; Peters, R.; Enders, D. *Tetrahedron* **2002**, *58*, 2253; h) Myers, A. G.; Yang, B. H.; Chen, H.; McKinstry, L.; Kopecky, D. J.; Gleason, J. L. *J. Am. Chem. Soc.* **1997**, *119*, 6496; i) Nakamura, M.; Hatakeyama, T.; Hara, K.; Nakamura, E. *J. Am. Chem. Soc.* **2003**, *125*, 6362; j) Hirata, T.; Shimoda, K.; Kawano, T. *Tetrahedron: Asymmetry* **2000**, *11*, 1063; k) Ohta, T.; Miyake, T.; Seido, N.; Kumobayashi, H.; Takata, S. *J. Org. Chem.* **1995**, *60*, 357; l) Hamada, T.; Chieffi, A.; Åhman, J.; Buchwald, S. L. *J. Am. Chem. Soc.* **2002**, *124*, 1261; m) Fox, J. M.; Huang, X.; Chieffi, A.; Buchwald, S. L. *J. Am. Chem. Soc.* **2000**, *122*, 1360.

<sup>a) Enders, D.; Eichenauer, H. Angew. Chem. 1979, 91, 425; b) Enders, D.; Kipphardt, H.; Fey, P. Org. Synth.
1987, 65, 183; c) Zhou, Y.; Kim, Y.; Mohammed, K. A.; Jones, D. K.; Muhammad, I.; Dunbar, D. H.; Nagle, D. G. J. Nat. Prod. 2005, 68, 947; d) Awale, S.; Shrestha, S. P.; Tezuka, Y.; Ueda, J.; Matsushige, K.; Kadota, S. J. Nat. Prod. 2005, 68, 858.</sup>

a) Evans, D. A. in *Asymmetric Synthesis*, (Ed.; Morrison, J. D.), Academic, New York, *Vol. 3*, 1; and references cited therein; b) d' Angelo, J. *Tetrahedron* **1976**, *32*, 2979; c) Caine, D. in *Carbon-Carbon Bond Formation*, (Ed.; Augustine, R. L.), Marcel Dekker, New York, **1979**, *Vol. 1*, 85; d) Pollack, R. M. *Tetrahedron* **1989**, *45*, 4913; and references cited therein.

⁶⁸ a) House, H. O. *Modern Synthetic reactions*, 2nd ed.; Benjamin/Cummings, Menlo Park, California **1972**, Chapter 9, 492; b) Carey, F. A.; Sundberg, R. J. *Advanced Organic Chemistry, Part B: Reactions and Synthesis*, 2nd ed.; Plenum, New York, **1983**, Chapter 1, 1.

$$\begin{array}{c|c}
O & & & & \\
& & & \\
\hline
& & & \\
& & \\
& & \\
& & \\
& & \\
& & \\
& & \\
& & \\
& & \\
& & \\
& & \\
& & \\
& & \\
& & \\
& & \\
& & \\
& & \\
& & \\
& & \\
& & \\
& & \\
& & \\
& & \\
& & \\
& & \\
& & \\
& & \\
& & \\
& & \\
& & \\
& & \\
& & \\
& & \\
& & \\
& & \\
& & \\
& & \\
& & \\
& & \\
& & \\
& & \\
& & \\
& & \\
& & \\
& & \\
& & \\
& & \\
& & \\
& & \\
& & \\
& & \\
& & \\
& & \\
& & \\
& & \\
& & \\
& & \\
& & \\
& & \\
& & \\
& & \\
& & \\
& & \\
& & \\
& & \\
& & \\
& & \\
& & \\
& & \\
& & \\
& & \\
& & \\
& & \\
& & \\
& & \\
& & \\
& & \\
& & \\
& & \\
& & \\
& & \\
& & \\
& & \\
& & \\
& & \\
& & \\
& & \\
& & \\
& & \\
& & \\
& & \\
& & \\
& & \\
& & \\
& & \\
& & \\
& & \\
& & \\
& & \\
& & \\
& & \\
& & \\
& & \\
& & \\
& & \\
& & \\
& & \\
& & \\
& & \\
& & \\
& & \\
& & \\
& & \\
& & \\
& & \\
& & \\
& & \\
& & \\
& & \\
& & \\
& & \\
& & \\
& & \\
& & \\
& & \\
& & \\
& & \\
& & \\
& & \\
& & \\
& & \\
& & \\
& & \\
& & \\
& & \\
& & \\
& & \\
& & \\
& & \\
& & \\
& & \\
& & \\
& & \\
& & \\
& & \\
& & \\
& & \\
& & \\
& & \\
& & \\
& & \\
& & \\
& & \\
& & \\
& & \\
& & \\
& & \\
& & \\
& & \\
& & \\
& & \\
& & \\
& & \\
& & \\
& & \\
& & \\
& & \\
& & \\
& & \\
& & \\
& & \\
& & \\
& & \\
& & \\
& & \\
& & \\
& & \\
& & \\
& & \\
& & \\
& & \\
& & \\
& & \\
& & \\
& & \\
& & \\
& & \\
& & \\
& & \\
& & \\
& & \\
& & \\
& & \\
& & \\
& & \\
& & \\
& & \\
& & \\
& & \\
& & \\
& & \\
& & \\
& & \\
& & \\
& & \\
& & \\
& & \\
& & \\
& & \\
& & \\
& & \\
& & \\
& & \\
& & \\
& & \\
& & \\
& & \\
& & \\
& & \\
& & \\
& & \\
& & \\
& & \\
& & \\
& & \\
& & \\
& & \\
& & \\
& & \\
& & \\
& & \\
& & \\
& & \\
& & \\
& & \\
& & \\
& & \\
& & \\
& & \\
& & \\
& & \\
& & \\
& & \\
& & \\
& & \\
& & \\
& & \\
& & \\
& & \\
& & \\
& & \\
& & \\
& & \\
& & \\
& & \\
& & \\
& & \\
& & \\
& & \\
& & \\
& & \\
& & \\
& & \\
& & \\
& & \\
& & \\
& & \\
& & \\
& & \\
& & \\
& & \\
& & \\
& & \\
& & \\
& & \\
& & \\
& & \\
& & \\
& & \\
& & \\
& & \\
& & \\
& & \\
& & \\
& & \\
& & \\
& & \\
& & \\
& & \\
& & \\
& & \\
& & \\
& & \\
& & \\
& & \\
& & \\
& & \\
& & \\
& & \\
& & \\
& & \\
& & \\
& & \\
& & \\
& & \\
& & \\
& & \\
& & \\
& & \\
& & \\
& & \\
& & \\
& & \\
& & \\
& & \\
& & \\
& & \\
& & \\
& & \\
& & \\
& & \\
& & \\
& & \\
& & \\
& & \\
& & \\
& & \\
& & \\
& & \\
& & \\
& & \\
& & \\
& & \\
& & \\
& & \\
&$$

Scheme 33. Classical sequence for the preparation of enantiomerically enriched 2-substituted cycloalkanones.

Recently, palladium-catalyzed cross couplings of ketone enolates were developed and provided a general way to prepare α -arylated ketones.⁶⁹ Especial noteworthy are couplings with silyl enol ethers,⁷⁰ which are less basic and nucleophilic than alkali metal enolates, reported by Verkade and Hartwig.⁷¹ With this method, couplings of silyl enol ethers, both derived from cyclic and acyclic ketones, with a wide range of aryl bromides and chlorides to form α -arylated ketones were realized (Scheme 34).

Scheme 34. Palladium-catalyzed cross-coupling of silyl enol ethers with aryl bromides and chlorides, providing α -arylated ketones.

Based on a copper(I)-mediated allylic substitution of the substrates **40** providing the enantiomerically enriched cycloalkenyl iodides **41**, our attention was turned to the application of these compounds for the preparation of chiral ketones **43** through the intermediate **42**. The approach is outlined in Scheme 35.

 $^{^{69}}$ a) For a review on palladium-catalyzed α-arylation of carbonyl compounds and nitriles, see: Culkin, D. A.; Hartwig, J. F. *Acc. Chem. Res.* **2003**, *36*, 234; see also: b) Chae, J.; Yun, J.; Buchwald, S. L. *Org. Lett.* **2004**, *6*, 4809.

For palladium-catalyzed coupling reactions of silyl enol ethers, see: a) Kuwajima, I.; Urabe, H. *J. Am. Chem. Soc.* **1982**, *104*, 6831; b) Kuwajima, I.; Nakamura, E. *Acc. Chem. Res.* **1985**, *18*, 181. For palladium-catalyzed coupling reactions of silyl ketene acetals, see: c) Galarini, R.; Musco, A.; Pontellini, R. *J. Mol. Catal.* **1992**, *72*, L11; d) Agnelli, F.; Sulikowski, G. A. *Tetrahedron Lett.* **1998**, *39*, 8807; e) Hama, T.; Liu, X.; Culkin, D. A.; Hartwig, J. F. *J. Am. Chem. Soc.* **2003**, *123*, 11176.

⁷¹ Su, W.; Raders, S.; Verkade, J. G.; Liao, X.; Hartwig, J. F. *Angew. Chem. Int. Ed.* **2006**, *45*, 5852.

$$X \longrightarrow R^{1} \xrightarrow{R^{2}_{2}Zn \text{ or } R^{2}Znl} \xrightarrow{R^{2}_{1}} \xrightarrow{R^{2}_{2}Zn \text{ or } R^{2}Znl} \xrightarrow{R^{2}_{1}} \xrightarrow{R^{2}$$

Scheme 35. Synthesis of chiral ketones bearing an α -stereogenic center through a copper(I)-mediated allylic substitution.

Chiral ketones 43 bearing an α -stereogenic center should be obtained with high enantioselectivity by oxidation of the intermediate chiral cycloalkenylmetallic species 42. These organometallic species could be generated from the corresponding cycloalkenyl iodides 41 by an iodine/metal-exchange. The enantiomerically enriched cycloalkenyl iodides 41 were prepared by a copper(I)-mediated *anti*-S_N2′-allylic substitution with zinc organometallics, starting from the corresponding allylic alcohol derivatives 40.⁷²

2.2.2 Synthesis of enantiomerically enriched cycloalkenyl iodides

Chiral 2-iodo-substituted cyclic allylic precursors were prepared in high enantiomeric excess as shown in Scheme 36.^{27, 40} (*S*)-2-Iodocyclopent-2-en-1-yldiethylphosphate (**44**) was obtained in 91% and 95% *ee* (HPLC: Chiralcel OJ, heptane:*i*-PrOH = 99:1, flow rate 0.6 mL/min) by treatment of the corresponding allylic alcohol with diethylchlorophosphate. Both enantiomers of pentafluorobenzoates (*R*)- and (*S*)-**45** were obtained in 94-98% yield with 98% *ee* by the reaction of the corresponding allylic alcohols with pentafluorobenzoyl chloride. Similarly, pentafluorobenzoate (*S*)-**46** was obtained in 87% yield and 98% *ee*. Allylic acetate (*R*)-**47** was also prepared in 95% yield and 98% *ee*. Chiral cycloalkenyl iodides **48a-h** were prepared by stereoselective *anti*-S_N2′ substitution reactions of the cyclic electrophiles (*S*)-**44**,²⁷ (*R*)- and (*S*)-**45** or (*S*)-**46** with various diorganozincs and organozinc halides in the presence of CuCN·2LiCl as shown in Scheme 37. The results are summarized in Table 2.

⁷² Soorukram, D.; Knochel, P. Angew. Chem. Int. Ed. **2006**, 45, 3686.

Scheme 36. Preparation of chiral starting materials **44-47**.

Primary as well as secondary diorganozinc reagents underwent the substitution reactions with the substrates derived from 5-, 6- and 7-membered rings in the presence of CuCN·2LiCl in a 3:1 solvent mixture of THF:NMP at reaction temperatures from -30 °C to -10 °C. Thereby, *anti*-S_N2′ substitution products **48a-c** (entries 1-3) were synthesized in good yields and high enantioselectivities. The complete transfer of chirality from the cyclic allylic precursors to the products of type **48** proved also that neither a *syn*-S_N2′ substitution nor a S_N2 substitution occurred, since these reactions would lower the optical purity of substitution products **48**. Remarkably, a range of organozinc halides underwent *anti*-S_N2′ substitutions with comparable selectivities and yields of isolated products (Scheme 37, and entries 4-8, Table 2).

Scheme 37. An *anti-* S_N2 ′ substitutions of chiral cyclic phosphate and pentafluorobenzoates using organozinc reagents.

Table 2. Enantiomerically enriched cycloalkenyl iodides 48a-h

Entry	Allylic substrate	Zinc reagent	Product of type 48	Yield [%] ^a	<i>ee</i> [%] ^b
1	X11,	Pent ₂ Zn	Pent	96	94
2	(S)-44: $X = OP(O)(OEt)_2$ X (R) -45: $X = OCOC_6F_5$	<i>i</i> -Pr ₂ Zn	(S)-48a	97	94 ^c
3	(R)- 45	Pent ₂ Zn	Pent	90	99
4	(<i>R</i>)- 45	<i>c</i> -HexZnI	(R)- 48c	90	98 ^c
5	(<i>R</i>)- 45	Ph(CH ₂) ₂ ZnI	(S)- 48d	85	99
6	(<i>R</i>)- 45	PhCH ₂ ZnI	(S)- 48e	50	91
7	X,,,	CH ₂ =CH(CH ₂) ₂ ZnI	(S)- 48f	85	98
8	(S)-45: $X = OCOC_6F_5$ X_{11} X_{12} X_{13} X_{14} X_{14} X_{15}	c-HexZnI	(R)-48g c-Hex (R)-48h	87	96

^a Isolated yield of analytical pure product.

^b The enantiomeric excess was determined by capillary GC-analysis using chirasil-Dex CB column. In all cases, the analysis was calibrated with a sample of the racemate.

^c The enantiomeric excess was determined for the corresponding ketone **52**.

Chiral aryl substituted cycloalkenyl iodides (R)-48 \mathbf{i} and (R)-48 \mathbf{j} were prepared using a stereoselective S_N2 allylic substitution reactions of chiral 2-iodo-1-cyclohex-2-enyl acetate (R)-47 with lithium arylcuprates, 60 prepared from an I/Cu-exchange (Scheme 38). Treatment of lithium arylcuprates with acetate (R)-47 in a 3:1 solvent mixture of THF:ether at -30 °C provided chiral aryl substituted cycloalkenyl iodides (R)-48 \mathbf{i} and (R)-48 \mathbf{j} , respectively in 60% (93% ee) and 90% (98% ee). It is noteworthy that a low reaction temperature was required to obtain high enantioselectivities (Scheme 38).

Scheme 38. Stereoselective S_N 2 allylic substitution of arylcuprates with acetate (R)-47.

Chiral cycloalkenyl iodide (*S*)-**48k** was synthesized regio- and stereoselectively as shown in Scheme 39. Thus, the reaction between phenylcopper with the allylic phosphate (*R*)-**26** in the presence of TMSCl (0.5 equiv) and LiBr (1.5 equiv) in CH_2Cl_2 at reaction temperatures from -78 °C to 0 °C ⁷³ afforded (*S*)-**48k** in moderate yield (50%) and 96% *ee* (Scheme 39).

Scheme 39. Stereoselective *anti*- S_N2' allylic substitution with PhCu·LiI and allylic phosphate (R)-**26**.

The *anti*- S_N2 ' mechanism was established by using these reaction conditions for the preparation of the known compound (*R*)-**48i**. Treatment of the allylic phosphate (*S*)-**49** (96%)

⁷³ Asao, N.; Lee, S.; Yamamoto, Y.; *Tetrahedron Lett.* **2003**, *44*, 4265.

ee) with PhCu·LiI afforded the substituted product in 63% yield (Scheme 40). Comparison of the optical rotation led to the conclusion that the substituted product obtained from this reaction has the same configuration as (*R*)-**48i**.

Scheme 40. Experiment to probe the *anti-S*_N2′substitution mechanism.

2.2.3 Oxidation reaction using dioxybis(trimethylsilane) [(Me₃SiO)₂]

Having chiral cycloalkenyl iodides of type **48** in hand, our attention was focused on an exchange reaction of the alkenyl iodide moiety. The cycloalkenyl iodide (*S*)-**48b** was used as a model compound to optimize the reaction conditions. Treatment of the cycloalkenyl iodide (*S*)-**48b** (94% *ee*) with *t*-BuLi (2 equiv) at –78 °C in THF⁷⁴ for 30 min provided the corresponding alkenyllithium intermediate (*S*)-**50b** quantitatively (determined by GC-analysis of hydrolyzed reaction aliquots). This intermediate smoothly reacted with dioxybis(trimethylsilane) [(Me₃SiO)₂]⁷⁵ (1.5 equiv) at –78 °C (30 min) to afford the desired silyl enol ether (*S*)-**51b** (Scheme 41). Purification of the silyl enol ethers can be troublesome, and therefore a one-pot protocol was carried out. Initially, the deprotection of the resulting silyl enol ether (*S*)-**51b** to give the corresponding ketone (*S*)-**52b** was performed using a TBAF solution (1 M in THF, 0 °C, 30 min, Method A). However, the desired product (*S*)-**52b** was obtained in high yield (86%), but only with 65% ee (capillary GC-chirasildex CB column) (Scheme 41). This racemization occurs under the basic reaction conditions of the silyl enol ether cleavage. To our delight, using a HF-pyridine complex in a solvent mixture of

⁷⁴ a) Negishi, E.; Swanson, D. R.; Rousset, C. J. *J. Org. Chem.* **1990**, *55*, 5406; b) Bailey, W. F.; Nurmi, T. T.; Patricia, J. J.; Wang, W. *J. Am. Chem. Soc.* **1987**, *109*, 2442; c) Bailey, W. F.; Patricia, J. J.; Nurmi, T. T.; Wang, W. *Tetrahedron Lett.* **1986**, *27*, 1861; d) Bailey, W. F.; Patricia, J. J.; Nurmi, T. T. *Tetrahedron Lett.* **1986**, *27*, 1865; e) Bailey, W. F.; Rossi, K. *J. Am. Chem. Soc.* **1989**, *111*, 765; f) Bailey, W. F.; Ovaska, T. V.; Leipert, T. K. *Tetrahedron Lett.* **1989**, *30*, 3901; g) Bailey, W. F.; Ovaska, T. V. *Tetrahedron Lett.* **1990**, *31*, 627; h) Wu, G.; Cederbaum, F. E.; Negishi, E. *Tetrahedron Lett.* **1990**, *31*, 493.

a) Ricci, A.; Seconi, G.; Curci, R. in *Advances in Silicon Chemistry*, (Ed.; Larson, G. L.), JAI, Greenwich, CT, **1996**, *Vol.* 3, 63; b) Bis(trimethylsilyl)peroxide [(Me₃SiO)₂] was purchased from ABCR Product List.

pyridine:THF⁷⁶ (25 °C, 30 min, Method B) led to an improved yield and high enantiomeric excess. Thereby, the ketone (*S*)-**52b** was obtained in 93% yield and 94% *ee* after purification (Scheme 41, Table 3, entry 2).

Scheme 41. Preparation of chiral ketone by oxidation of alkenyllithium 50b with (Me₃SiO)₂.

Using these optimized reaction conditions, various chiral cycloalkanones were prepared as summarized in Scheme 42 and Table 3. The cyclopentenyl iodide (*S*)-**48a** (94% *ee*) was converted into the chiral cyclopentanone (*S*)-**52a** in 70% yield and 93% *ee* (entry 1, Table 3). Various primary and secondary 2-alkylsubstituted cyclohexanones were obtained in 94-98% *ee* (entries 2-4). The preparation of 2-arylcyclohexanones is more difficult, since the α-protons to the aromatic ring and to the carbonyl group are much more acidic and easily undergo racemization. Thus, the preparation of (*R*)-2-phenylcyclohexanone (**52e**) furnished the crude product with 90% *ee*. However, during the purification by column chromatography, a slight erosion of the enantiomeric excess was observed and the ketone (*R*)-**52e** was obtained in pure form (70% yield) with 86% *ee* (entry 5). A cyclohexanone (*R*)-**52f** bearing a *para*-methoxyphenyl substituent proved to be especially sensitive toward racemization and attempts to purify it by chromatography either on silica gel or alumina led to a considerable racemization (5-24% *ee* were obtained after purification). However, recrystallization of this ketone from diethyl ether provided the pure product (*R*)-**52f** in 81% yield and 86% *ee* (entry 6). (*S*)-5,5-Dimethyl-6-phenyl-1-iodocyclohexene (**48k**) was converted into the ketone (*R*)-

⁷⁶ Evans, D. A.; Kaldor, S. W.; Jones, T. K.; Clardy, J.; Stout, T. J. J. Am. Chem. Soc. **1990**, 112, 7001.

52i in 69% yield and 92% *ee* (entry 8). Also a chiral heptanones were prepared by this procedure. Thus, the cycloheptenyl iodide (*R*)-**48h** was converted into (*R*)-2-cyclohexylcycloheptanone (**52h**) in 76% yield and 96% *ee* (entry 9).

Scheme 42. Preparation of chiral ketones of type 52.

It is known that organomagnesium reagents have a less polarized carbon-metal bond than the corresponding lithium compounds. On the contrary, they show a broader range of remarkable functional group tolerance. 9, 77, 78 In order to expand the scope of our protocol, the exchange reaction using highly reactive Grignard reagent *i*-PrMgCl·LiCl⁷⁹ was studied. The iodine/magnesium-exchange reaction proceeded smoothly. Thus, treatment of the cyclohexenyl iodide (*S*)-**48b** with *i*-PrMgCl·LiCl (2 equiv) at 25 °C for 24 h provided the resulting cycloalkenylmagnesium derivative (*S*)-**53** in 95% yield (determined by GC-analysis of hydrolyzed reaction aliquots). Unfortunately, attempts to react the magnesium intermediate (*S*)-**53** with (Me₃SiO)₂ (1.5 equiv) at low reaction temperature (–40 °C) did not give rise to the desired silyl enol ether. GC-analysis of the hydrolyzed reaction mixture showed only the hydrolyzed Grignard reagent. Complex mixtures were obtained when the reaction mixture was allowed to warm up to 25 °C (Scheme 43).

$$\frac{i \cdot \text{Pr} \text{MgCl}}{25 \text{ °C, 24 h}} \qquad \boxed{\frac{i \cdot \text{Pr} \text{MgCl} \cdot \text{LiCl (2 equiv)}}{25 \text{ °C, 24 h}}} \qquad \boxed{\frac{\text{(Me}_3 \text{SiO)}_2 \text{ (1.5 equiv)}}{-40 \text{ °C to 25 °C}}} \quad \text{complex mixtures}$$
(S)-48b: 94% ee

Scheme 43. Attempts to react the cycloalkenylmagnesium intermediate (S)-53 with (Me₃SiO)₂.

⁷⁷ Ren, H.; Krasovskiy, A.; Knochel, P. *Org. Lett.* **2004**, *6*, 4215.

⁷⁸ Knochel, P.; Dohle, W.; Gommermann, N.; Kneisel, F. F.; Kopp, F.; Korn, T.; Sapountzis, I. Vu, V. A. *Angew. Chem. Int. Ed.* **2003**, *42*, 4302.

⁷⁹ Krasovskiy, A.; Knochel, P. Angew. Chem. Int. Ed. **2004**, 43, 3333.

Table 3. Preparation of chiral ketones of type **52** by oxidation using (Me₃SiO)₂.

Entry	Cycloalkenyl iodide	<i>ee</i> [%] ^a	Product of type 52	Yield [%] ^b	<i>ee</i> [%] ^a
1	Pent	94	OPent	70	93 ^c
	(S)- 48a		(S)- 52a		
	,,,,,R		O , \\R		
2	(S)- 48b : $R = i$ -Pr	94	(S)- 52b : $R = i-Pr$	93	94
3	(S)- 48c : $R = Pent$	99	(<i>R</i>)- 52c : R = Pent	91	97
4	(S)- 48d : $R = c$ -Hex	98	(S)- 52d : $R = c$ -Hex	88	98
	Ar		OAr		
5	(<i>R</i>)- 48i : Ar = Ph	93	(<i>R</i>)- 52e : Ar = Ph	70	86
6	(R)-48j: Ar = p -MeO-Ph Me Me	98	(R)- 52f : Ar = p -MeO-Ph O Me Me Me	81	86
7	(R)- 28a : R = Pent	99	(<i>R</i>)- 52g : R = Pent	84	93
8	(S)- 48k : R = Ph	96	(<i>S</i>)- 52h : R = Ph	69	92
9	c-Hex	96	O c-Hex	76	96
	(<i>R</i>)- 48h		(<i>R</i>)- 52i		

^a The enantiomeric excess was determined by HPLC- (OD-H column) or capillary GC-analysis (chirasildex CB column). In all cases, the analysis was calibrated with a sample of the racemate.

^b Isolated yield of analytical pure product.

^c The enantiomeric excess was determined for the corresponding lactone after Baeyer-Villiger oxidation.

2.2.4 Oxidation reaction using B(OMe)₃/NaBO₃·4H₂O

Although the oxidation of the alkenyllithium derivatives **50** with (Me₃SiO)₂ proceeded in good yields and excellent enantioselectivities, we were concerned about a potential upscaling and safety issues associated with this oxidation procedure. Therefore, the alternative protocols for an oxidation of the alkenyllithium intermediates **50** were also investigated. Transmetallation of lithium derivative (*S*)-**50b** to a cycloalkenyl(dimethoxy)borane (*S*)-**54b** then further oxidation of this intermediate was examined. Thus, lithium intermediate (*S*)-**50b** was treated with B(OMe)₃ ⁸⁰ (2.5 equiv, –78 °C to 25 °C, 24 h) to give the resulting cycloalkenyl(dimethoxy)borane (*S*)-**54b** which was further oxidized with NaBO₃·4H₂O⁸¹ (25 °C, 24 h) (Scheme 44). Thereby, cyclohexanone (*S*)-**52b** was obtained in comparable yield (90%) and with slightly higher enantiomeric excess (97% *ee*; Table 4, entry 2) compared to the one obtained from the oxidation of the alkenyllithium (*S*)-**50b** with (Me₃SiO)₂ (93%, 94% *ee*; Table 3, entry 2).

Scheme 44. Oxidation of intermediate 50b using B(OMe)₃ and NaBO₃·4H₂O.

Under these optimized reaction conditions, several cyclohexenyl iodides of type **48** were converted into the chiral ketones **52** in good yields and high enantioselectivities (Scheme 45 and Table 4). A comparison of the two methods (**52a**, **52b**, **52g** and **52i**) shows that similar enantioselectivities were obtained for cyclohexanones and cycloheptanones, while for cyclopentanone (*S*)-**52a**, an enantioselectivity of only 81% *ee* was obtained using boron-based reagents (entry 1, Table 4). Various chiral cyclohexanones bearing either a primary or a secondary alkyl substituent in an α -position can be prepared in 45-65% yield with 55-98% *ee*.

⁸⁰ See for example: a) Speicher, A.; Backes, T.; Grosse, S. *Tetrahedron Lett.* **2005**, *61*, 11692; b) Ley, S. V.; Dixon, D. J.; Guy, R. T.; Rodriguez, F.; Sheppard, T. D. *Org. Biomol. Chem.* **2005**, *3*, 4095.

a) Austad, B. C.; Hart, A. C.; Burke, S. D. *Tetrahedron* **2002**, *58*, 2011; b) Nan-Sheng, L.; Piccirille, J. A. *J. Org. Chem.* **2004**, *69*, 4751; c) Voight, E. A.; Seradj, H.; Roethle, P. A.; Burke, S. D. *Org. Lett.* **2004**, *6*, 4045.

Scheme 45. Preparation of ketones of type **50** using B(OMe)₃ and NaBO₃·4H₂O.

The asymmetric formation of quarternary centers is an important problem in organic synthesis. 82 As mentioned above, our group had developed a protocol for the preparation of these compounds via asymmetric allylic substitutions of open-chain substrates in good yields and high enantioselectivities. $^{28, 30}$ The use of a pentafluorobenzoate as leaving group along with dialkylzinc reagents in the presence of CuCN·2LiCl proved essential for the success of the substitution. The reaction of these copper-zinc reagents with 2-iodo-substituted cyclic allylic pentafluorobenzoates followed by oxidation afforded the ketones bearing a chiral quaternary center in the α -position to the carbonyl moiety.

Asymmetric reduction of the ketone **55** with the MeO-CBS catalyst (*R*)-**21** provided the allylic alcohol (*S*)-**56** in 67% yield and 96% *ee*. Treatment of the allylic alcohol (*S*)-**56** with pentafluorobenzoyl chloride gave the desired cyclic allylic pentafluorobenzoate (*S*)-**57** in 85% yield with 97% *ee* (HPLC; Chiralcel OD-H, heptane:*i*-PrOH = 95:5, flow rate 0.5 mL/min) (Scheme 46).

Scheme 46. Synthesis of allylic pentafluorobenzoate (*S*)-**57**.

⁸² Corey, E. J.; Guzman-Perez, A. Angew. Chem. Int. Ed. 1998, 37, 389.

Table 4. Preparation of chiral ketones of type **52**.

Entry	Cycloalkenyl iodide	<i>ee</i> [%] ^a	Product of type 52	Yield [%] ^b	<i>ee</i> [%] ^a
1	Pent	94	Pent	90	81 ^c
	(S)- 48a		(S)- 52a O ,R		
2	(S)- 48b : $R = i-Pr$	97	(S)- 52b : R = <i>i</i> -Pr	90	97
3	(S)- 48e : $R = CH_2CH_2Ph$	99	(S)- 52j : $R = CH_2CH_2Ph$	61	95
4	(S)- 48f : $R = CH_2Ph$	91	(S)- 52k : $R = CH_2Ph$	45	55
5		98		46	90
	(<i>R</i>)- 48g		(<i>R</i>)- 52l		
	I Me Me		O Me Me Me		
6	(<i>R</i>)- 28a : R = Pent	99	(R)- 52g : R = Pent	86	98
7	(<i>R</i>)- 28b : $R = i-Pr$	98	(R)- 52m : R = <i>i</i> -Pr	56	98
8	(R)- 28j : R = CH ₂ CH ₂ Ph	98	(<i>R</i>)- 52n : $R = CH_2CH_2Ph$	65	97
9	c-Hex	98	O c-Hex	86	98
	(<i>R</i>)- 48h		(<i>R</i>)- 52i		

^a The enantiomeric excess was determined by capillary GC-analysis using chirasildex CB column. In all cases, the analysis was calibrated with a sample of the racemate.

^b Isolated yield of analytical pure product.

^c The enantiomeric excess was determined for the corresponding lactone after Baeyer-Villiger oxidation.

Thus, the reaction of allylic pentafluorobenzoate (*S*)-**57** with Pent₂Zn (2.4 equiv) and CuCN·2LiCl (1.2 equiv) in THF at 25 °C provided the *anti*-S_N2′ substitution product (*S*)-**58** in 93% yield and 95% *ee* (Scheme 47). Less than 5% of the S_N2-substitution product was observed. It should be noted, that unlike for open-chain substrates, the addition of allylic pentafluorobenzoate (*S*)-**57** to the solution of the mixed zinc-copper reagents was carried out at 25 °C in order to suppress the competitive S_N2 substitution reaction. The synthesis of the corresponding ketone (*S*)-**59** was accomplished by the following sequence in 70% yield and 95% *ee*: (1) iodine/lithium-exchange reaction of (*S*)-**58**, (2) transmetallation with B(MeO)₃ and (3) oxidation with NaBO₃·4H₂O (Scheme 47).

Scheme 47. Preparation of ketone (*S*)-**59** bearing a quaternary stereogenic center.

2.2.5 Application: preparation of a chiral caprolactone

As an application of this methodology, the allylic pentafluorobenzoate (S)-45 (98% ee) was treated with (CH₃)₂CH(CH₂)₃ZnI (2 equiv) in the presence of CuCN·2LiCl (2 equiv) in a 3:1 solvent mixture of THF:NMP at reaction temperatures from $-30\,^{\circ}$ C to 25 $^{\circ}$ C providing the *anti*-S_N2′ substitution product (S)-60 in 88% yield and 96% ee (Scheme 48). The iodine/lithium-exchange reaction with subsequent oxidation of the corresponding lithium compound using (Me₃SiO)₂ followed by deprotection of the intermediate silyl enol ether furnished the ketone (R)-61 in 89% yield and 95% ee. Baeyer-Villiger oxidation of the ketone (S)-61 with meta-chloroperbenzoic acid (m-CPBA) gave (R)-10-methyl-6-undecanolide (R), which is a caprolactone isolated from the marine streptomycete (isolate B6007)⁸³ in 91% yield and 95% ee.

⁸³ Striyzke, K.; Schulz, S.; Laatsch, H.; Helmke, E.; Beil, W. J. Nat. Prod. **2004**, 67, 395.

Scheme 48. Preparation of (*R*)-10-methyl-6-undecanolide (**62**).

3. Formal total synthesis of (+)-estrone via asymmetric allylic substitution

3.1 Introduction

The total synthesis of steroids represents an attractive research area due to their valuable biological activity and various pharmacological applications. ⁸⁴ Since the synthesis of estrone (**63**; Figure 2) by Anner and Miescher in 1948, ⁸⁵ and the syntheses of nonaromatic steroids, such as cortisone (**64**) and aldosterone (**65**) in the 1950s, a plethora of ingenious approaches were explored to synthesize members of steroid family. For more than 30 years, the synthesis of estrone (**63**) has held special interest for organic chemists, ⁸⁶ partly because of the follicular hormone activity of estrone itself, and partly because estrone is an important precursor in the production of 19-norsteroids, ⁸⁷ which has been used as an oral contraceptive. Several of the most widely applied pharmaceuticals contain estrogens ⁸⁸ and millions of women use estradiol in oral contraceptives.

In the past decades, many approaches were reported towards this female sex hormone. Attention has focused on the development of asymmetric syntheses of estrone itself and

For biological properties, see: Anstead, G. M.; Carlson, K. E.; Katzenellenbogen, J. A. Steroids 1997, 62, 268.

⁸⁵ Anner, G.; Miescher, K. *Helv. Chim. Acta* **1948**, *31*, 2173.

Akhrem, A. A.; Titov, Y. A. *Total Steroid Synthesis*, Plenum Press, New York, **1970**.

Pappo, R. in *The Chemistry and Biochemistry of Steroids*, (Ed.; Kharasch, N.), Intra-Science Research Foundation, Santa Monica, California., *Vol. 3*, **1969**, 123.

⁸⁸ Simonsen, L. L. P. *Pharm. Times* **1994**, April, 18.

⁸⁹ Djerassi, C. *Science* **1989**, 245, 356.

related compounds. ⁹⁰ Among them are the cationic polyolefinic cyclization, ⁹¹ the more recent transition metal-mediated reactions of polyenynes, ⁹² biogenetic-type electrophilic cyclizations of polyene precursors ⁹³ and the thermally induced radical cyclization of enyne-allenes. ⁹⁴ They all allow the construction of the steroidal skeleton in a single step. However, the preparation of the precursors is probably rather tedious. The number of total syntheses of steroids is rather limited compared to the nearly countless reports, dealing with the partial synthesis of steroids and selective functionalization reactions at almost every position of the steroidal tetracycle. ⁹⁵

Figure 2. Representative steroids.

Recently reported examples for enantioselective syntheses of (+)-estrone are given in the following schemes. K. Ogasawara described an approach to (+)-estrone starting from a

.

a) Danishefsky, S.; Cain, P. J. Am. Chem. Soc. 1976, 98, 4975; b) Cohen, N.; Banner, B. L.; Blount, J. F.; Tsai, T.; Saucy, G. J. Org. Chem. 1973, 38, 3229; c) Eder, U.; Sauer, G.; Wlechert, R. Angew. Chem. Int. Ed. Engl. 1971, 10, 496; d) Cohen, N.; Banner, B. L.; Elchel, W. F.; Parrish, D. R.; Saucy, G.; Cassal, J.-M.; Meier, W.; Fürst, A. J. Org. Chem. 1975, 40, 681. e) Steglich, W.; Fugmann, B.; Lang-Fugmann, S. Eds. Römpp Encyclopedia Natural Products, Thieme Verlag, Stuttgart, 2000; f) Corey, E. J.; Cheng, X.-M. The Logic of Chemical Synthesis, John Wiley & Sons, New York, 1989; For the total syntheses of steroids, see: g) Zeelen, F. J. Nat. Prod. Rep. 1994, 11, 607; h) Groen, M. B.; Zeelen, F. J. Recl. Trav. Chim. Pays-Bas 1986, 105, 465.

a) Corey, E. J.; Virgil, S. C.; Cheng, H.; Baker, C. H.; Matsuda, S. P. T.; Singh, V.; Sarshar, S. J. Am. Chem. Soc. 1995, 117, 11819; b) Johnson, W. S.; Fletcher, V. R.; Chenera, B.; Bartlett, W. R.; Tham, F. S.; Kullnig, R. K. J. Am. Chem. Soc. 1993, 115, 497; c) Nicolaou, K. C.; Barnette, W. E.; Ma, P. J. Org. Chem. 1980, 45, 1463.

⁹² a) Crigg, R.; Rasul, R.; Savic, V. Tetrahedron Lett. 1997, 38, 1825; b) Bao, J.; Dragisich, V.; Wenglowsky, S.; Wulff, W. D. J. Am. Chem. Soc. 1991, 113, 9873; c) Zhang, Y.; Wu G.; Agnel, G.; Negishi, E. J. Am. Chem. Soc. 1990, 112, 8590; d) Vollhardt, K. P. C. Angew. Chem. Int. Ed. Engl. 1984, 23, 539; e) Vollhardt, K. P. C. Pure Appl. Chem. 1985, 57, 1819; f) Lecker, S. H.; Nguyen, N. H.; Vollhardt, K. P. C. J. Am. Chem. Soc. 1986, 108, 856; g) Sugihara, T.; Copéret, C.; Owczarczyk, Z.; Harding, L. S.; Negishi, E. J. Am. Chem. Soc. 1994, 116, 7923; h) Gauthier, V.; Cazes, B.; Gore, J. Tetrahedron Lett. 1991, 32, 915; i) Trost, B. M.; Shi, Y. J. Am. Chem. Soc. 1993, 115, 9421.

⁹³ a) van Tamelen, E. E.; Holten, R. A.; Hopla, R. E.; Konz, W. E. *J. Am. Chem. Soc.* **1972**, *94*, 8228; b) van Tamelen, E. E.; Anderson, R. J. *J. Am. Chem. Soc.* **1972**, *94*, 8225; c) Johnson, W. S.; Wiedhaup, K.; Brady, S. F.; Olson, G. L. *J. Am. Chem. Soc.* **1974**, *96*, 3979; d) Fish, P. V.; Johnson, W. S.; Jones, G. S.; Tham, F. S.; Kullnig, R. K. *J. Org. Chem.* **1994**, *59*, 6150; e) Corey, E. J.; Lin, S. *J. Am. Chem. Soc.* **1996**, *118*, 8765.

⁹⁴ Andemichael, Y. W.; Huang, Y.; Wang, K. K. *J. Org. Chem.* **1993**, *58*, 1651.

⁹⁵ Hanson, J. R. Steroids **1996**, 13, 373.

chiral dioxycyclopentenone building block for a Diels-Alder reaction with Dane's diene in the presence of a Lewis acid (Scheme 49). 96

Scheme 49. Synthesis of (+)-estrone by K. Ogasawara.

E. J. Corey reported the enantioselective synthesis of estrone using the enantioselective [4+2]-cycloaddition, catalyzed by a chiral oxazaborolidinium salt, as the key step to construct the estrone skeleton. The synthesis of (+)-estrone by E. J. Corey, which is reminiscent of Ogasawara's synthesis, is outlined in Scheme 50. 97

Scheme 50. Synthesis of (+)-estrone by E. J. Corey.

L. F. Tietze described a highly efficient total synthesis of enantiomerically pure estrone using two successive Heck reactions as key steps for the construction of the steroidal skeleton (Scheme 51). 98

⁹⁶ Tanaka, K.; Nakashima, H.; Taniguchi, T.; Ogasawara, K. *Org. Lett.* **2000**, 2, 1915.

⁹⁷ Hu, Q.-Y.; Rege, P. D.; Corey, E. J. J. Am. Chem. Soc. **2004**, 126, 5984.

⁹⁸ Tietze, L. F.; Nöbel, T.; Spescha, M. J. Am. Chem. Soc. **1998**, 120, 8971.

Scheme 51. Synthesis of (+)-estrone by L. F. Tietze.

Due to our interest in the applications of copper(I)-mediated asymmetric allylic substitution reactions of chiral electrophiles with organozinc reagents to natural products synthesis, the remarkable ability of this method, especially to install the chiral quaternary carbon center at position 13, for the enantioselective synthesis of (+)-estrone was demonstrated (Scheme 52).

3.2 Retrosynthesis

Scheme 52. Retrosynthetic analysis of (+)-estrone (**63**) using an asymmetric allylic substitution as a key-step.

(+)-Estrone (**63**) could be obtained from the Torgov diene (**67**) by a reported sequence: (1) stereospecific reduction of the 14,15- and 8,9-double bond of **67**, respectively and (2) HBr-catalyzed ether cleavage. ⁹⁹ The Torgov diene (**67**) should be obtained by an oxidation of the intermediate **68**, which would be obtained through palladium-catalyzed Heck reaction of the cycloalkenyl iodide **69**. Compound **69** may be generated via stereoselective *anti*-S_N2′ substitution reaction of allylic pentafluorobenzoate **70** with the dialkylzinc reagent **71** in the presence of CuCN-2LiCl (key step of the synthesis).

3.3 Synthesis of the chiral polyfunctional cyclopentenol derivative 70

3.3.1 Synthesis of a cyclic electrophile starting from racemic starting materials

Our attention was first focused on the synthesis of the racemic substituted cyclopentenone **76**. The synthesis was accomplished in a straightforward manner starting from 2,5-dimethylfuran (**72**) (Scheme 53). An oxidation followed by the ring opening reaction using magnesium methylperphthalate (MMPP) proved to give efficiently the *cis*-3-hexene-2,5-dione (**73**). 100 Cyclization of the diketone **73** under basic reaction conditions followed by a rearrangement gave 4-hydroxy-3-methylcyclopent-2-en-1-one (rac-**74**). The direct protection of the secondary alcohol was necessary to facilitate the purification. Thus, the crude secondary alcohol rac-**74** was treated with TBSCl (1.2 equiv) and imidazole (1.5 equiv) in DMF to give the cyclopentenone rac-**75** in 30% overall yield starting from the furan **72**. Finally, the cyclopentenone rac-**75** was converted into α -iodocyclopentenone rac-**76** in 77% yield by treatment with I_2 (2.5 equiv) and PDC (0.3 equiv) in CH₂Cl₂ at 25 $^{\circ}$ C for 46 h.

Considering the envisioned approach to (+)-estrone via asymmetric *anti*- S_N2 'substitution (Scheme 52), the (*R*)-configuration needed to be installed at carbonyl carbon (C-1) of the cyclopentenone rac-76. Asymmetric reduction using (*S*)-MeO-CBS catalyst was used for this purpose (Scheme 54). Thus, treatment of the cyclopentenone rac-76 with in situ prepared (*S*)-MeO-CBS catalyst (5 mol%) and borane *N*,*N*-diethylaniline complex (1 equiv) afforded the two diastereomers, (1*R*, 4*S*)-77a and (1*R*, 4*R*)-77b (Scheme 54).

⁹⁹ Quinkert, C.; Grosso, M. D.; Doring, A.; Doring, W.; Schenkel, R. I.; Bauch, M.; Dambacher, G. T.; Bats, J. W.; Zimmermann, G.; Durner, G. *Helv. Chim. Acta* **1995**, *78*, 1345.

¹⁰⁰ Adembri, G.; Giorgi, G.; Lampariello, R. L.; Paoli, M. L. Sega, A. J. Chem. Soc., Perkin Trans. 1 2000, 2649.

Scheme 53. Synthesis of the substituted cyclopentenone *rac-***76**.

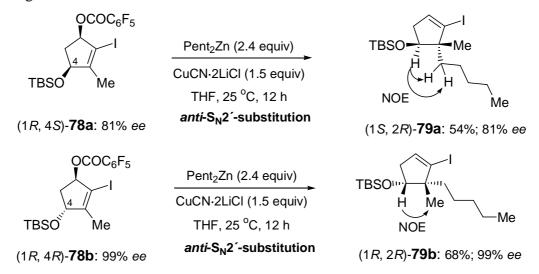
Scheme 54. Synthesis of allylic pentafluorobenzoates (1R, 4S)-78a and (1R, 4R)-78b.

Fortunately, they could be separated by column chromatography and (1R, 4S)-**77a** and (1R, 4R)-**77b** were obtained, respectively, in 46% with 84% *ee* (HPLC; Chiralcel OD, heptane:*i*-PrOH = 99:1, flow rate 0.4 mL/min) and 49% with 99% *ee* (HPLC; Chiralcel OD, heptane:*i*-PrOH = 95:5, flow rate 0.5 mL/min). Thereafter, both diastereomers were transformed separately into the corresponding pentafluorobenzoates (1R, 4S)-**78a**, and (1R, 4S)-**78a**, and

4R)-**78b**. The pentafluorobenzoate (1R, 4S)-**78a** was obtained in 91% with 81% *ee*. The pentafluorobenzoate (1R, 4R)-**78b** was obtained in 90% with 99% *ee* (Scheme 54).

3.3.2 Determination of the relative configuration of the starting materials

Attempts to determine the absolute configurations at C-4 of (1R, 4S)-77a and (1R, 4R)-77b as well as of (1R, 4S)-78a and (1R, 4R)-78b by 2D-NMR experiments failed. It proved also difficult to obtain a single crystal suitable for crystal X-ray diffraction analysis. However, the absolute stereochemistry could be established through an anti-S_N2′ substitution reaction (Scheme 55). Thus, allylic pentafluorobenzoates (1R, 4S)-78a and (1R, 4R)-78b were subjected to the standard reaction conditions for the anti-S_N2′ substitution reaction using dipentylzinc (2.4 equiv) in the presence of CuCN·2LiCl (1.5 equiv) at 25 °C. The products (1S, 2R)-79a and (1R, 2R)-79b were obtained after purification, respectively, in 54% with 81% ee and 68% with 99% ee. The NOE NMR-experiment for the product (1S, 2R)-79a showed a correlation between the proton on carbon, bearing the –OTBS group, and the methylene protons of the pentyl substitutent. Therefore, we concluded that the stereocenter at C-4 of allylic pentafluorobenzoate (1R, 4S)-78a derived from allylic alcohol (1R, 4S)-77a possess (S)-configuration.



Scheme 55. Determination of the absolute configuration using *anti-S_N2* substitution reactions.

In contrast, the stereocenter at C-4 of allylic pentafluorobenzoate (1R, 4R)-**78b** derived from allylic alcohol (1R, 4R)-**77b** was shown to possess (R)-configuration using the same method (Scheme 55). These results indicate that only one isomer of the allylic alcohol

77 can be utilized for the envisioned enantioselective synthesis of (+)-estrone. Therefore, we explored the alternative methods to access enantiomerically pure alchol (1R, 4R)-**77b** in high yields.

3.3.3 Synthesis of an enantiomerically pure allylic alcohol by enzymatic resolution

We needed an efficient method for obtaining large quantities of enantiomerically pure (1R, 4R)-77b derived from pure (4R)-74. Therefore, an enzymatic resolution protocol was studied. Furthermore, the high enantioselectivity of the process also might allow the conversion of the undesired by-product (4S)-74 to the desired (4R)-74 enantiomer with high stereospecificity via a Mitsunobu reaction. Thus our initial efforts were directed towards a lipase resolution.

Enzymatic resolution of various racemic allylic alcohols¹⁰³ using *Amano Lipase AK* from *Pseudomonas Fluorescens*¹⁰⁴ was carried out previously in our group and excellent results (99% *ee* of the resulting alcohols) were obtained. ¹⁰⁵ Thus, 4-hydroxy-3-methylcyclopent-2-en-1-one (*rac*-**74**) was first exposed to the slightly modified reaction conditions from those reported using *Amano Lipase AK* from *Pseudomonas Fluorescens* in the solution of vinyl acetate in hexane (Scheme 56).

Scheme 56. Enzymatic resolution of *rac-***74** using *Amano Lipase AK* from *Pseudomonas Fluorescens*.

⁰¹ a) Mitsunobu, O. Synthesis **1981**, 1; b) Hughes, D. L. Org. React. **1992**, 42, 335.

a) Azerad, R.; Buisson, D. Current Opinion in Biotechnology 2000, 111, 565; b) Muralidhar, R. V.; Marchant, R.; Nigam, P. J. Chem. Technol. Biotechnol. 2001, 76, 3; c) Ikunaka, M. Catalysis Today 2004, 96, 93.

a) Kamal, A.; Sandbhor, M.; Shaik, A. A.; Sravanthi, V. Tetrehedron: Asymmetry 2003, 14, 2839; b) Burgess, K. Jennings, L. D. J. Am. Chem. Soc. 1990, 112, 7434; c) Brenna, E.; Caraccia, N.; Fuganti, C.; Fuganti, D.; Grasselli, P. Tetrahedron: Asymmetry 1997, 8, 3801; d) Nakamura, K.; Takenaka, K. Tetrahedron: Asymmetry 2002, 13, 415; e) Kazmaier, U.; Zumpe, F. L. Eur. J. Org. Chem. 2001, 21, 4067; f) Ghanem, A.; Schurig, V. Tetrahedron: Asymmetry 2003, 14, 57; g) Raminelli, C.; Comasseto, J. V.; Andrae, L. H.; Porto, A. L. M. Tetrahedron: Asymmetry 2004, 15, 3117; h) Kazlauskas, R.; Weissfloch, A. N. E.; Rappaport, A. T.; Cuccia, L. A. J. Org. Chem. 1991, 56, 2656.

Commercially available from Aldrich (50 g = 74.34 Euro).

Leuser, H. Dissertation, Ludwig-Maximilians-Universität München, 2005.

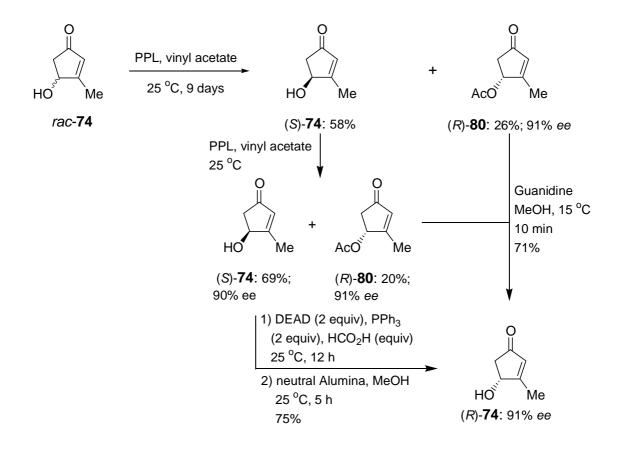
The progress of the reaction was monitored by TLC. In contrast to acyclic substrates, rather disappointing results were obtained for our substrate. The reaction was completed within only 1 h at 25 $^{\circ}$ C to give the acetate *rac-80* in quantitative yield. The failure of this procedure to afford the (4R)-74 in sufficient optical purity forced us to probe alternative lipases. Numerous enzymes were reported for the resolution of allylic alcohols, ¹⁰⁶ including an efficient porcine pancreatic lipase (PPL)-catalyzed acetylations of a variety of 2-alkyl-4-hydroxycyclopent-2-en-1-ones reported by Babiak and Wong. ¹⁰⁷ They described the excellent optical purities for the derived (R)-acetate $(\ge 92\%\ ee)$ as well as the recovered (S)-alcohols $(\ge 92\%\ ee)$ Scheme 57).

Scheme 57. PPL-catalyzed acetylation of 2-alkyl-4-hydroxycyclopent-2-en-1-ones by Babiak and Wong. ¹⁰⁷

To our delight, this enzyme also provided satisfactory results for the cyclopentenone substrate *rac-***74** at 25 °C (Scheme 58). Thus, the alcohol *rac-***74** was dissolved in vinyl acetate, and the resulting solution was treated with enzyme PPL. Acetate (*R*)-**80** was isolated by column chromatography in 26% yield and 91% *ee* (HPLC; Chiralcel OJ, heptane:*i*-PrOH = 90:10, flow rate 0.5 mL/min). The unreacted alcohol (*S*)-**74** recovered in 58% was again submitted to the enzymatic resolution conditions giving the additional acetate (*R*)-**80** in 20% yield with 91% *ee* and the unreacted alcohol (*S*)-**74** (90% *ee*). Acetate (*R*)-**80** was combined and deacetylated according to the procedure of Wong¹⁰⁷ (guanidine, MeOH) to give the desired alcohol (*R*)-**74** in 71% yield and 91% *ee*. The undesired alcohol (*S*)-**74** was inverted via a Mitsunobu protocol ((i) PPh₃ (2 equiv), DEAD (2 equiv), HCO₂H (2 equiv), 25 °C, 12 h, (ii) MeOH, Al₂O₃, 25 °C, 5 h)¹⁰⁷ to afford the additional alcohol (*R*)-**74** in 75% yield and 91% *ee*.

Davies, H. G.; Green, R. H.; Kelly, D. R.; Roberts, S. M. *Biotransformations in Preparative Organic Chemistry*, Academic Press, San Diego, CA, **1989**, 51.

¹⁰⁷ Babiak, K. A.; Ng, J. S.; Dygos, J. H.; Weyker, C. L.; Wang, Y.-F.; Wong, C.-H. *J. Org. Chem.* **1990**, *55*, 3377.



Scheme 58. Enzymatic resolution of the alcohol *rac-***74** via porcine pancreatic lipase (PPL) in vinyl acetate.

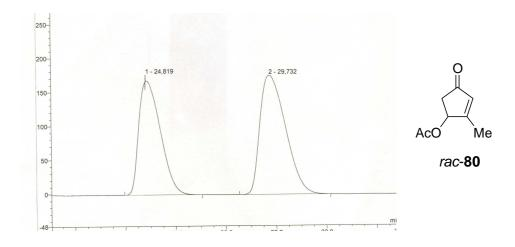


Figure 3. The separation of rac-80 by HPLC (Chiralcel OJ; heptane:i-PrOH = 90:10, flow rate 0.5 mL/min).

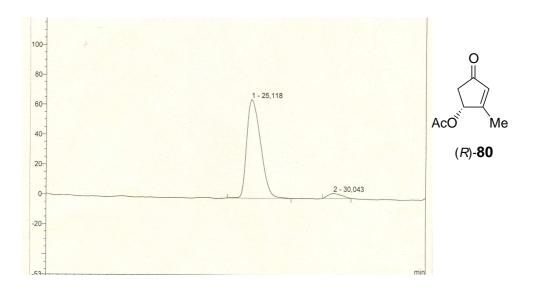


Figure 4. The acetate (R)-80 (91% ee) obtained from enzymatic resolution using PPL and vinyl acetate.

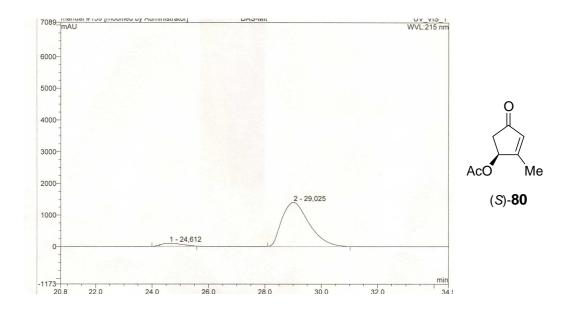


Figure 5. The remaining alcohol (*S*)-**80** (91% *ee*, determined from corresponding acetate) from enzymatic resolution using PPL and vinyl acetate.

With chiral cyclopentenone (R)-74 in hand, the syntheses of enantiomerically pure (1R, 4R)-77b and (1R, 4R)-78b were accomplished as summarized in Scheme 59. Following the same sequence described previously, chiral cyclopentenone (R)-74 was smoothly converted into the ketone (R)-76 in 75% with 91% ee^{108} by the protection of the secondary

¹⁰⁸ Determined for the alcohol **77**.

alcohol using TBSCl followed by the iodination reaction. Asymmetric reduction of the ketone (R)-76 with (S)-MeO-CBS catalyst afforded chiral allylic alcohol (1R, 4R)-77b in 91% yield and 99% ee as the major product, which could be separated from the minor diastereomer (1R, 4S)-77a $(\le 5\%)$. Finally, chiral allylic alcohol (1R, 4R)-77b was transformed into the corresponding pentafluorobenzoate (1R, 4R)-78b in 91% yield and 99% ee.

Scheme 59. Synthesis of enantiomerically pure allylic pentafluorobenzoate (1*R*, 4*R*)-**78b**.

3.4 Synthesis of the diorganozinc reagent

For our approach, the dialkylzinc 71 was required. This was synthesized from Dane's diene $(81)^{109}$ as depicted in Scheme 60. Dane's diene was prepared according to a literature procedure. Treatment of commercially available 6-methoxytetralone with vinylmagnesium bromide afforded an allylic alcohol, which was directly submitted to a dehydration reaction using quinoline (0.5 equiv) and I_2 (cat.) in benzene providing Dane's diene (81) in 83% yield.

a) Dane, E.; Eder, K. *Liebigs Ann. Chem.* **1939**, *539*, 207; b) Dane, E.; Schmitt, J. *Liebigs Ann. Chem.* **1938**, *536*, 196; c) Dane, E.; Schmitt, J. *Liebigs Ann. Chem.* **1939**, *537*, 246. For the recent use of Dane's dienne for the syntheses of steroids see: d) Rigby, J. H.; Warshakoon, N. C.; Payen, A. J. *J. Am. Chem. Soc.* **1999**, *121*, 8237; e) Hanada, K.; Miyazawa, N.; Ogasawara, K. *Chem. Pharm. Bull.* **2003**, *51*, 104; f) Tsogoeva, S. B.; Durner, G.; Bolte, M.; Gobel, M. *Eur. J. Org. Chem.* **2003**, 1661.

¹¹⁰ Symmes, Jr., C.; Quin, L. D. J. Org. Chem. **1979**, 44, 1048.

The selective hydroboration of Dane's diene was conveniently performed using Et_2BH , readily prepared by mixing $BH_3 \cdot Me_2S$ and Et_3B in the ratio 1:2.¹¹¹ This hydroboration product was used for a transmetallation to zinc using neat Et_2Zn to give the dialkylzinc reagent **71** in 95% yield (determined by GC-analysis of the hydrolyzed reaction aliquouts).

Scheme 60. Preparation of the dialkylzinc reagent **71**.

3.5 Formal total enantioselective synthesis of (+)-estrone

3.5.1 Enantioselective *anti-S_N2'* substitution reaction

With enantiomerically enriched allylic pentafluorobenzoate (1R, 4R)-78b and the dialkylzinc reagent 71 in hand, our attention was focused on the selective *anti*- S_N2 ′substitution reaction. Preliminary experiments indicated that beneficial results were obtained by premixing the dialkylzinc 71 (2.4 equiv) and CuCN·2LiCl (2.4 equiv) at 0 °C for 10 min followed by the addition of a solution of allylic pentafluorobenzoate in THF at 25 °C. Under these optimized reaction conditions, allylic pentafluorobenzoate (1R, 4R)-78b was treated with dialkylzinc 71 (2.4 equiv) and CuCN·2LiCl (2.4 equiv) at 25 °C to afford the *anti*- S_N2 ′substitution product (1R, 2R)-82 in 66% yield. The removal of the TBS-group provided the corresponding alcohol (1R, 2R)-83 in 95% yield, which has allowed us to determine the enantiopurity by HPLC-analysis (Chiralcel OJ, heptane:i-PrOH = 85:15, flow rate 0.5 mL/min) as well as to confirm the relative stereochemistry of the adjacent methyl and hydroxyl groups by NOE NMR-experiments (Scheme 61).

¹¹¹ Langer, F.; Schwink, L.; Devasagayaraj, A.; Chavant, P.; Knochel, P. J. Org. Chem. **1996**, 61, 8229.

Scheme 61. Stereoselective anti- S_N2 substitution of pentafluorobenzoate (1R, 4R)-**78b**.

3.5.2 Formation of the C-ring of the steroidal skeletal

3.5.2.1 Attempted formation of the C-ring of the steroidal skeletal using a Heck reaction

The next step of our envisioned (+)-estrone synthesis was the cyclization of the cycloalkenyl iodide (1R, 2R)-82 to form the tetracyclic compound 84 (Scheme 62). A Heck reaction was our first choice. The palladium-catalyzed vinylation and ary halides was first reported 30 years ago independently by Mizoroki and Heck. ¹¹² The application of this powerful reaction to natural product syntheses has flourished recently. ^{113, 114}

Treatment of the cycloalkenyl iodide (1*R*, 2*R*)-82 with Pd(OAc)₂ (15 mol%) in the presence of Ph₃P (30 mol%) and Ag₂CO₃ (1.1 equiv) in THF at 65 °C for 12 h followed by the deprotection of TBS-group using a TBAF solution (1 M in THF) provided a single isomer of the product 85 in 57% isolated yield (Scheme 62). The structure of 85 was established by NMR experiments. It should be noted that compound 85 is not very stable and decomposes in chloroform solution at 25 °C.

a) Mizoroki, T.; Mori, K.; Ozaki, A. Bull. Chem. Soc. Jpn. **1971**, 44, 581; b) Heck, R. F.; Nolley, J. P., Jr. J. Org. Chem. **1972**, 37, 2320.

Selected reviews include: a) de Meijere, A.; Meyer, F. E. Angew. Chem. Int. Ed. Engl. 1994, 33, 2379; b) Bräse, S.; de Meijere, A. in Metal-Catalyzed Cross Coupling Reactions, (Eds.; Stang, P. J.; Diederich, F.), Wiley-VCH, Weinheim, 1998, Chapter 3; c) Link, J. T.; Overman, L. E. in Metal-Catalyzed Cross Coupling Reactions, (Eds.; Stang, P. J.; Diederich, F.), Wiley-VCH, Weinheim, 1998; Chapter 6; d) Link, J. T. Organic Reactions, Wiley, NJ, 2002, Vol. 60, Chapter 2.

For recent reviews of the asymmetric Heck reaction, see: a) Shibasaki, M.; Vogl, E. M. *J. Organomet. Chem.* **1999**, *576*, 1; b) Donde, Y.; Overman, L. E. in *Catalytic Asymmetric Synthesis*, (Ed.; Ojima, I.), Wiley-VCH, New York, **2000**, Chaper 8G.

Scheme 62. Attempted formation of the C-ring of the steroidal skeletal using a Heck reaction.

A proposed mechanism for the formation of the product **85** is shown in Scheme 63. First occurs an oxidative addition of Pd(0)-catalyst into the C-I bond followed by a carbopalladation 115 leading to the tetracyclic intermediate **86**. We assume that the stereochemical outcome of this step might result from the attack of the palladium(II) salt to the alkene, which puts the angular methyl group at C-13 in an axial position. As a next step, we assume that a second carbopalladation takes place to form the cyclopropane ring followed by β -hydride elimination.

Scheme 63. Proposed mechanism of the Heck reaction.

¹¹⁵ Negishi, E.; Copéret, C.; Ma, S.; Liou, S.-Y.; Liu, F. *Chem. Rev.* **1996**, *96*, 365.

3.5.2.2 Formation of the C-ring of the steroidal skeletal via a ketone intermediate

The failure of the Heck reaction forced us to change our synthesis. ¹¹⁶ The alkenyl iodide (1R, 2R)-82 was converted to a carbonyl group, according to our protocol developed in chapter 2. ⁷² The resulting ketone (2R, 3R)-87 should be selectively cyclized under acidic reaction conditions to form the C-ring of the steroidal skeletal 88 (Scheme 64).

Scheme 64. Envisioned synthesis of **88**.

Thus, the cycloalkenyl iodide (1R, 2R)-**82** was treated with *t*-BuLi (2 equiv) at -78 °C for 30 min, and then reacted with B(OMe)₃ to provide the intermediate **89**, which was oxidized by NaBO₃ to give the ketone (2R, 3R)-**87** in 45% yield (Scheme 65).

Scheme 65. Transformation of the cycloalkenyl iodide (1R, 2R)-82 to the ketone (2R, 3R)-87.

Radical cyclization reactions failed for substrate **82** as well.

The ketone (2R, 3R)-**87** was then subjected to the cyclization reaction conditions. Upon stirring with anhydrous p-TsOH in dry benzene at 25 °C for 16 h, ¹¹⁷ the ring closure followed by the dehydration gave the tetracyclic intermediate **90**, which was directly treated with a TBAF solution for the deprotection of the secondary alcohol (Scheme 66).

Scheme 66. Cyclization of the ketone (2R, 3R)-87.

The crude alcohol **91** is unstable at 25 °C and decomposes during the purification by chromatography. Therefore, it was directly further oxidized with CrO_3 in the presence of $Celite^{118}$ to give the Torgov diene (**67**), mp = 141-144 °C, $[\alpha]_D$ -95.6 (c 0.5, $CHCl_3$) [lit.: mp = 145-146 °C, $[\alpha]_D$ -102.6 (c 0.904, $CHCl_3$)], ^{96, 99} in 61% yield starting from (2*R*, 3*R*)-**87** with 99% ee^{119} (Scheme 67).

Scheme 67. Synthesis of the Torgov diene (67) from an oxidation of the alcohol 91.

¹¹⁷ Kuo, C. H.; Taub, D.; Wendler, N. L. J. Org. Chem. **1968**, 33, 3126.

Gilchrist, T. L.; Summersell, R. J. J. Chem. Soc., Perkin Trans. 1 1998, 2603.

Racemate Torgov diene was generously obtained from Schering Company, Berlin, Germany.

The conversion of the Torgov diene (67) into (+)-estrone (63) has been previously reported by Quinkert and Ogasawara in 3 steps and 32-37% yield (Scheme 68). 96, 99

Scheme 68. Synthesis of (+)-estrone from the Torgov diene by Ogasawara⁹⁶ and Quinkert.⁹⁹

4. Summary

This work focused on the copper(I)-mediated stereoselective *anti*-allylic substitution reactions using organozinc reagents and chiral cyclic phosphates or pentafluorobenzoates. The applications of this method to the preparation of natural products were also reported. In a first project, the remarkable ability of mixed zinc-copper organometallics prepared from mixed diorganozincs RZnCH₂SiMe₃ and CuCN·2LiCl to undergo stereoselective *anti*- S_N2 ′substitutions with sterically hindered substrates was reported. Excellent transfer of the chirality was observed and a range of functionalized zinc reagents could be used (Scheme 69). As applications, the odoriferous (R)-dihydro- α -ionone (32) and (R)- α -ionone (35) were prepared by this method (Figure 6).

Scheme 69. Enantioselective *anti*-S_N2′ substitution with RZnCH₂SiMe₃.

Figure 6. (*R*)-dihydro- α -ionone (32) and (*R*)- α -ionone (35).

In a second project, a transformation of the carbon-iodine bond to Csp²-Csp³, Csp²-Csp² and Csp²-Csp bonds via cross-coupling reaction was demonstrated (Scheme 70).

Scheme 70. Cross-coupling reactions of compound (*R*)-**36**.

Further, a short sequence for the preparation of various chiral ketones bearing an α -stereogenic center with high enantioselectivity was developed. The reaction sequence involved a I/Li-exchange reaction followed by an oxidation of the intermediate cycloalkenyllithium species using (Me₃SiO)₂ or (MeO)₃B/NaBO₃·4H₂O (Scheme 71).

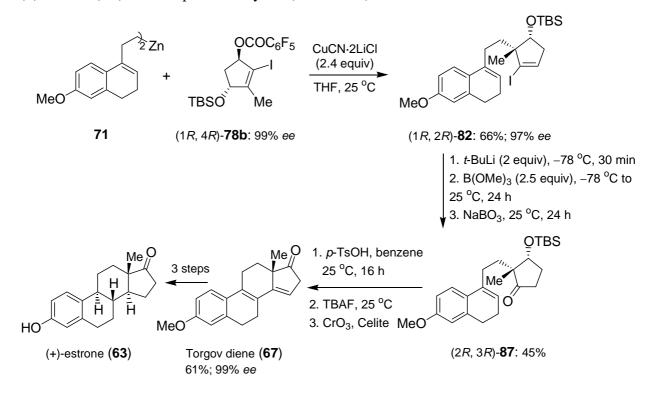
Scheme 71. Synthesis of chiral ketones.

The utility of this method has been demonstrated in a short synthesis of (R)-10-methyl-6-undecanolide (62) with an excellent enantioselectivity (Scheme 72).

Scheme 72. Application to the preparation of (R)-10-methyl-6-undecanolide (62).

As an application to a more complex natural product, the asymmetric allylic substitution reaction was applied to the enantioselective synthesis of the Torgov diene (67) which is a known intermediate for (+)-estrone synthesis. Thus, the Torgov diene (67) was synthesized through a copper(I)-mediated anti-S_N2′-substitution reaction in 9 steps and 12%

yield starting from chiral allylic alcohol (R)-74. This represents a formal total synthesis of (+)-estrone (63) in 12 steps and 4% yield (Scheme 73).



Scheme 73. Synthesis of (+)-estrone (63).

Experimental Part

1. General conditions

All reactions were carried out with a magnetic stirring and, if air or moisture sensitive, in a flamed-dried glassware under a nitrogen or an argon atmosphere. The syringes which were used to transfer the reagents and the solvents were purged with nitrogen or argon prior to use.

Solvents

The solvents were dried according to standard methods by distillation over drying agents as stated below and were stored under argon or nitrogen. Benzene, dichloromethane and toluene were predried over calcium chloride and were distilled from calcium hydride. DMF was heated at reflux for 14 h over calcium hydride and was distilled. Ethanol was treated with phthalic anhydride (25 g/L) and sodium, heated at reflux for 6 h and distilled. Methanol was treated with magnesium turnings (20 g/L), heated at reflux for 6 h and distilled. NMP was heated at reflux for 6 h over calcium hydride and distilled. Pyridine and triethylamine were dried over potassium hydroxide and distilled. Tetrahydrofuran (THF) was continuously heated at reflux and freshly distilled from sodiumbenzophenone ketyl under nitrogen.

Reagents

- Reagents of >98% purity were used as obtained.
- *n*-Butyllithium was used as a solution in hexane.
- *t*-Butyllithium was used as a solution in pentane.
- a CuCN·2LiCl solution (1.0 M in THF) was prepared by drying CuCN (896 mg, 10.0 mmol) and LiCl (848 mg, 20.0 mmol) in a Schlenk flask under high vacuum for 5 h at 120 °C. After cooling to 25 °C, under an argon atmosphere, dry THF (10 mL) was added and the stirring was continued until the salts were dissolved.
- a ZnBr₂ solution (1.50 M in THF) was prepared by drying ZnBr₂ (3.40 g, 15.0 mmol) in a Schlenk flask under high vacuum for 5 h at 120 °C. After cooling to 25 °C, under an argon atmosphere, dry THF (10 mL) was added and the stirring was continued until the salt was dissolved.
- The following reagents and substances were prepared according to literature procedures: 2-iodocyclopent-2-en-1-one, 27 (S)-2-iodocyclopent-2-en-1-ol (95% ee), 27 2-iodocyclohex-2-en-1-one, 27 (R) and (S)-2-iodocyclohex-2-en-1-ol (98% ee), 27 Et₂BH¹¹¹

Content determination of organometallic reagents

The organolithium and organomagnesium solutions were titrated using the method of Paquette 120 and Knochel 121 prior to use. The concentration of the organozinc solutions were determined by back titration of iodine with an aqueous $Na_2S_2O_3$ solution.

Chromatography

- Thin layer chromatography (TLC) was performed using aluminium plates covered with SiO₂ (Merck 60, F-254). The chromatograms were developed under UV light and/or by treatment of the TLC plate with one of the solutions below followed by gentle heating with a heat gun:
 - KMnO₄ (0.3 g), K₂CO₃ (20 g) and KOH (0.3 g) in water (300 mL)

¹²⁰ Lin, H.-S.; Paquette, L. A. Synth. Commun. **1994**, 24, 2503.

¹²¹ Krasovskiy, A.; Knochel, P. *Synthesis* **2006**, *5*, 890.

- Phosphormolybdic acid (5.0 g), $Ce(SO_4)_2$ (2.0 g) and conc. H_2SO_4 (12 mL) in water (230 mL)

• Flash column chromatography was performed using SiO_2 60 (0.040-0.063 mm; 230-400 mesh ASTM) or Al_2O_3 (grade III) from Merck. The diameters of the columns and the amount of silica gel were calculated according to the recommendations of W. C. Still. 122

Analytical data

- Melting points were determined on a Büchi B-540 apparatus and are uncorrected.
- NMR spectra were recorded on Brucker ARX 200, AC 300 or WH 400 instruments. Chemical shifts are reported as δ -values in ppm relative to the deuterated solvent peak: CDCl₃ (δ_H : 7.27, δ_C : 77.0) and Benzene-d₆ (δ_H : 7.16, δ_C : 128.0).

For the characterization of the observed signal multiplicities the following abbreviations were applied: s (singlet), d (doublet), dd (doublet), dt (double triplet), t (triplet), m (multiplet), br (broad).

- Optical rotation values were measured on the Perkin-Elmer 241 polarimeter.
- **Infrared** spectra were recorded from 4000-400 cm⁻¹ on a Nicolet 510 FT-IR or a Perkin-Elmer 281 IR spectrometer. The absorption bands are reported in wave number (cm⁻¹). For the band characterization the following abbreviations were applied: br (broad), s (strong), m (medium), w (weak).
- Gas Chromatography (GC): Hewlett-Packard 6890. Chiral columns: Chiraldex B-PH (30.0 mm x 0.25 mm), Chirasil-Dex CB (25 mm x 0.25 mm). Carrier gas: H₂.
- **High Performance Liquid Chromatography** (**HPLC**) was performed using Gynkotec-HPLC with a diode-array UV-VIS detector. Chiral columns: OD-H, OD, OJ and AD (Diacel Chemical Industries) with *n*-heptane/*i*-propanol as mobile phase. Racemic compounds were used for optimizing the operating conditions for the resolution of the enantiomer and diastereomer peaks.
- **Electron impact mass** (EI, 70 eV) spectra were recorded on a Finnigan MAT 95Q or Finnigan 90 instrument. High resolution mass spectra (HRMS) were recorded on the same instrument. The combination of gas chromatography with mass spectroscopic detection, a GC/MS from Hewlett-Packard HP 6890/MSD 5973 was used.
- **Elemental Analysis** was carried out on a Heraeus CHN-Rapid-Elementanalyzer in the microanalytical laboratories of the Department für Chemie und Pharmazie, Ludwig-Maximilians Universität München.

2. Typical Procedures (TP)

2.1 Typical procedure for the synthesis of 2-iodocycloalk-2-en-1-ones (TP 1) 38

A flame-dried round bottom flask equipped with a magnetic stirring bar, a nitrogen inlet and a rubber septum was charged with cycloalk-2-en-1-one (1.0 equiv) and CH₂Cl₂. Pyridinium dichromate (PDC) (0.30 equiv) and I₂ (1.0 equiv) were added to the resulting solution. The reaction flask was covered with an aluminium foil and the reaction mixture was stirred at 25 °C. The progress of the reaction was monitored by thin-layer chromatography (TLC) or gas chromatography (GC). After the complete consumption of the starting material, the reaction mixture was filtrated, and the residue was washed with pentane. The combined organic layer was washed with 2 M HCl, a saturated NaHCO₃ solution, a saturated Na₂S₂O₃ solution, brine and dried over MgSO₄ anhydrous. The crude product was purified by column chromatography to afford the desired product.

_

¹²² Still, W. C.; Khan, M.; Mitra, A. J. Org. Chem. **1978**, 43, 2923.

2.2 Typical procedure for the asymmetric reduction of 2-iodocycloalk-2-en-1-ones (TP 2)

A flame-dried round bottom flask equipped with a magnetic stirring bar, an argon inlet and a rubber septum was charged with (*R*)- or (*S*)-diphenylprolinol (5 mol%), THF and B(OMe)₃ (5 mol%). The reaction mixture was stirred at 25 °C for 1 h. The borane-*N*,*N*-diethylaniline complex (1.0 equiv) was added followed by the slow addition of THF solution of 2-iodocycloalk-2-en-1-ones (1.0 equiv) at 25 °C. The reaction mixture was stirred at 25 °C for 1 h, and then was carefully quenched with MeOH. The solvents were evaporated under high vacuum. The remaining oil was diluted with Et₂O, washed with 7% Na₂CO₃ aqueous solution, 10% KHSO₄ aqueous solution, brine and dried over Na₂SO₄ anhydrous. Evaporation of the solvents and purification by column chromatography afforded the desired chiral allylic alcohol.

2.3 Typical procedure for anti- S_N 2'substitutions of mixed dialkylzinc reagents $RZnCH_2SiMe_3$ (TP 3)

A flame-dried round bottom flask equipped with a magnetic stirring bar, an argon inlet and a rubber septum was charged with freshly prepared alkylzinc halide (a solution in THF, 2.40 equiv) and cooled to -40 °C, and then the solution of TMSCH₂Li (1.0 M in pentane, 2.40 equiv) was added dropwise. The reaction mixture was stirred for 1 h at -40 °C then warmed up to -30 °C. A solution of CuCN·2LiCl (1.0 M solution in THF, 2.40 equiv) and NMP (sufficient to give an overall ratio of the solvent mixture of THF:NMP = 3:1) were added successively to the resulting mixture. The reaction mixture was stirred at -30 °C for 30 min. Diethyl (1*R*)-2-iodo-4,4-dimethylcyclohex-2-en-1-yl phosphate was added dropwise as a solution in THF. The reaction mixture was slowly warmed up to 25 °C during the time stated for each compound. A saturated aqueous NH₄Cl solution (20 mL) was added followed by 25% aqueous ammonia solution (1 mL). The reaction mixture was stirred at 25 °C until the copper salts had dissolved. The mixture was extracted with Et₂O (3 x 20 mL). The combined organic phase was washed with brine and dried over Na₂SO₄. Evaporation of the solvents and the purification by column chromatography afforded the desired product.

2.4 Typical procedure for *anti-S_N2* substitutions of dialkylzincs (TP 4)

A flame-dried round bottom flask equipped with a magnetic stirring bar, an argon inlet and a rubber septum was charged with a CuCN·2LiCl solution (1.0 M in THF, 2.24 equiv), NMP (sufficient to give an overall ratio of the solvent mixture of THF:NMP = 3:1), and then the reaction mixture was cooled to -30 °C. Dialkylzinc (2.24 equiv) was added dropwise to the resulting mixture. The reaction mixture was stirred at -30 °C for 30 min, and then the pentafluorobenzoate or the diethylphosphate (1.0 equiv) was added dropwise as a solution in THF. The reaction mixture was stirred and allowed to warm to -10 °C until the conversion was complete (15-25 h). A saturated aqueous NH₄Cl solution (20 mL) was added followed by 25% aqueous NH₃ solution. The reaction mixture was stirred at 25 °C until the copper salts had dissolved, and then was extracted with Et₂O (3 x 20 mL). The combined organic phase was washed with brine and dried over Na₂SO₄. Evaporation of the solvents and the purification by column chromatography afforded the desired cycloalkenyl iodide.

2.5 Typical procedure for *anti*-S_N2' substitutions of alkylzinc halides (TP 5)

A flame-dried round bottom flask equipped with a magnetic stirring bar, an argon inlet and a rubber septum was charged with a CuCN·2LiCl solution (1.0 M in THF, 2.0 equiv) then

cooled to -30 °C. The alkylzinc halide (2.0 equiv) was added to a solution. The resulting mixture was stirred at -30 °C for 30 min, and then the pentafluorobenzoate (1.0 equiv) was added dropwise as a solution in NMP (sufficient to give an overall ratio of the solvent mixture of THF:NMP = 3:1). The reaction mixture was stirred and warmed to the indicated temperature. A saturated aqueous NH₄Cl solution (20 mL) was added followed by 25% aqueous NH₃ solution. The reaction mixture was stirred at 25 °C until the copper salts had dissolved then was extracted with Et₂O (3 x 20 mL). The combined organic phase was washed with brine and dried over Na₂SO₄. Evaporation of the solvents and purification by column chromatography afforded the desired cycloalkenyl iodide.

2.6 Typical procedure for S_N2 substitutions of arylcuprates (TP 6)

A flame-dried round bottom flask equipped with a magnetic stirring bar, an argon inlet and a rubber septum was charged with CuCN (0.11 g, 1.20 mmol) and dry THF (2 mL), was then cooled to 0 °C. Freshly titrated solution of PhMe₂CCH₂Li (0.50 M in Et₂O, 5 mL, 2.40 mmol) was added dropwise to the resulting suspension. The resulting mixture was stirred at 25 °C for 10 min, and then was cooled to 0 °C. A solution of aryl iodide (1.20 mmol) in THF (2 mL) was added to the resulting solution of (PhMe₂CCH₂)₂Cu(CN)Li, and the mixture was stirred at 0 °C until I/Cu-exchange was complete (30 min). The reaction mixture was cooled to –40 °C, and a solution of (1*R*)-2-iodocyclohex-2-en-1-yl acetate (0.27 g, 1.0 mmol) in THF (1.5 mL) was added dropwise. The reaction mixture was stirred at the temperature indicated in each case. A saturated aqueous NH₄Cl solution (20 mL) was added followed by 25% aqueous NH₃ solution (1 mL). The reaction mixture was stirred at 25 °C until the copper salts had dissolved then was extracted with Et₂O (3 x 20 mL). The combined organic phase was washed with brine and dried over Na₂SO₄. Evaporation of the solvents and purification by column chromatography afforded the desired cycloalkenyl iodide.

2.7 Typical procedure for the preparation of chiral ketones bearing α -stereogenic center by the oxidation using (TMSO)₂ (TP 7)

A flame-dried round bottom flask equipped with a magnetic stirring bar, an argon inlet and a rubber septum was charged with a cycloalkenyl iodide (0.50 mmol, 1.0 equiv) and THF (4.0 mL). The reaction mixture was cooled to -78 °C, and then t-BuLi (1.60 M in pentane, 0.63 mL, 1.0 mmol, 2.0 equiv) was added dropwise. The reaction mixture was stirred at -78 °C for 30 min, then (TMSO)₂ (neat, 0.16 mL, 0.75 mmol, 1.50 equiv) was added (Caution: explosion, the reagent must be transferred by using a plastic syringe and a Teflon needle and was added slowly). The reaction mixture was continuously stirred at -78 °C for 30 min, was then poured into water, and extracted with pentane (3 x 25 mL). The combined organic phase was dried over MgSO₄. The solvents were evaporated and the crude product was used in the next step without further purification. A flame-dried round bottom flask equipped with a magnetic stirring bar, an argon inlet and a rubber septum was charged with dry pyridine (0.40 mL) and a HF-pyridine complex (70%) (0.02 mL, 0.50 mmol, 1.0 equiv). A THF (2 mL) solution of the crude silyl enol ether was added dropwise at 25 °C. The reaction mixture was stirred for 30 min at 25 °C, was then poured into water, and extracted with Et₂O (3 x 25 mL). The combined organic phase was washed with brine and dried over MgSO₄. The solvents were evaporated and the crude product was purified indicated in each case to give the desired chiral ketone.

2.8 Typical procedure for the preparation of chiral ketones bearing α -stereogenic center by the oxidation using B(OMe)₃/NaBO₃·4H₂O (TP 8)

A flame-dried round bottom flask equipped with a magnetic stirring bar, an argon inlet and a rubber septum was charged with a cycloalkenyl iodide (0.50 mmol, 1.0 equiv) and THF (4 mL). The reaction mixture was cooled to –78 °C, and then *t*-BuLi (1.60 M in pentane, 0.63 mL, 1.0 mmol, 2.0 equiv) was added dropwise. The reaction mixture was stirred at –78 °C for 30 min, then B(OMe)₃ (neat, 0.14 mL, 1.25 mmol, 2.50 equiv) was added dropwise. The reaction mixture was slowly warmed to 25 °C and stirred for 24 h, then a suspension of NaBO₃·4H₂O (10.0 equiv, 769 mg, 5.0 mmol) in H₂O (6 mL) was added at 25 °C. After stirring at 25 °C for 24 h, the mixture was poured into water, extracted with Et₂O (3 x 25 mL). The combined organic phase was washed with brine and dried over MgSO₄. The solvents were evaporated and the crude product was purified by column chromatography to give the desired chiral ketone.

3. Copper(I)-mediated enantioselective *anti*- S_N 2′ substitution reactions with sterically hindered cyclic allylic alcohol derivatives

2-Iodo-4,4-dimethylcyclohex-2-en-1-one (23)

Prepared according to TP 1 using 4,4-dimethylcyclohex-2-en-1-one (2.64 mL, 20.0 mmol), CH₂Cl₂ (130 mL), PDC (2.26 g, 6.0 mmol) and I_2 (5.08 g, 20.0 mmol). The reaction mixture was stirred at 25 °C for 26 h. Additional I_2 (1.0 g, 3.9 mmol) was added and the reaction mixture was stirred for additional 25 h. The crude product was purified by column chromatography (silica gel, 8% Et₂O:pentane) to afford the product **23** as a pale yellow oil (4.64 g, 93% yield).

The data were in agreement with those reported. 123

¹**H NMR** (CDCl₃, 300 MHz): δ = 7.46 (s, 1H), 2.71-2.63 (m, 2H), 1.96-1.89 (m, 2H), 1.21-1.17 (m, 6H) ppm.

¹³C NMR (CDCl₃, 75 MHz): δ = 192.3, 168.5, 102.2, 38.4, 36.4, 33.7, 27.79, 27.76 ppm. IR (film): 2960 (m), 2927 (m), 2865 (m), 1690 (s), 1584 (m), 1468 (m), 1320 (m), 1144 (m), 802 (m) cm⁻¹.

MS (EI, 70 eV), m/z (%): 250 (M⁺, 55), 235 (6), 222 (9), 207 (6), 123 (100), 95 (13), 80 (20), 67 (23), 55 (9).

(1*R*)-2-Iodo-4,4-dimethylcyclohex-2-en-1-ol (24)

Prepared according to TP 2 using (*S*)-diphenylprolinol (167 mg, 0.66 mmol, 5 mol%), THF (14 mL) and B(OMe)₃ (78 μ L, 0.66 mmol, 5 mol%). The reaction mixture was stirred at 25 °C for 1 h. Then the borane-*N*,*N*-diethylaniline complex (2.35 mL, 13.2 mmol, 1.0 equiv) was

¹²³ Souza, F. E. S.; Sutherland, H. S.; Carlini, R.; Rodrigo, R. J. Org. Chem. **2002**, 67, 6568.

added followed by the slow addition of the solution of 2-iodo-4,4-dimethylcyclohex-2-en-1-one (**23**) (3.30 g, 13.2 mmol) in THF (14 mL) over 1 h. The reaction mixture was continuously stirred for 1 h, then was carefully quenched with MeOH (6 mL). The crude product was purified by column chromatography (silica gel, 20% Et_2O :pentane) to afford the product (*R*)-**24** as a colourless oil (3.01 g, 90% yield).

HPLC (Chiralcel OD-H; heptane:i-PrOH = 98:2, 0.3 mL/min): t_R /min = 27.61 (minor), 33.78 (major); 98% ee.

 $[\alpha]_D^{20} + 41.6 \text{ (c } 0.9, \text{CH}_2\text{Cl}_2)$

¹**H NMR** (CDCl₃, 300 MHz): $\delta = 6.17$ (s, 1H), 4.06 (t, J = 5.2 Hz, 1H), 2.05-1.91 (m, 2H), 1.85-1.74 (m, 1H), 1.62-1.51 (m, 1H), 1.48-1.38 (m, 1H), 0.97 (s, 3H), 0.93 (s, 3H) ppm.

¹³C NMR (CDCl₃, 75 MHz): $\delta = 150.7$, 102.9, 72.4, 37.8, 32.6, 29.23, 29.21, 28.4 ppm.

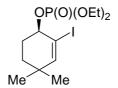
IR (film): 3370 (br), 2956 (s), 2935 (s), 2863 (s), 1043 (s) cm⁻¹.

MS (EI, 70 eV), *m/z* (%): 252 (M⁺, 25), 125 (100), 100 (61), 107 (80), 95 (51), 79 (33), 69 (18), 55 (38).

C₈H₁₃IO HRMS (EI): Calcd.: 252.0011

Found: 252.0038

Diethyl (1R)-2-iodo-4,4-dimethylcyclohex-2-en-1-yl phosphate (26)



N-Methylimidazole (0.95 mL, 12.0 mmol, 2.40 equiv) was added to the solution of (1*R*)-2-iodo-4,4-dimethylcyclohex-2-en-1-ol (**24**) (1.26 g, 5.0 mmol) in dry Et₂O (9 mL). The reaction mixture was cooled to 0 $^{\circ}$ C (ice-bath), and then the diethyl chlorophosphate (1.74 mL, 12.0 mmol, 2.40 equiv) was added dropwise. The ice-bath was removed and the reaction mixture was stirred at 25 $^{\circ}$ C for 16 h, then was quenched with a saturated NaCl solution (20 mL) and extracted with Et₂O (3 x 20 mL). The combined organic phase was dried over Na₂SO₄ anhydrous. The crude product was purified by column chromatography (silica gel, 50% Et₂O:pentane) to afford the product (*R*)-**26** as a colourless oil (1.65 g, 85% yield).

GC (Chiraldex B-PH, 30 mm x 0.25 mm); conditions: 40 °C (2 min), ramp of 20 °C/min to 160 °C (90 min): t_R /min = 65.714 (major), 68.826 (minor); 98% *ee*. $[\alpha]_D^{20} + 27.5$ (c 1.1, CH₂Cl₂)

¹**H NMR** (CDCl₃, 600 MHz): δ = 6.21 (s, 1H), 4.70-4.65 (m, 1H), 4.17-4.05 (m, 2H), 4.05-3.91 (m, 2H), 2.00-1.86 (m, 2H), 1.57-1.47 (m, 1H), 1.40-1.30 (m, 1H), 1.28-1.17 (m, 6H), 0.90 (s, 3H), 0.85 (s, 3H) ppm.

¹³C NMR (CDCl₃, 150 MHz): δ = 153.5, 94.1, 78.2, 64.5, 64.1, 37.5, 31.3, 29.4, 28.5, 27.4, 16.5, 16.4 ppm.

IR (film): 2959 (m), 1275 (s), 1028 (s), 983 (s) cm⁻¹.

MS (EI, 70 eV), *m/z* (%): 261 (100), 155 (45), 127 (41), 107 (78), 99 (62), 91 (45), 79 (22).

 $C_{12}H_{22}IO_4P$ HRMS (EI): Calcd.: 388.0300

Found: 388.0259

 $C_{12}H_{22}IO_4P$ Anal. Calcd.: C 37.13, H 5.71

Found: C 37.14, H 5.73

(1R)-2-Iodo-4,4-dimethylcyclohex-2-en-1-yl 2,3,4,5,6-pentafluorobenzoate (27)

Pyridine (1.30 equiv, 7.80 mmol, 0.60 mL), DMAP (0.10 equiv, 0.60 mmol, 73 mg) and pentafluorobenzoyl chloride (1.30 equiv, 7.80 mmol, 1.10 mL) were added to a solution of (1*R*)-2-iodo-4,4-dimethylcyclohex-2-en-1-ol (**24**) (1.48 g, 5.87 mmol) in dry Et₂O (30 mL) at 25 °C. The reaction mixture was stirred at 25 °C for 2 h, then was quenched with a saturated NH₄Cl solution (20 mL) and extracted with Et₂O (3 x 20 mL). The combined organic phase was washed with brine and dried over Na₂SO₄ anhydrous. The crude product was purified by column chromatography (silica gel, 2% Et₂O:pentane) to afford the product (*R*)-**27** as a white solid (2.52 g, 96% yield).

mp = 51.3-53.2 °C

GC (Chiraldex CB, 25 mm x 0.25 mm); conditions: 60 °C (1 min), ramp of 20 °C/min to 160 °C: t_R/min = 19.878 (major), 20.931 (minor); 98% *ee*.

 $[\alpha]_D^{20} +52.8 \text{ (c } 0.375, \text{CH}_2\text{Cl}_2)$

¹**H NMR** (CDCl₃, 600 MHz): δ = 6.39 (s, 1H), 5.57 (t, J = 4.26 Hz, 1H), 2.17-2.03 (m, 1H), 2.00-1.88 (m, 1H), 1.65-1.43 (m, 2H), 1.00 (s, 3H), 0.97 (s, 3H) ppm.

¹³C NMR (CDCl₃, 150 MHz): δ = 157.3, 153.4, 146.0, 143.9, 142.5, 140.6, 138.3, 135.0, 89.8, 75.4, 36.2, 30.2, 28.2, 25.97, 25.94 ppm.

IR (neat): 1733 (s), 1651 (w), 1498 (s), 1338 (s), 1221 (s), 998 (s), 966 (s), 888 (m), 739 (s) cm⁻¹.

MS (EI, 70 eV), *m/z* (%): 319 (44), 195 (100), 167 (8), 107 (6), 92 (10).

 $C_{15}H_{12}F_5IO_2$

HRMS (EI): Calcd.: 319.0757 [M-I]⁺

Found: 319.0724 [M-I]⁺

(6R)-1-Iodo-5,5-dimethyl-6-pentylcyclohex-1-ene (28a)

Prepared according to TP 4 by using diethyl (1R)-2-iodo-4,4-dimethylcyclohex-2-en-1-yl phosphate (**26**) (194 mg, 0.50 mmol, 1.0 equiv), THF (0.8 mL), a CuCN·2LiCl solution (1.0 M in THF, 0.56 mL, 0.56 mmol, 1.12 equiv), NMP (1.3 mL) and the dipentylzinc solution (4.8 M in THF, 0.23 mL, 1.12 mmol, 2.24 equiv). The reaction mixture was warmed to -10 °C and stirred for 14 h. Purification by column chromatography (silica gel, pentane) afforded the product (R)-**28a** as a colourless oil (122 mg, 80% yield).

GC (Chiraldex B-PH, 30 mm x 0.25 mm); conditions: 125 °C constant: $t_R/min = 19.079$ (minor), 19.965 (major); 97% *ee*.

 $[\alpha]_D^{20}$ +60.2 (c 1.25, CH₂Cl₂)

¹**H NMR** (CDCl₃, 300 MHz): $\delta = 6.12$ (t, J = 3.8 Hz, 1H), 2.05-1.95 (m, 2H), 1.92-1.86 (m, 1H), 1.50-1.38 (m, 3H), 1.38-1.10 (m, 7H), 0.92 (s, 3H), 0.88 (s, 3H), 0.83 (t, J = 6.7 Hz, 3H) ppm.

¹³C NMR (CDCl₃, 75 MHz): δ = 136.3, 106.0, 56.8, 35.5, 32.9, 32.3, 30.8, 29.6, 28.4, 28.0, 27.4, 22.9, 14.5 ppm.

IR (film): 2955 (s), 2929 (s), 2870 (s), 1466 (m), 1385 (w), 1365 (w), 924 (w), 828 (w), 742 (w) cm⁻¹.

MS (EI, 70 eV), m/z (%): 306 (M⁺, 29), 251 (10), 250 (98), 236 (40), 180 (22), 179 (12), 123 (22), 109 (31), 93 (33), 81 (100), 67 (79), 55 (19).

 $C_{13}H_{23}I$ HRMS (EI): Calcd.: 306.0844

Found: 306.0818

Calcd.: C 50.99, H 7.57 $C_{13}H_{23}I$ Anal.

Found: C 51.19, H 7.68

(6R)-1-Iodo-6-isopropyl-5,5-dimethylcyclohex-1-ene (28b)

Prepared according to TP 4 by using diethyl (1R)-2-iodo-4,4-dimethylcyclohex-2-en-1-yl phosphate (26) (388 mg, 1.0 mmol), THF (1.6 mL), the diisopropylzinc solution (5.10 M in THF, 0.44 mL, 2.24 mmol, 2.24 equiv), a CuCN-2LiCl solution (1.0 M in THF, 2.24 mL, 2.24 mmol, 2.24 equiv) and NMP (1.3 mL). The reaction mixture was stirred at -30 °C for 21 h. After purification by column chromatography (silica gel, pentane), the cyclohexenyl iodide (R)-28b was obtained as a colourless oil (265 mg, 95% yield).

The separation of the enantiomers was not possible under a variety of conditions in chiral HPLC or capillary GC. The enantiomeric excess was determined for the corresponding ketone (R)-52i.

 $[\alpha]_D^{20} + 81.7$ (c 0.36, CH₂Cl₂)

¹**H NMR** (CDCl₃, 300 MHz): $\delta = 6.32$ (t, J = 3.6 Hz, 1H), 2.15-1.98 (m, 4H), 1.60-1.40 (m, 1H), 1.20-1.08 (m, 1H), 1.15 (d, J = 7.1 Hz, 3H), 1.00 (d, J = 7.1 Hz, 3H), 0.94 (s, 3H), 0.89 (s, 3H) ppm.

¹³C NMR (CDCl₃, 75 MHz): $\delta = 137.5$, 99.8, 62.0, 37.0, 29.8, 28.9, 28.7, 28.5, 27.7, 25.0, 21.1 ppm.

IR (film): 2956 (s), 2927 (s), 2870 (s), 1463 (s), 1386 (m), 1366 (m), 1325 (w), 1253 (w) cm⁻¹. **MS** (EI, 70 eV), m/z (%): 278 (M⁺, 68), 236 (17), 222 (100), 151 (17), 108 (46), 95 (60), 77 (14), 67 (13).

 $C_{11}H_{19}I$ HRMS (EI): Calcd.: 278.0531

Found: 278.0513

(6R)-6-(But-3-en-1-yl)-1-iodo-5,5-dimethylcyclohex-1-ene (28c)

Prepared according to TP 3 by using freshly prepared 3-butenylzinc iodide⁴⁷ (1.59 M solution in THF, 2.30 mL, 3.60 mmol, 2.40 equiv), TMSCH₂Li (1.0 M in pentane, 3.60 mL, 3.60 mmol, 2.40 equiv), a solution of CuCN-2LiCl (1.0 M solution in THF, 3.60 mL, 3.60 mmol, 2.40 equiv), NMP (2.2 mL) and the solution of diethyl (1R)-2-iodo-4,4-dimethylcyclohex-2en-1-yl phosphate (**26**) (582 mg, 1.50 mmol, 1.0 equiv) in THF (1.5 mL). The reaction mixture was slowly warmed up to 25 °C and stirred for 14 h. Purification by column chromatography (silica gel, pentane) afforded the product (R)-28c as a colourless oil (371 mg, 85% yield).

GC (Chiraldex B-PH, 30 mm x 0.25 mm); conditions: 125 $^{\circ}$ C constant: $t_R/min = 14.418$ (minor), 15.151 (major); 98% *ee*.

 $[\alpha]_D^{20} + 81.2 \text{ (c } 1.20, \text{CH}_2\text{Cl}_2)$

¹**H NMR** (CDCl₃, 300 MHz): $\delta = 6.21$ (t, J = 3.8 Hz, 1H), 5.84-5.70 (m, 1H), 5.02-4.86 (m, 2H), 2.14-1.90 (m, 4H), 1.66-1.36 (m, 3H), 1.22-1.10 (m, 2H), 0.93 (s, 3H), 0.90 (s, 3H) ppm. ¹³**C NMR** (CDCl₃, 75 MHz): $\delta = 139.2$, 136.7, 114.9, 105.3, 56.0, 35.5, 34.1, 31.5, 30.7, 28.4, 27.9, 27.4 ppm.

IR (film): 2954 (s), 2921 (s), 2871 (s), 1640 (m), 1446 (m), 1386 (m), 1366 (m), 1327 (w), 992 (m), 911 (s) cm⁻¹.

MS (EI, 70 eV), *m/z* (%): 249 (3), 248 (32), 236 (20), 193 (8), 163 (43), 121 (11), 107 (46), 91 (47), 79 (100), 66 (47), 55 (16).

C₁₂H₁₉I HRMS (EI): Calcd.: 290.0531

Found: 290.0561

C₁₂H₁₉I Anal. Calcd.: C 49.67, H 6.60

Found: C 49.53, H 6.73

3-[(1R)-2-Iodo-6,6-dimethylcyclohex-2-en-1-yl]propanenitrile (28d)

Prepared according to TP 3 by using freshly prepared 2-cyanoethylzinc iodide⁴⁷ (1.15 M solution in THF, 2.10 mL, 2.40 mmol, 2.40 equiv), TMSCH₂Li (1.0 M in pentane, 2.40 mL, 2.40 mmol, 2.40 equiv), a solution of CuCN·2LiCl (1.0 M solution in THF, 2.40 mL, 2.40 mmol, 2.40 equiv), NMP (1.8 mL) and the solution of diethyl (1*R*)-2-iodo-4,4-dimethylcyclohex-2-en-1-yl phosphate (**26**) (388 mg, 1.0 mmol, 1.0 equiv) in THF (1 mL). The reaction mixture was slowly warmed up to 25 °C and stirred for 40 h. Purification by column chromatography (silica gel, 25% Et₂O:pentane) afforded the product (*R*)-**28d** as a colourless oil (211 mg, 73% yield).

GC (Chiraldex B-PH, 30 mm x 0.25 mm); conditions: 40 °C (2 min), ramp of 20 °C/min to 160 °C: $t_R/min = 34.912$ (minor), 35.911 (major); 95% *ee*. $[\alpha]_D^{20} + 70.4$ (c 1.0, CH₂Cl₂)

¹**H NMR** (CDCl₃, 300 MHz): $\delta = 6.36$ (t, J = 3.4 Hz, 1H), 2.53-2.44 (m, 2H), 2.14-1.78 (m, 5H), 1.50-1.20 (m, 2H), 1.01 (s, 3H), 0.96 (s, 3H) ppm.

¹³C NMR (CDCl₃, 75 MHz): $\delta = 140.0$, 121.5, 102.9, 56.8, 37.0, 32.3, 29.5, 29.3, 29.2, 28.8, 18.9 ppm.

IR (film): 2958 (s), 2922 (s), 2873 (s), 2246 (m), 1732 (w), 1633 (m), 1445 (m), 1427 (m), 1388 (m), 919 (m) cm⁻¹.

MS (EI, 70 eV), *m/z* (%): 289 (M⁺, 1), 261 (2), 233 (8), 162 (100), 146 (9), 132 (7), 121 (31), 106 (70), 91 (28), 79 (59), 65 (16), 53 (13).

C₁₁H₁₆IN HRMS (EI): Calcd.: 289.0327

Found: 289.0304

C₁₁**H**₁₆**IN** Anal. Calcd.: C 45.96, H 5.58, N 4.84

Found: C 45.97, H 5.63, N 4.68

Ethyl 3-[(1R)-2-iodo-6,6-dimethylcyclohex-2-en-1-vl]propanoate (28e)

Prepared according to TP 3 by using freshly prepared 2-carboethoxyethylzinc iodide⁴⁷ (1.64 M solution in THF, 0.80 mL, 1.20 mmol, 2.40 equiv), TMSCH₂Li (1.0 M in pentane, 1.20 mL, 1.20 mmol, 2.40 equiv), a solution of CuCN·2LiCl (1.0 M solution in THF, 1.20 mL, 1.20 mmol, 2.40 equiv), NMP (1 mL) and the solution of diethyl (1R)-2-iodo-4,4-dimethylcyclohex-2-en-1-yl phosphate (**26**) (194 mg, 0.50 mmol, 1.0 equiv) in THF (1 mL). The reaction mixture was slowly warmed up to 25 °C and stirred for 45 h. Purification by column chromatography (silica gel, 10% Et₂O:pentane) afforded the product (R)-**28e** as a colourless oil (134 mg, 81% yield).

GC (Chiraldex B-PH, 30 mm x 0.25 mm); conditions: 40 °C (2 min), ramp of 20 °C/min to 160 °C: $t_R/min = 28.641$ (minor), 29.421 (major); 97% *ee*. $[\alpha]_D^{20} + 62.7$ (c 0.95, CH₂Cl₂)

¹**H NMR** (CDCl₃, 300 MHz): $\delta = 6.17$ (t, J = 3.8 Hz, 1H), 3.99 (q, J = 7.2 Hz, 2H), 2.32-2.22 (m, 2H), 1.98-1.76 (m, 4H), 1.74-1.60 (m, 1H), 1.40-1.26 (m, 1H), 1.16-1.04 (m, 1H), 1.12 (t, J = 7.2 Hz, 3H), 0.85 (s, 3H), 0.82 (s, 3H) ppm.

¹³C NMR (CDCl₃, 75 MHz): δ = 172.1, 135.8, 101.7, 59.0, 53.9, 33.8, 32.4, 28.9, 26.7, 26.2, 25.7, 25.3, 12.9 ppm.

IR (film): 2957 (m), 2922 (m), 2873 (m), 1737 (s), 1446 (m), 1367 (m), 1324 (m), 1253 (m), 1178 (m) cm⁻¹.

MS (EI, 70 eV), *m/z* (%): 291 (5), 248 (4), 209 (100), 163 (38), 121 (47), 107 (16), 93 (22), 79 (22), 55 (6).

 $C_{13}H_{21}IO_2$ HRMS (EI): Calcd.: 337.0665 [M+H]⁺

Found: 337.0644 [M+H]⁺

Ethyl 4-[(1R)-2-iodo-6,6-dimethylcyclohex-2-en-1-yl]butanoate (28f)

Prepared according to TP 3 by using freshly prepared 3-carboethoxypropylzinc iodide⁴⁷ (1.52 M solution in THF, 1.60 mL, 2.40 mmol, 2.40 equiv), TMSCH₂Li (1.0 M in pentane, 2.40 mL, 2.40 mmol, 2.40 equiv), a solution of CuCN·2LiCl (1.0 M solution in THF, 2.40 mL, 2.40 mmol, 2.40 equiv), NMP (1.8 mL) and the solution of diethyl (1*R*)-2-iodo-4,4-dimethylcyclohex-2-en-1-yl phosphate (**26**) (388 mg, 1.0 mmol, 1.0 equiv) in THF (1 mL). The reaction mixture was slowly warmed up to 25 °C and stirred for 48 h. Purification by column chromatography (silica gel, 20% CH₂Cl₂:pentane) afforded the product (*R*)-**28f** as a colourless oil (286 mg, 82% yield).

GC (Chiraldex B-PH, 30 mm x 0.25 mm); conditions: 40 °C (2 min), ramp of 20 °C/min to 160 °C: $t_R/min = 38.837$ (minor), 40.045 (major); 98% *ee*. $[\alpha]_D^{20} + 42.5$ (c 0.80, CH₂Cl₂)

¹**H NMR** (CDCl₃, 300 MHz): δ = 6.19 (t, J = 3.8 Hz, 1H), 4.06 (q, J = 7.2 Hz, 2H), 2.23 (t, J = 7.4 Hz, 2H), 2.08-1.94 (m, 2H), 1.94-1.86 (m, 1H), 1.70-1.34 (m, 5H), 1.22-1.10 (m, 1H), 1.18 (t, J = 7.2 Hz, 3H), 0.91 (s, 3H), 0.89 (s, 3H) ppm.

¹³C NMR (CDCl₃, 75 MHz): δ = 172.5, 135.4, 103.7, 59.2, 55.1, 34.1, 33.8, 30.3, 29.3, 27.0, 26.5, 26.0, 23.7, 13.3 ppm.

IR (film): 2957 (m), 2921 (m), 2872 (m), 1735 (s), 1446 (m), 1368 (m), 1250 (m), 1179 (m), 856 (m) cm⁻¹.

MS (EI, 70 eV), *m/z* (%): 351 [(M+H)⁺, 8], 305 (7), 223 (100), 193 (11), 177 (22), 167 (18), 121 (11), 93 (26), 41 (22).

 $C_{14}H_{23}IO_2$

Anal. Calcd.: C 48.01, H 6.62 Found: C 47.53, H 6.97

3-[(1R)-2-Iodo-6,6-dimethylcyclohex-2-en-1-yl]propyl acetate (28g)

Prepared according to TP 3 by using freshly prepared 3-acetoxypropylzinc iodide 47 (1.59 M solution in THF, 1.50 mL, 2.40 mmol, 2.40 equiv), TMSCH₂Li (1.0 M in pentane, 2.40 mL, 2.40 mmol, 2.40 equiv), a solution of CuCN·2LiCl (1.0 M solution in THF, 2.40 mL, 2.40 mmol, 2.40 equiv), NMP (1.8 mL) and the solution of diethyl (1R)-2-iodo-4,4-dimethylcyclohex-2-en-1-yl phosphate (**26**) (388 mg, 1.0 mmol, 1.0 equiv) in THF (1 mL). The reaction mixture was slowly warmed up to 25 °C and stirred for 46 h. Purification by column chromatography (silica gel, 5% Et₂O:pentane) afforded the product (R)-**28g** as a colourless oil (218 mg, 65% yield).

GC (Chiraldex B-PH, 30 mm x 0.25 mm); conditions: 40 °C (2 min), ramp of 20 °C/min to 160 °C: $t_R/min = 32.538$ (minor), 33.254 (major); 97% *ee*. $[\alpha]_D^{20} + 57.6$ (c 0.75, CH₂Cl₂)

¹**H NMR** (CDCl₃, 300 MHz): $\delta = 6.23$ (t, J = 3.8 Hz, 1H), 4.07-3.93 (m, 2H), 2.06-1.90 (m, 3H), 1.99 (s, 3H), 1.72-1.36 (m, 5H), 1.22-1.12 (m, 1H), 0.93 (s, 3H), 0.90 (s, 3H) ppm.

¹³C NMR (CDCl₃, 75 MHz): δ = 171.5, 137.0, 104.8, 65.1, 56.2, 35.5, 30.7, 28.6, 28.4, 28.3, 28.0, 27.3, 21.4 ppm.

IR (film): 2955 (m), 2920 (m), 2872 (m), 1741 (s), 1449 (w), 1365 (m), 1241 (s), 1043 (m) cm⁻¹.

MS (FAB), m/z (%): 337 [(M+H)⁺, 8], 277 (100), 248 (46), 220 (29), 149 (89).

 $C_{13}H_{21}IO_2$ HRMS (EI): Calcd.: 336.0586

Found: 336.0615

$2-\{2-[(1R)-2-Iodo-6,6-dimethylcyclohex-2-en-1-vl]ethyl\}-1,3-dioxolane (28h)$

Prepared according to TP 3 by using freshly prepared [2-(1,3-dioxolan-2-yl)ethyl]zinc iodide 47 (1.72 M solution in THF, 1.40 mL, 2.40 mmol, 2.40 equiv), TMSCH₂Li (1.0 M in pentane, 2.40 mL, 2.40 mmol, 2.40 equiv), a solution of CuCN-2LiCl (1.0 M solution in THF, 2.40 mL, 2.40 mmol, 2.40 equiv), NMP (1.8 mL) and the solution of diethyl (1*R*)-2-iodo-4,4-dimethylcyclohex-2-en-1-yl phosphate (**26**) (388 mg, 1.0 mmol, 1.0 equiv) in THF (1 mL). The reaction mixture was slowly warmed up to 25 $^{\circ}$ C and stirred for 41 h. Purification by

column chromatography (silica gel, 10% Et₂O:pentane) provided the product (*R*)-**28h** as a colourless oil (303 mg, 90% yield).

GC (Chiraldex B-PH, 30 mm x 0.25 mm); conditions: 40 °C (2 min), ramp of 20 °C/min to 160 °C: $t_R/min = 42.135$ (minor), 43.020 (major); 98% *ee*. $[\alpha]_D^{20} + 63.8$ (c 0.95, CH₂Cl₂)

¹**H NMR** (CDCl₃, 300 MHz): $\delta = 6.23$ (t, J = 3.8 Hz, 1H), 4.78 (t, J = 4.5 Hz, 1H), 3.94-3.88 (m, 2H), 3.82-3.76 (m, 2H), 2.08-1.94 (m, 3H), 1.74-1.62 (m, 3H), 1.61-1.54 (m, 1H), 1.47-1.40 (m, 1H), 1.18-1.14 (m, 1H), 0.93 (s, 3H), 0.91 (s, 3H) ppm.

¹³C NMR (CDCl₃, 75 MHz): $\delta = 137.1$, 105.2, 104.6, 65.28, 65.22, 56.1, 35.5, 33.6, 30.7, 28.6, 28.1, 27.4, 26.2 ppm.

IR (film): 2955 (s), 2873 (s), 1142 (s), 1087 (m), 1038 (s), 943 (m) cm⁻¹.

MS (EI, 70 eV), m/z (%): 335 [(M-H)⁺, 8], 330 (72), 248 (51), 204 (67), 99 (69), 73 (100).

 $C_{13}H_{21}IO_2$ HRMS (EI): Calcd.: 335.0508 [M-H]⁺

Found: 335.0519 [M-H]⁺

C₁₃H₂₁IO₂ Anal. Calcd.: C 46.44, H 6.30

Found: C 46.75, H 6.39

2-{2-[(1R)-2-Iodo-6,6-dimethylcyclohex-2-en-1-vl]ethyl}-2-methyl-1,3-dioxolane (28i)

Prepared according to TP 3 by using freshly prepared [2-(2-methyl-1,3-dioxolan-2-yl)ethyl]zinc iodide⁴⁷ (1.35 M solution in THF, 0.90 mL, 1.20 mmol, 2.40 equiv), TMSCH₂Li (1.0 M in pentane, 1.20 mL, 1.20 mmol, 2.40 equiv), a solution of CuCN·2LiCl (1.0 M solution in THF, 1.20 mL, 1.20 mmol, 2.40 equiv), NMP (1.0 mL) and the solution of diethyl (1R)-2-iodo-4,4-dimethylcyclohex-2-en-1-yl phosphate (**26**) (194 mg, 0.50 mmol, 1.0 equiv) in THF (1 mL). The reaction mixture was slowly warmed up to 25 °C and stirred for 48 h. Purification by column chromatography (silica gel, 10% Et₂O:pentane) provided the product (R)-**28i** as a colourless oil (125 mg, 71% yield).

GC (Chiraldex B-PH, 30 mm x 0.25 mm); conditions: 40 °C (2 min), ramp of 20 °C/min to 160 °C: $t_R/min = 42.098$ (minor), 43.023 (major); 98% *ee*. $[\alpha]_D^{20} + 62.8$ (c 0.58, CH₂Cl₂)

¹**H NMR** (CDCl₃, 300 MHz): $\delta = 6.31$ (t, J = 3.8 Hz, 1H), 4.02-3.92 (m, 4H), 2.18-2.04 (m, 2H), 2.02-1.98 (m, 1H), 1.82-1.58 (m, 4H), 1.56-1.46 (m, 1H), 1.37 (s, 3H), 1.28-1.20 (m, 1H), 1.01 (s, 3H), 0.99 (s, 3H) ppm.

¹³C NMR (CDCl₃, 75 MHz): δ = 136.5, 110.0, 104.6, 64.60, 64.58, 55.9, 38.1, 35.1, 30.4, 28.2, 27.7, 27.0, 25.9, 23.6 ppm.

IR (film): 2955 (s), 2874 (s), 1448 (m), 1376 (m), 1253 (m), 1217 (m), 1138 (m), 1056 (s), 855 (s) cm⁻¹.

MS (EI, 70 eV), m/z (%): 350 (M⁺, 4), 248 (10), 121 (4), 99 (7), 87 (100), 79 (7).

C₁₄H₂₃IO₂ HRMS (EI): Calcd.: 350.0743

Found: 350.0743

 $C_{14}H_{23}IO_2$ Anal. Calcd.: C 48.01, H 6.62

Found: C 48.52, H 6.13

$\{2-[(1R)-2-Iodo-6,6-dimethylcyclohex-2-en-1-yl]ethyl\}$ benzene (28j)

Prepared according to TP 3 by using freshly prepared 2-phenylethylzinc iodide⁴⁷ (1.60 M solution in THF, 1.25 mL, 2.0 mmol, 2.0 equiv), TMSCH₂Li (1.0 M in pentane, 2.0 mL, 2.0 mmol, 2.0 equiv), a solution of CuCN·2LiCl (1.0 M solution in THF, 2.0 mL, 2.0 mmol, 2.0 equiv), NMP (1.8 mL) and the solution of diethyl (1R)-2-iodo-4,4-dimethylcyclohex-2-en-1-ylphosphate (**26**) (388 mg, 1.0 mmol, 1.0 equiv) in THF (2 mL). The reaction mixture was stirred at -30 °C for 41 h. After purification by column chromatography (silica gel, pentane), the product (R)-**28j** was obtained as a colourless oil (323 mg, 95% yield).

GC (Chirasil-Dex CB, 25 mm x 0.25 mm); conditions: 60 °C (1 min), ramp of 20 °C/ min to 160 °C; t_R (min) = 29.682 (minor), 30.429 (major); 98% *ee*. $[\alpha]_D^{20} + 63$ (c 0.38, CH₂Cl₂)

¹**H NMR** (CDCl₃, 300 MHz): δ = 7.28-7.06 (m, 5H), 6.25 (t, J = 3.54 Hz, 1H), 2.72-2.52 (m, 2H), 2.14-1.92 (m, 3H), 1.88-1.66 (m, 2H), 1.52-1.40 (m, 1H), 1.24-1.12 (m, 1H), 0.97 (s, 3H), 0.94 (s, 3H) ppm.

¹³C NMR (CDCl₃, 75 MHz): δ = 143.1, 136.9, 128.8 (2 carbons), 128.7 (2 carbons), 126.2, 105.1, 56.3, 36.2, 35.5, 34.6, 31.0, 28.4, 28.0, 27.4 ppm.

IR (film): 2866 (s), 2916 (s), 1495 (w), 1452 (m), 920 (m) cm⁻¹.

MS (EI, 70 eV), *m/z* (%): 340 (M⁺, 2), 284 (5), 236 (88), 213 (12), 157 (73), 129 (20), 109 (33), 104 (54), 91 (100).

C₁₆H₂₁I HRMS (EI): Calcd.: 340.0688

Found: 340.0692

C₁₆H₂₁I Anal. Calcd.: C 56.48, H 6.22

Found: C 56.19, H 6.10

4-[(1R)-2-Iodo-6,6-dimethylcyclohex-2-en-1-yl]butan-2-one (31)

The mixture of (6R)-6-(but-3-en-1-yl)-1-iodo-5,5-dimethylcyclohexene ((R)-28c) (145 mg, 0.50 mmol), PdCl₂ (46 mg, 0.26 mmol, 0.52 equiv) and CuCl₂ (67 mg, 0.50 mmol, 1.0 equiv) in the solvent mixture of DMF (1.5 mL) and water (0.15 mL) was stirred under an oxygen atmosphere for 48 h at 25 °C. The reaction mixture was diluted with Et₂O (25 mL) and washed with water. The organic phase was dried over an anhydrous Na₂SO₄. The solvents were evaporated. The residual oil was purified by column chromatography (silica gel, 10% Et₂O:pentane) to afford the product (R)-31 as a pale yellow oil (126 mg, 82% yield).

GC (Chiraldex B-PH, 30 mm x 0.25 mm); conditions: 40 °C (2 min), ramp of 20 °C/min to 160 °C: $t_R/min = 23.303$ (minor), 23.736 (major); 98% *ee*. $[\alpha]_D^{20} +71$ (c 0.57, CH₂Cl₂)

¹**H NMR** (CDCl₃, 300 MHz): $\delta = 6.26$ (t, J = 3.9 Hz, 1H), 2.60-2.40 (m, 2H), 2.11 (s, 3H), 2.09-1.80 (m, 4H), 1.71-1.60 (m, 1H), 1.48-1.35 (m, 1H), 1.24-1.14 (m, 1H), 0.94 (s, 3H), 0.89 (s, 3H) ppm.

¹³C NMR (CDCl₃, 75 MHz): δ = 208.9, 137.6, 103.5, 55.5, 43.5, 35.6, 30.7, 30.3, 28.3, 28.0, 27.4, 25.8 ppm.

IR (film): 2956 (m), 2921 (m), 2872 (m), 1716 (s), 1429 (m), 1386 (m), 1161 (m) cm⁻¹.

MS (EI, 70 eV), *m/z* (%): 248 (20), 233 (8), 179 (100), 161 (10), 121 (45), 105 (16), 93 (34), 79 (23), 65 (8), 55 (8).

C₁₂H₁₉IO Anal. Calcd.: C 47.07, H 6.25

Found: C 47.16, H 6.42

4-[(1R)-2,6,6-Trimethylcyclohex-2-en-1-yl]butan-2-one [(R)-dihydro- α -ionone; 32]

ZnCl₂ (136 mg, 1.0 mmol) was dried by gentle heating under high vacuum. After cooling to 25 °C under an argon atmosphere, the resulting solid was dissolved in THF (0.5 mL). The resulting mixture was treated with MeLi (1.40 M in Et₂O, 0.70 mL, 1.0 mmol). After stirring at 25 °C for 15 min, the resulting solution was transferred to a flame-dried round bottom flask which was charged with the mixture of (*R*)-31 (100 mg, 0.33 mmol), Pd(dba)₂ (9 mg, 17 μmol, 5 mol%), and dppf (9 mg, 17 μmol, 5 mol%) in THF (1 mL). The reaction mixture was stirred at 25 °C for 24 h, then was diluted with Et₂O (25 mL) and washed with water. The organic phase was dried over an anhydrous Na₂SO₄. The solvents were evaporated. The residual oil was purified by column chromatography (silica gel, 10% Et₂O:pentane) to afford the product (*R*)-32 as a pale yellow oil (44 mg, 70% yield).

GC (Chiraldex B-PH, 30 mm x 0.25 mm); conditions: 100 °C constant: $t_R/min = 41.143$ (minor), 45.071 (major); 98% *ee*.

 $[\alpha]_D^{20}$ +149 (c 0.55, EtOH)

¹**H NMR** (CDCl₃, 300 MHz): δ = 5.27 (br, s, 1H), 2.44-2.34 (m, 2H), 2.06 (s, 3H), 1.94-1.84 (m, 2H), 1.76-1.62 (m, 1H), 1.62-1.45 (m, 4H), 1.43-1.27 (m, 2H), 1.12-1.01 (m, 1H), 0.84 (s, 3H), 0.89 (s, 3H) ppm.

¹³C NMR (CDCl₃, 75 MHz): δ = 209.5, 135.9, 121.4, 89.2, 48.8, 44.1, 32.9, 31.9, 30.3, 28.0, 24.8, 23.9, 23.3 ppm.

IR (film): 2957 (s), 2917 (s), 2870 (s), 1716 (s), 1449 (m), 1363 (s), 1160 (m) cm⁻¹.

MS (EI, 70 eV), *m/z* (%): 194 (M⁺, 1), 176 (18), 161 (6), 136 (84), 121 (100), 107 (23), 95 (97), 81 (44), 67 (20), 55 (18).

C₁₃H₂₂O HRMS (EI): Calcd.: 194.1671

Found: 194.1654

Ethyl 3-[(1R)-2,6,6-trimethylcyclohex-2-en-1-yl]propanoate (33)

A flame-dried round bottom flask equipped with a magnetic stirring bar, an argon inlet and a rubber septum was charged with ethyl 3-[(1R)-2-iodo-6,6-dimethylcyclohex-2-en-1-yl] propanoate ((R)-28e) (347 mg, 1.03 mmol), Pd(dba)₂ (30 mg, 0.05 mmol, 5 mol%), dppf (28 mg, 0.05 mmol, 5 mol%) and THF (2 mL). Me₂Zn (2.0 M in toluene, 1.50 mL, 3.10 mmol, 3.0 equiv) was added dropwise to the resulting suspension. The resulting mixture was stirred at 25 °C for 26 h. The reaction mixture was quenched by the dropwise addition of a saturated NH₄Cl solution. The mixture was extracted with Et₂O (3 x 25 mL). The combined organic phase was washed with water, dried over an anhydrous Na₂SO₄. The solvents were evaporated. The residual oil was purified by column chromatography (silica gel, 5% Et₂O:pentane) to afford ethyl 3-[(1R)-2,6,6-trimethylcyclohex-2-en-1-yl]propanoate 124 (33) as a pale yellow oil (186 mg, 81% yield).

¹**H NMR** (CDCl₃, 300 MHz): $\delta = 5.26$ (br, s, 1H), 4.04 (q, J = 7.2 Hz, 2H), 2.26 (t, J = 8.0 Hz, 2H), 1.94-1.84 (m, 2H), 1.80-1.66 (m, 1H), 1.65-1.43 (m, 4H), 1.44-1.26 (m, 2H), 1.18 (t, J = 7.2 Hz, 3H), 1.11-0.99 (m, 1H), 0.85 (s, 3H), 0.80 (s, 3H) ppm.

¹³C NMR (CDCl₃, 75 MHz): δ = 174.4, 136.0, 121.4, 60.6, 48.9, 34.9, 33.0, 31.9, 28.0, 27.9, 26.2, 23.8, 23.3, 14.6 ppm.

IR (film): 2959 (m), 2871 (m), 1737 (s), 1448 (m), 1375 (m), 1256 (m), 1180 (m), 1158 (m) cm⁻¹.

MS (EI, 70 eV), 224 (M⁺, 38), 209 (61), 179 (17), 168 (100), 163 (26), 136 (21), 121 (61), 107 (19), 94 (84), 81 (45).

3-[(1*R*)-2,6,6-Trimethylcyclohex-2-en-1-yl]propanal (34)

A solution of LiAlH₄ (1.0 M in Et₂O, 1.41 mL, 1.41 mmol, 2.0 equiv) was added dropwise to the solution of ethyl 3-[(1R)-2.6.6-trimethylcyclohex-2-en-1-yllpropanoate (33) (160 mg. 0.71 mmol) in dry Et₂O (2.5 mL) at 0 °C. The reaction mixture was vigorously stirred for 10 min, then was carefully quenched with Na₂SO₄·10H₂O. The precipitate was removed by filtration, and the filtrate was concentrated to afford the corresponding alcohol as a colourless oil. A solution of DMSO (0.11 mL) in CH₂Cl₂ (0.40 mL) was added dropwise to a stirred solution of oxalyl chloride (0.07 mL, 0.82 mmol) in CH₂Cl₂ (2.6 mL) under a nitrogen atmosphere at -60 °C. After stirring for 5 min, a solution of the alcohol obtained as described above in the solvent mixture of CH₂Cl₂:DMSO (3:1, 1.0 mL) was added dropwise. The reaction mixture was stirred for additional 20 min, then dry Et₃N (0.50 mL, 3.56 mmol) was added at -60 °C and the stirring was continued for additional 10 min. The reaction mixture was warmed to 25 °C, and water was added. The organic layer was separated, and the aqueous phase was further extracted with Et₂O (3 x 25 mL). The combined organic phase was washed with water, dried over an anhydrous Na₂SO₄. The solvents were evaporated. The residual oil was purified by column chromatography (silica gel, 5% Et₂O:pentane) to afford the product (R)-34 as a colourless oil (117 mg, 91% yield).

¹**H NMR** (CDCl₃, 200 MHz): δ = 9.74 (t, J = 1.8 Hz, 1H), 5.35 (br, s, 1H), 2.53-2.41 (m, 2H), 2.04-1.90 (m, 2H), 1.90-1.30 (m, 7H), 1.22-1.06 (m, 1H), 0.92 (s, 3H), 0.87 (s, 3H) ppm. **IR** (film): 2955 (s), 2917 (s), 2870 (m), 1727 (s), 1450 (w) cm⁻¹.

¹²⁴ Fernandez-Mateos, A.; CoCa, G. P.; Gonzalez, R. R.; Hernandez, C. T. J. Org. Chem. **1996**, 61, 9097.

MS (EI, 70 eV), *m/z* (%): 180 (M⁺, 4), 165 (2), 147 (8), 136 (100), 121 (62), 109 (19), 93 (48), 81 (90), 68 (42), 55 (31).

 $C_{12}H_{20}O$ HRMS (EI): Calcd.: 180.1514

Found: 180.1519

(2E)-3-[(1R)-2,6,6-Trimethylcyclohex-2-en-1-yl]acrylaldehyde

Phenylselenyl chloride (107 mg, 0.56 mmol, 1.30 equiv) and potassium tert-butoxide (71 mg, 0.63 mmol) were added to the solution of the aldehyde (R)-34 (75 mg, 0.42 mmol) in THF (5 mL) at -78 °C. The reaction mixture was stirred at -78 °C under a nitrogen atmosphere for 1 h. Additional potassium *tert*-butoxide (71 mg, 0.63 mmol) was added at -78 °C, and the reaction mixture was stirred at -78 °C for additional 2 h. Additional potassium tert-butoxide (141 mg, 1.26 mmol) was added at -78 °C, and the mixture was stirred at -78 °C for additional 2 h. The reaction mixture was poured into a saturated NH₄Cl solution and extracted with Et₂O (3 x 20 mL). The combined organic layer was washed with brine, dried over an anhydrous Na₂SO₄. The solvents were evaporated. The residual oil was purified by column chromatography (silica gel, 5% Et₂O:pentane) to give a selenylated compound as a pale yellow oil. A hydrogen peroxide solution (30% solution in water, 0.05 mL) was added to the solution of the resulting selenylated compound obtained as described above in CH₂Cl₂ (4 mL). The reaction mixture was stirred at 25 °C for 20 min, then was treated with a saturated NaHCO₃ solution, extracted with Et₂O (3 x 25 mL). The combined organic phase was dried over an anhydrous MgSO₄. Purification by column chromatography (silica gel, 15% Et₂O:pentane) afforded (2E)-3-[(1R)-2,6,6-trimethylcyclohex-2-en-1-yl]acrylaldehyde as a pale yellow oil (51 mg, 70% yield).

¹**H NMR** (CDCl₃, 300 MHz): δ = 9.46 (d, J = 7.9 Hz, 1H), 6.61 (dd, J = 15.5, 9.7 Hz, 1H), 6.04 (dd, J = 15,5, 7.9 Hz, 1H), 5.47 (br, s, 1H), 2.36 (d, J = 9.7 Hz, 1 H), 2.04-1.95 (m, 2H), 1.53-1.48 (m, 3H), 1.46-1.33 (m, 1H), 1.24-1.13 (m, 1H), 0.88 (s, 3H), 0.81 (s, 3H) ppm. ¹³**C NMR** (CDCl₃, 75 MHz): δ = 194.2, 159.8, 134.4, 131.9, 123.5, 54.9, 33.0, 31.5, 28.2, 27.1, 23.4, 23.1 ppm.

IR (film): 2959 (m), 2918 (m), 1693 (s), 1450 (w), 1122 (m) cm⁻¹.

MS (EI, 70 eV), *m/z* (%): 178 (M⁺, 22), 163 (13), 122 (70), 107 (100), 93 (64), 79 (51), 65 (9), 53 (10).

C₁₂H₁₈O HRMS (EI): Calcd.: 178.1358

Found: 178.1377

(3E)-4-[(1R)-2,6,6-Trimethylcyclohex-2-en-1-yl]but-3-en-2-one (α -ionone; 35)

MeMgCl (2.95 M in THF, 0.12 mL) was added to a solution of (2E)-3-[(1R)-2,6,6-trimethylcyclohex-2-en-1-yl]acrylaldehyde obtained as described above (51 mg, 0.29 mmol) in THF (3 mL) at 0 °C. The reaction mixture was stirred at 0 °C for 15 min under a nitrogen

atmosphere, then was poured into a saturated NH₄Cl solution, extracted with Et₂O (3 x 20 mL). The combined organic phase was dried over an anhydrous Na₂SO₄. The solvents were evaporated to give the corresponding alcohol as colourless oil. Pyridinium dichromate (PDC) (219 mg, 0.58 mmol) and Celite (219 mg) were added to a solution of the resulting alcohol obtained as described above in DMF (3 mL). The reaction mixture was stirred at 25 $^{\circ}$ C for 16 h under a nitrogen atmosphere. The reaction mixture was filtered. The solvents were evaporated then the crude material was purified by column chromatography (silica gel, 15% Et₂O:pentane) to give the product (*R*)-35 as a colourless oil (48 mg, 87% yield).

GC (Chiraldex B-PH, 30 mm x 0.25 mm); conditions: 100 °C constant: $t_R/min = 46.128$ (minor), 50.609 (major); 97% *ee*.

 $[\alpha]_D^{20}$ +43 (c 0.75, CHCl₃)

¹**H NMR** (CDCl₃, 400 MHz): $\delta = 6.61$ (dd, J = 15.9, 6.1 Hz, 1H), 6.04 (d, J = 15.9 Hz, 1H), 5.49 (br, s, 1H), 2.32-2.23 (m, 1H), 2.25 (s, 3H), 2.08-2.00 (m, 2H), 1.58-1.54 (m, 3H), 1.50-1.40 (m, 1H), 1.26-1.18 (m, 1H), 0.92 (s, 3H), 0.85 (s, 3H) ppm.

¹³C NMR (CDCl₃, 100 MHz): δ = 198.4, 149.0, 132.3, 131.9, 122.7, 54.3, 32.5, 31.2, 27.8, 26.9, 26.8, 23.0, 22.8 ppm.

IR (film): 2958 (m), 2918 (m), 2867 (m), 1697 (m), 1676 (s), 1620 (m), 1436 (m), 1364 (m), 1252 (s), 988 (m) cm⁻¹.

MS (EI, 70 eV), *m/z* (%): 192 (M⁺, 21), 177 (10), 136 (44), 121 (100), 109 (19), 93 (60), 77 (20).

 $C_{13}H_{20}O$ HRMS (EI): Calcd.: 192.1514

Found: 192.1512

4. Copper(I)-mediated stereoselective $\it{anti-S}_N2$ substitution reactions and their convertions

Ethyl 4-[(1R)-2-hex-1-yn-1-ylcyclohex-2-en-1-yl]benzoate (37)

A flame-dried round bottom flask equipped with a magnetic stirring bar, an argon inlet and a rubber septum was charged with PdCl₂(PPh₃)₂ (35 mg, 0.05 mmol), CuI (10 mg, 0.05 mmol) and THF (2 mL). A solution of ethyl 4-[(1R)-2-iodocyclohex-2-en-1-yl]benzoate (**36**) (335 mg, 1.20 mmol, 95% *ee*) in THF (2 mL) was added dropwise to the resulting mixture. The reaction mixture was stirred at 25 °C for 5 min, then dry Et₃N (304 mg, 3.0 mmol) and hex-1-yne (90 mg, 1.10 mmol) were added consecutively. The resulting yellow solution was stirred at 25 °C for 25 h. The reaction mixture was quenched with a saturated aqueous NH₄Cl solution (20 mL) and extracted with Et₂O (3 x 20 mL). The combined organic phase was washed with brine and dried over Na₂SO₄. Evaporation of the solvents and the purification by column chromatography (silica gel, Et₂O:pentane, 80:1) afforded the product (R)-**37** as a colourless oil (205 mg, 70% yield).

$$[\alpha]_D^{20} + 1.4 (c 0.7, CH_2Cl_2)$$

¹**H NMR** (CDCl₃, 300 MHz): δ = 7.92-7.86 (m, 2H), 7.24-7.18 (m, 2H), 6.22-6.17 (m, 1H), 4.30 (q, J = 7.1 Hz, 2H), 3.46-3.40 (m, 1H), 2.16-2.08 (m, 2H), 2.04-1.88 (m, 3H), 1.64-1.40 (m, 4H), 1.36-1.24 (m, 2H), 1.22-1.10 (m, 2H), 1.10-0.96 (m, 2H), 0.67 (t, J = 7.2 Hz, 3H) ppm.

ppm. ¹³C NMR (CDCl₃, 75 MHz): δ = 167.1, 150.8, 135.7, 129.7 (2 carbons), 128.7 (2 carbons), 123.2, 89.5, 81.9, 61.1, 45.8, 32.4, 31.1, 28.7, 26.1, 22.0, 19.5, 19.2, 14.7, 13.9 ppm. IR (film): 2933 (m), 1719 (s), 1610 (m), 1275 (s), 1178 (m), 1102 (m), 1022 (m) cm⁻¹. MS (EI, 70 eV), m/z (%): 310 (M⁺, 100), 295 (7), 281 (23), 265 (44), 253 (19), 237 (42), 225 (12), 209 (12), 195 (43), 181 (51), 165 (72), 152 (33), 134 (28), 119 (29), 115 (29), 103 (35),

 $C_{21}H_{26}O_2$ HRMS (EI): Calcd.: 310.1933

Found: 310.1946

Ethyl phenyl 4,4'-(1R)-cyclohex-2-ene-1,2-diyldibenzoate (38)

A flame-dried round bottom flask equipped with a magnetic stirring bar, an argon inlet and a rubber septum was charged with benzoic acid 4-iodo phenyl ester (243 mg, 0.75 mmol) and THF (1 mL), and cooled to -20 °C. *i*-PrMgCl (1.45 M in THF, 0.8 mL) was added dropwise, and the resulting mixture was stirred at -20 °C for 30 min. A solution of ZnBr₂ (1.5 M in THF, 1.5 mL) was added dropwise to the resulting mixture. After stirring at -20 °C for 15 min, the reaction mixture was warmed up to 25 °C and stirred for 30 min, and then was cannulated to the flame-dried round bottom flask which was charged with Pd(dba)₂ (14 mg, 5 mol%), dppf (14 mg, 5 mol%), ethyl 4-[(1R)-(2-iodocyclohex-2-en-1-yl)] benzoate (**36**) (178 mg, 0.50 mmol, 95% *ee*) and THF (3 mL). The reaction mixture was stirred at 25 °C for 16 h, then was quenched with a saturated aqueous NH₄Cl solution (20 mL) and extracted with Et₂O (3 x 20 mL). The combined organic phase was washed with brine and dried over Na₂SO₄ anhydrous. Evaporation of the solvents and the purification by column chromatography (silica gel, 10% Et₂O:pentane) afforded the product (*R*)-**38** as a white solid (160 mg, 75% yield).

 $mp = 128 \, ^{\circ}C$ [α]_D²⁰-95 (c 0.6, CH₂Cl₂)

91 (41), 77 (17).

¹**H NMR** (CDCl₃, 300 MHz): δ = 8.10-8.04 (m, 2H), 7.88-7.82 (m, 2H), 7.58-7.50 (m, 1H), 7.44-7.36 (m, 1H), 7.24-7.18 (m, 4H), 6.98-6.92 (m, 2H), 6.38-6.32 (m, 1H), 4.26 (q, *J* = 7.1 Hz, 2H), 4.02-3.94 (m, 2H), 2.32-2.20 (m, 2H), 2.12-1.98 (m, 1H), 1.82-1.70 (m, 1H), 1.58-1.42 (m, 2H), 1.28 (t, *J* = 7.1 Hz, 3H) ppm.

¹³C NMR (CDCl₃, 75 MHz): δ = 167.0, 165.5, 150.9, 149.9, 139.7, 137.0, 133.9 (2 carbons), 130.5 (2 carbons), 129.9 (2 carbons), 129.0 (2 carbons), 128.9 (2 carbons), 128.7 (2 carbons), 127.2 (2 carbons), 121.6 (2 carbons), 61.1, 43.2, 32.9, 26.4, 17.9, 14.7 ppm.

IR (film): 2934 (m), 1731 (s), 1720 (s), 1609 (m), 1506 (m), 1275 (s), 1205 (s), 1173 (s), 1102 (m), 1082 (m), 1065 (m), 1024 (m), 741 (s) cm⁻¹.

MS (EI, 70 eV), m/z (%): 426 (M⁺, 5), 115 (2), 106 (8), 105 (100), 78 (2), 77 (19), 51 (2).

C₂₈H₂₆O₄ HRMS (EI): Calcd.: 426.1831

Found: 426.1812

C₂₈H₂₆O₄ Anal: Calcd.: C 78.85, H 6.14

Found: C 78.59, H 6.25

Ethyl 4-[(1S)-2-butylcyclohex-2-en-1-yl]benzoate (39)

A solution of iodobutane (0.64 g, 3.50 mmol) in THF (1.5 mL) was added to the zinc foil (690 mg, 10.0 mmol) previously activated with 1,2-dibromoethane (79 μ L) and TMSCl (49 μ L) in THF (1 mL). The reaction mixture was heated at 40 °C for 4 h. GC–analysis of a hydrolyzed reaction aliquot showed the complete formation of the zinc reagent. A flame-dried round bottom flask was charged with Pd(dba)₂ (14 mg, 0.03 mmol), dppf (14 mg, 0.03 mmol) and THF (1 mL). Then the solution of ethyl 4 [(1R)-(2-iodocyclohex-2-en-1-yl) benzoate (**36**) (0.18 mg, 0.50 mmol, 95% *ee*) in THF (2 mL) was added dropwise followed by the addition of freshly prepared butylzinc iodide obtained as described above (1.40 M in THF, 1.5 mL). The reaction mixture was heated at 67 °C for 12 h. After cooling to 25 °C, the reaction mixture was quenched with a saturated aqueous NH₄Cl solution (20 mL) and extracted with Et₂O (3 x 20 mL). The combined organic phase was washed with brine and dried over Na₂SO₄ anhydrous. Evaporation of the solvents and the purification by column chromatography (silica gel, pentane:Et₂O = 100:2) afforded the product (S)-**39** as a colourless oil (99 mg, 69% yield).

 $[\alpha]_D^{20}$ –74 (c 1.25, CH₂Cl₂)

¹**H NMR** (CDCl₃, 300 MHz): δ = 7.92-7.86 (m, 2H), 7.20-7.14 (m, 2H), 5.66-5.62 (m, 1H), 4.29 (q, J = 6.9 Hz, 2H), 3.36-3.28 (m, 1H), 2.08-1.96 (m, 2H), 1.94-1.82 (m, 1H), 1.80-1.00 (m, 12H), 0.74 (t, J = 6.9 Hz, 3H) ppm.

¹³C NMR (CDCl₃, 75 MHz): δ = 165.7, 150.2, 137.0, 128.4 (2 carbons), 127.5 (2 carbons), 127.2, 123.0, 59.7, 43.1, 34.6, 31.7, 28.9, 24.4, 21.4, 17.8, 13.4, 13.0 ppm.

IR (film): 2930 (m), 1720 (s), 1609 (m), 1276 (s), 1177 (m), 1102 (s), 1023 (m).

MS (EI, 70 eV), *m/z* (%): 286 (M⁺, 100), 241 (34), 229 (91), 216 (24), 215 (24), 201 (12), 171 (39), 157 (31), 141 (32), 129 (60), 115 (28), 91 (24), 77 (14).

C₁₉H₂₆O₂ HRMS (EI): Calcd.: 286.1933 Found: 286.1915

Diethyl (1S)-2-iodocyclopent-2-en-1-yl phosphate (44)

N-Methylimidazole (0.74 mL, 9.36 mmol, 2.0 equiv) was added to the solution of (1*S*)-2-iodocyclopent-2-en-1-ol (983 mg, 4.68 mmol) in dry CH_2Cl_2 (10 mL). The reaction mixture was cooled to 0 °C, and then chloro diethylphosphate (0.75 mL, 5.15 mmol, 1.10 equiv) was

added dropwise. The reaction mixture was stirred at 25 $^{\circ}$ C for 6 h, then was poured into the pH 7 buffer, extracted with CH₂Cl₂ (3 x 20 mL), and dried over Na₂SO₄ anhydrous. After the evaporation of the solvents, the crude product was purified by column chromatography (Alumina grade III, Et₂O, 0.1% Et₃N) to afford the product (S)-**44** as a colourless oil (1.48 g, 91% yield).

HPLC (Chiralcel OJ, heptane:*i*-PrOH = 99:1, 0.6 mL/min); t_R (min) = 30.296 (major), 38.945 (minor); 95% *ee*.

 $[\alpha]_{D}^{20}$ -4.7 (c 1.4, CH₂Cl₂)

¹**H NMR** (CDCl₃, 300 MHz): $\delta = 6.45$ -6.40 (m, 1H), 5.30-5.25 (m, 1H), 4.24-4.08 (m, 4H), 2.60-2.48 (m, 1H), 2.43-2.26 (m, 2H), 2.17-2.06 (m, 1H), 1.39-1.31 (m, 6H) ppm.

¹³C NMR (CDCl₃, 75 MHz): $\delta = 146.4$, 93.9, 88.2, 64.5, 64.3, 33.3, 31.2, 16.6, 16.5 ppm.

IR (neat): 2983 (m), 2932 (w), 1443 (w), 1393 (w), 1265 (s), 1165 (m), 1027 (s), 989 (s), 818 (m), 571 (w) cm⁻¹.

MS (EI, 70 eV), *m/z* (%): 219 (M⁺-I, 100), 209 (6), 194 (14), 192 (51), 163 (51), 155 (28), 138 (3), 127 (24), 111 (5), 99 (37), 83 (20), 66 (22), 65 (45).

C₉H₁₆IO₄P HRMS (EI): Calcd.: 344.9753 [M-H]⁺

Found: 344.9747 [M-H]⁺

(1S)-2-Iodocyclohex-2-en-1-ol



Prepared according to TP 2 using (R)-diphenylprolinol (127 mg, 0.50 mmol, 5 mol%), THF (10 mL), B(OMe)₃ (60 μ L, 0.50 mmol, 5 mol%), borane-N,N-diethylaniline complex (1.78 mL, 10.0 mmol, 1.0 equiv) and 2-iodocyclohex-2-en-1-one (2.22 g, 10.0 mmol) in THF (10 mL). The reaction mixture was continuously stirred for 1 h then was carefully quenched with MeOH (7 mL). The crude product was purified by column chromatography (silica gel, 25% Et₂O:pentane) to afford (1S)-2-iodocyclohex-2-en-1-ol as a colourless oil (1.94 g, 87% yield).

¹**H NMR** (CDCl₃, 300 MHz): $\delta = 6.44$ (t, J = 4.09 Hz, 1H), 4.13 (t, J = 4.92 Hz, 1H), 2.20-1.53 (m, 7H) ppm.

¹³C NMR (CDCl₃, 75 MHz): $\delta = 141.4, 104.0, 72.5, 32.3, 29.8, 18.1 ppm.$

IR (film): 3369 (br), 2939 (s), 2862 (m), 1426 (m), 1329 (m), 1078 (m), 1051 (s), 971 (s) cm⁻¹. **MS** (EI, 70 eV), m/z (%): 224 (M⁺, 36), 206 (4), 196 (17), 127 (10), 97 (100), 79 (21), 67 (13), 55 (15).

C₆H₉IO HRMS (EI): Calcd.: 223.9698

Found: 223.9711

C₆H₉IO Anal: Calcd.: C 32.17, H 4.05

Found: C 32.06, H 3.90

(1S)-2-Iodocyclohex-2-en-1-yl 2,3,4,5,6-pentafluorobenzoate (45)



Pyridine (1.30 equiv, 10.4 mmol, 0.84 mL), DMAP (0.10 equiv, 0.80 mmol, 98 mg) and pentafluorobenzoyl chloride (1.30 equiv, 10.4 mmol, 1.50 mL) were added to the solution of (1*S*)-2-iodocyclohex-2-en-1-ol (1.79 g, 7.98 mmol) in dry Et₂O (40 mL) at 25 °C. The reaction mixture was stirred at 25 °C for 16 h, and then was quenched with a saturated NH₄Cl solution (20 mL) and extracted with Et₂O (3 x 20 mL). The combined organic phase was washed with brine and dried over Na₂SO₄ anhydrous. The crude product was purified by column chromatography (silica gel, 5% Et₂O:pentane) to afford the product (*S*)-45 as a colourless oil (3.27 g, 98% yield).

HPLC (Chiralcel OD-H, heptane:i-PrOH = 98:2, 0.2 mL/min); t_R (min) = 30.3 (minor), 33.1 (major); 98% ee.

 $[\alpha]_D^{20}$ -57 (c 1.4, CH₂Cl₂)

¹**H NMR** (CDCl₃, 300 MHz): δ = 6.65 (dd, J = 4.4, 3.5 Hz, 1H), 5.65-5.55 (m, 1H), 2.22-2.10 (m, 2H), 2.05-1.92 (m, 2H), 1.73-1.64 (m, 2H) ppm.

¹³C NMR (CDCl₃, 75 MHz): δ = 158.3, 147.0, 145.1, 145.0, 143.6, 141.4, 139.4, 135.9, 92.3, 76.5, 29.9, 29.1, 16.8 ppm.

IR (neat): 2949 (m), 1738 (s), 1652 (s), 1525 (s), 1504 (s), 1425 (m), 1341 (s), 1225 (s), 1102 (m), 998 (s) cm⁻¹.

MS (EI, 70 eV), *m/z* (%): 292 (M⁺-I, 12), 291 (90), 247 (5), 206 (4), 196 (22), 195 (100), 167 (31), 148 (3), 117 (15), 80 (8), 79 (31), 77 (17).

 $C_{13}H_8F_5IO_2$

Anal:

Calcd.: C 37.35, H 1.93 Found: C 37.40, H 1.93

2-Iodocyclohept-2-enone

The solution of I_2 (21.3 g, 4.20 equiv, 84.0 mmol) in the solvent mixture of pyridine:CCl₄ (1:1, 84 mL) was added dropwise to the solution of cyclohept-2-en-1-one (2.20 mL, 20.0 mmol) in the solvent mixture of pyridine:CCl₄ (1:1, 84 mL) at 0 °C under a nitrogen atmosphere. The reaction mixture was warmed to 25 °C and stirred for 48 h. The reaction mixture was diluted in Et₂O (200 mL), washed with H₂O (100 mL), 1 M HCl (2 x 40 mL), H₂O (40 mL), a saturated Na₂S₂O₃ and dried over MgSO₄ anhydrous. Purification by column chromatography (silica gel, 20% Et₂O:pentane) provided 2-iodocyclohept-2-enone as a yellow oil (2.42 g, 51% yield).

The analytical data were in agreement with those reported. 125

¹**H NMR** (CDCl₃, 300 MHz): δ = 7.60 (t, J = 6.41 Hz, 1H), 2.80-2.64 (m, 2H), 2.50-2.32 (m, 2H), 1.90-1.74 (m, 4H) ppm.

MS (EI, 70 eV), m/z (%): 236 (M⁺, 100), 207 (21).

(1S)-2-Iodocyclohep-2-ten-1-ol

¹²⁵ Mayasundari, A.; Young, D. G. J. Tetrahedron Lett. **2001**, 42, 203.

Prepared according to TP 2 using (R)-diphenylprolinol (63 mg, 0.25 mmol, 5 mol%), THF (5 mL), B(OMe)₃ (0.03 mL, 0.25 mmol, 5 mol%), borane-N,N-diethylaniline complex (0.89 mL, 5.0 mmol, 1.0 equiv) and 2-iodocyclohept-2-en-1-one (1.18 g, 5.0 mmol) in THF (5 mL). The reaction mixture was continuously stirred for 1 h, and then was carefully quenched with MeOH (2 mL). The crude product was purified by column chromatography (silica gel, 10% Et₂O:pentane) to afford (1S)-2-iodocyclohept-2-en-1-ol as a pale yellow oil (610 mg, 51% yield).

GC (Chirasil-Dex CB, 25 mm x 0.25 mm); conditions: 60 °C (1 min), ramp of 2 °C/min to 160 °C: $t_R/min = 40.879$ (minor), 41.100 (major); 99% *ee*. $[\alpha]_D^{20} - 51$ (c 0.24, CH₂Cl₂)

¹**H NMR** (CDCl₃, 300 MHz): $\delta = 6.61-6.55$ (m, 1H), 4.31-4.25 (m, 1H), 2.20-1.40 (m, 9H) ppm.

ppm. 13 C NMR (CDCl₃, 75 MHz): $\delta = 142.9, 110.4, 77.3, 33.1, 30.8, 26.0, 24.7 ppm.$

IR (film): 3369 (br), 2939 (s), 2862 (m), 1426 (m), 1329 (m), 1078 (m), 1051 (s), 971 (s) cm⁻¹. **MS** (EI, 70 eV), m/z (%): 238 (M⁺, 27), 220 (54), 196 (5), 127 (9), 111 (51), 93 (66), 77 (41), 67 (49), 55 (100).

C₇H₁₁IO HRMS (EI): Calcd.: 237.9855

Found: 237.9860

(1S)-2-Iodocyclohept-2-en-1-yl 2,3,4,5,6-pentafluorobenzoate (46)



Pyridine (1.30 equiv, 0.26 mL, 3.25 mmol), DMAP (0.10 equiv, 30 mg, 0.25 mmol) and pentafluorobenzoyl chloride (1.30 equiv, 0.47 mL, 3.25 mmol) were added to the solution of (1*S*)-2-iodocyclohept-2-en-1-ol (595 mg, 2.50 mmol) in dry Et₂O (13 mL) at 25 °C. The resulting suspension was stirred at 25 °C for 16 h. The reaction mixture was poured into a saturated NH₄Cl solution (20 mL), extracted with Et₂O (3 x 20 mL). The combined organic phase was washed with brine and dried over Na₂SO₄ anhydrous. The crude product was purified by column chromatography (silica gel, 2% Et₂O:pentane) to afford the product (*S*)-46 as a pale yellow oil (941 mg, 87% yield).

GC (Chirasil-Dex CB, 25 mm x 0.25 mm); conditions: 60 °C (1 min), ramp of 2 °C/min to 160 °C: $t_R/min = 61.867$ (minor), 62.530 (major); 98% *ee*. $[\alpha]_D^{20} - 68$ (c 0.36, CH₂Cl₂)

¹**H NMR** (CDCl₃, 300 MHz): $\delta = 6.74$ (t, J = 6.69 Hz, 1H), 5.78-5.70 (m, 1H), 2.26-1.50 (m, 8H) ppm.

¹³C NMR (CDCl₃, 75 MHz): δ = 158.4, 148.0, 147.6, 145.5, 144.2, 139.8, 136.5, 108.5, 97.3, 83.1, 30.9, 30.4, 26.1, 24.3 ppm.

IR (film): 2937 (s), 2864 (m), 1736 (s), 1652 (s), 1524 (s), 1499 (s), 1452 (m), 1422 (m), 1332 (s), 1227 (s), 1006 (s), 945 (m) cm⁻¹.

MS (EI, 70 eV), *m/z* (%): 305 (M⁺-I, 22), 195 (100), 167 (5), 117 (2), 93 (6), 77 (4).

 $C_{14}H_{10}F_5IO_2$ HRMS (EI): Calcd.: 305.0601 [M-I]⁺

Found: 305.0585 [M-I]⁺

(1R)-2-Iodocyclohex-2-en-1-yl acetate (47)

Acetic anhydride (3.5 mL) was added to a solution of (1R)-2-iodocyclohex-2-en-1-ol (1.48 g, 6.61 mmol) in pyridine (5.9 mL) at 25 °C. The reaction mixture was stirred at 25 °C for 2 h, then was diluted with Et₂O, washed with 2 M HCl (50 mL), H₂O, a saturated aqeous NaHCO₃ solution, brine and dried over Na₂SO₄ anhydrous. The crude product was purified by column chromatography (10% Et₂O:pentane) to give the product (R)-47 as a colourless oil (1.61 g, 91% yield).

GC (TFA gamma-cyclodextrin); conditions: 40 °C (2 min), ramp of 20 °C/ min to 150 °C; $t_R(min) = 10.24$ (major), 11.04 (minor); 98% *ee*.

 $[\alpha]_D^{20} + 22$ (c 1.08, CHCl₃)

¹**H NMR** (CDCl₃, 300 MHz): $\delta = 6.65$ -6.64 (m, 1H), 5.40-5.39 (m, 1H), 2.11 (s, 3H), 2.11-1.70 (m, 6H) ppm.

¹³C NMR (CDCl₃, 75 MHz): $\delta = 170.5$, 143.9, 95.8, 73.8, 30.3, 29.5, 21.6, 17.8 ppm.

IR (film): 2944 (w), 1735 (s), 1427 (w), 1371 (m), 1233 (s), 977 (m), 917 (w), 730 (w) cm⁻¹.

MS (EI, 70 eV), m/z (%): 206 (M-AcO-H⁺, 4), 139 (85), 126 (15), 97 (100), 79 (47), 55 (4).

C₈H₁₁IO₂ Anal.: Calcd.: C 36.11, H 4.17 Found: C 36.38, H 4.06

(5S)-1-Iodo-5-pentylcyclopent-1-ene (48a)

Prepared according to TP 4 by using diethyl (1*S*)-2-iodocyclopent-2-en-1-yl phosphate (**44**) (95% *ee*, 346 mg, 1.0 mmol), THF (1.6 mL), the dipentylzinc solution (5.70 M in THF, 0.40 mL, 2.24 mmol, 2.24 equiv), a CuCN·2LiCl solution (1.0 M in THF, 2.24 mL, 2.24 mmol, 2.24 equiv) and NMP (1.3 mL). The reaction mixture was warmed to –10 °C and stirred for 15 h. After purification by column chromatography (silica gel, pentane), the cyclopentenyl iodide (*S*)-**48a** was obtained as a colourless oil (253 mg, 96% yield).

GC (Chirasil-Dex CB, 25 mm x 0.25 mm); conditions: 60 °C (1 min), ramp of 5 °C/ min to 160 °C; $t_R(min) = 16.296$ (major), 16.446 (minor); 94% *ee*. $[\alpha]_D^{20} + 13$ (c 0.31, CH₂Cl₂)

¹**H NMR** (CDCl₃, 300 MHz): $\delta = 6.10$ -6.00 (m, 1H), 2.68-2.47 (m, 1H), 2.35-2.10 (m, 2H), 2.08-1.90 (m, 2H), 1.68-1.42 (m, 3H), 1.40-0.98 (m, 5H), 0.92-0.75 (m, 3H) ppm.

¹³C NMR (CDCl₃, 75 MHz): δ = 139.6, 102.6, 52.4, 34.9, 33.7, 32.4, 28.7, 26.6, 23.0, 14.5 ppm.

IR (film): 2956 (s), 2926 (s), 2854 (s), 1466 (m), 1378 (w) cm⁻¹.

MS (EI, 70 eV), *m*/*z* (%): 264 (M⁺, 45), 194 (37), 193 (38), 137 (21), 95 (21), 81 (43), 67 (96), 66 (100).

C₁₀H₁₇I HRMS (EI): Calcd.: 264.0375 Found: 264.0382

(6S)-1-Iodo-6-isopropylcyclohex-1-ene (48b)

Prepared according to TP 4 by using (1R)-2-iodocyclohex-2-en-1-yl 2,3,4,5,6-pentafluorobenzoate ((R)-45) (98% ee, 2.09 g, 5.0 mmol), THF (8 mL), a CuCN-2LiCl solution (1.0 M in THF, 11.2 mL, 11.2 mmol, 2.24 equiv), NMP (7 mL) and the diisopropylzinc solution (5.10 M in THF, 2.20 mL, 11.2 mmol, 2.24 equiv). The reaction mixture was warmed to -10 °C and stirred for 16 h. Purification by column chromatography (silica gel, pentane) afforded the product (S)-48b as a colourless oil (1.21 g, 97% yield).

The separation of the enantiomers was not possible under a variety of conditions in chiral HPLC or capillary GC. The enantiomeric excess was determined for the corresponding ketone (S)-52b.

 $[\alpha]_D^{20}$ –79 (c 1.12, CH₂Cl₂)

¹**H NMR** (CDCl₃, 300 MHz): $\delta = 6.60$ -6.45 (m, 1H), 2.32-2.17 (m, 2H), 2.08-1.94 (m, 2H), 1.80-1.63 (m, 2H), 1.61-1.47 (m, 2H), 0.96 (d, J = 6.6 Hz, 3H), 0.75 (d, J = 6.6 Hz, 3H) ppm.

¹³C NMR (CDCl₃, 75 MHz): $\delta = 140.4$, 109.0, 48.7, 32.2, 29.7, 23.6, 21.3, 20.4, 15.5 ppm.

IR (film): 2959 (s), 2859 (s), 1682 (w), 1464 (m), 1386 (w), 1368 (w), 1030 (w), 1003 (w), 805 (w), 692 (w) cm⁻¹.

MS (EI, 70 eV), *m/z* (%): 250 (M⁺, 91), 208 (30), 123 (68), 79 (100), 67 (23).

 $C_9H_{15}I$

HRMS (EI): Calcd.: 250.0218

Found: 250.0214

(6R)-1-Iodo-6-pentylcyclohex-1-ene (48c)

Prepared according to TP 4 by using (1R)-2-iodocyclohex-2-en-1-yl 2,3,4,5,6-pentafluorobenzoate ((R)-45) (98% ee, 418 mg, 1.0 mmol), THF (1.6 mL), a CuCN·2LiCl solution (1.0 M in THF, 2.24 mL, 2.24 mmol, 2.24 equiv), NMP (1.3 mL) and the dipentylzinc solution (5.70 M in THF, 0.40 mL, 2.24 mmol, 2.24 equiv). The reaction mixture was warmed to -10 °C and stirred for 16 h. Purification by column chromatography (silica gel, pentane) afforded the product (R)-48c as a colourless oil (250 mg, 90% yield).

GC (Chirasil-Dex CB, 25 mm x 0.25 mm); conditions: 40 °C (1 min), ramp of 20 °C/ min to 160 °C; $t_R(min) = 9.535$ (minor), 9.625 (major); 99% *ee*. $[\alpha]_D^{20} - 2.3$ (c 1.12, CH₂Cl₂)

¹**H NMR** (CDCl₃, 300 MHz): $\delta = 6.40$ -6.30 (m, 1H), 2.31-2.19 (m, 1H), 2.10-1.93 (m, 2H), 1.87-1.51 (m, 5H), 1.45-1.10 (m, 7H), 0.94-0.75 (m, 3H) ppm.

¹³C NMR (CDCl₃, 75 MHz): δ = 138.2, 107.3, 44.9, 34.6, 31.8, 29.6, 28.1, 26.4, 22.6, 18.4, 14.1 ppm.

IR (film): 2929 (s), 2857 (s), 1683 (w), 1456 (m), 961 (w) cm⁻¹.

MS (EI, 70 eV), *m/z* (%): 278 (M⁺, 38), 208 (26), 151 (16), 109 (17), 95 (96), 91 (10), 81 (100), 77 (21), 69 (11), 67 (39), 55 (12).

C₁₁H₁₉I HRMS (EI): Calcd.: 278.0531

Found: 278.0503

(6S)-6-Cyclohexyl-1-iodocyclohex-1-ene (48d)

Prepared according to TP 5 by using (1R)-2-iodocyclohex-2-en-1-yl 2,3,4,5,6-pentafluorobenzoate ((R)-45) (98% ee, 418 mg, 1.0 mmol), THF (1.6 mL), a CuCN·2LiCl solution (1.0 M in THF, 2.24 mL, 2.24 mmol, 2.24 equiv), NMP (1.3 mL) and cyclohexylzinc iodide (1.96 M in toluene, 1.14 mL, 2.24 mmol, 2.24 equiv). The reaction mixture was warmed to -10 °C and stirred for 16 h. Purification by column chromatography (silica gel, pentane) afforded the product (S)-48d as a colourless oil (261 mg, 90% yield).

The separation of the enantiomers was not possible under a variety of conditions in chiral HPLC or capillary GC. The enantiomeric excess was determined for the corresponding ketone (S)-52d.

 $[\alpha]_D^{20}$ -76 (c 1.12, CH₂Cl₂)

¹**H NMR** (CDCl₃, 300 MHz): $\delta = 6.55$ -6.40 (m, 1H), 2.32-2.12 (m, 1H), 2.09-0.84 (m, 17H) ppm.

ppm. ¹³C NMR (CDCl₃, 75 MHz): δ = 140.3, 108.6, 48.6, 43.1, 31.2, 29.7, 27.1, 26.7, 26.6, 26.5, 25.2, 21.4 ppm.

IR (film): 1925 (s), 2851 (s), 1448 (m), 986 (w) cm⁻¹.

MS (EI, 70 eV), *m/z* (%): 290 (M⁺, 51), 208 (100), 163 (24), 121 (2), 105 (3), 91 (12), 83 (56), 81 (63), 79 (41), 67 (12), 55 (44).

C₁₂H₁₉I HRMS (EI): Calcd.: 290.0531

Found: 290.0505

${2-[(1S)-2-Iodocyclohex-2-en-1-yl]ethyl}benzene (48e)$

Prepared according to TP 5 by using (1R)-2-iodocyclohex-2-en-1-yl 2,3,4,5,6-pentafluorobenzoate ((R)-45) (98% ee, 418 mg, 1.0 mmol), NMP (1.1 mL), 2-phenylethylzinc iodide (1.60 M in THF, 1.25 mL, 2.0 mmol, 2.0 equiv) and a CuCN·2LiCl solution (1.0 M in THF, 2.0 mL, 2.0 mmol, 2.0 equiv). The reaction mixture was slowly warmed up to 25 °C and stirred for 48 h. Purification by column chromatography (silica gel, pentane) afforded the product (S)-48e as a colourless oil (266 mg, 85% yield).

GC (Chirasil-Dex CB, 25 mm x 0.25 mm); conditions: 60 °C (1 min), ramp of 20 °C/ min to 160 °C; t_R (min) = 25.323 (minor), 25.960 (major); 99% *ee*. $[\alpha]_D^{20} -3.1$ (c 0.36, CH₂Cl₂)

¹**H NMR** (CDCl₃, 300 MHz): δ = 7.28-7.06 (m, 5H), 6.34 (dt, J = 1.55, 3.90 Hz, 1H), 2.72-2.60 (m, 1H), 2.54-2.40 (m, 1H), 2.34-2.22 (m, 1H), 2.10-1.94 (m, 3H), 1.88-1.74 (m, 1H), 1.74-1.48 (m, 4H) ppm.

¹³C NMR (CDCl₃, 75 MHz): $\delta = 142.5$, 139.2, 128.8 (2 carbons), 128.7 (2 carbons), 126.2, 106.8, 44.8, 36.8, 33.3, 30.0, 28.5, 19.1 ppm.

IR (film): 2933 (s), 2858 (m), 1496 (m), 1454 (m), 1327 (w) cm⁻¹.

MS (EI, 70 eV), *m/z* (%): 312 (M⁺, 7), 208 (22), 185 (100), 156 (4), 143 (16), 129 (12), 117 (32), 104 (54), 91 (73), 79 (21).

 $C_{14}H_{17}I$

HRMS (EI): Calcd.: 312.0375

Found: 312.0382

$\{[(1S)-2-Iodocyclohex-2-en-1-yl]methyl\}$ benzene (48f)

Prepared according to TP 5 by using (1S)-2-iodocyclohex-2-en-1-yl 2,3,4,5,6pentafluorobenzoate ((R)-45) (98% ee, 418 mg, 1.0 mmol), NMP (1.2 mL), benzylzinc iodide (0.81 M in THF, 2.50 mL, 2.0 mmol, 2.0 equiv) and a CuCN·2LiCl solution (1.0 M in THF, 1.0 mL, 1.0 mmol, 1.0 equiv). The reaction mixture was warmed up to 25 °C and stirred for 5 days. Purification by column chromatography (silica gel, pentane) afforded the product (S)-48f as a colourless oil (149 mg, 50% yield).

GC (Chirasil-Dex CB, 25 mm x 0.25 mm); conditions: 60 °C (1 min), ramp of 205 °C/ min to 160 °C; t_R (min) = 17.395 (minor), 17.803 (major); 91% *ee*.

 $[\alpha]_D^{20} + 12 (c 0.34, CH_2Cl_2)$

¹H NMR (CDCl₃, 300 MHz): $\delta = 7.26-7.16$ (m, 2H), 7.16-7.08 (m, 3H), 6.36 (dt, J = 1.22, 4.09 Hz, 1H), 3.20 (dd, J = 2.34, 13.11 Hz, 1H), 2.54-2.44 (m, 1H), 2.37 (dd, J = 2.34, 13.11 HzHz, 1H), 2.07-1.95 (m, 2H), 1.66-1.41 (m, 4H) ppm.

¹³C NMR (CDCl₃, 75 MHz): $\delta = 140.7$, 139.4, 129.5 (2 carbons), 128.7 (2 carbons), 126.5, 106.1, 47.8, 41.0, 30.0, 27.6, 17.9 ppm.

IR (film): 2930 (m), 1494 (m), 1452 (m), 964 (m), 739 (s) cm⁻¹.

MS (EI, 70 eV), *m/z* (%): 298 (M⁺, 61), 206 (50), 171 (100), 129 (14), 115 (9), 91 (90), 79 (39).

 $C_{13}H_{15}I$ HRMS (EI): Calcd.: 298.0218

Found: 298.0224

(6R)-6-(But-3-en-1-yl)-1-iodocyclohex-1-ene (48g)

Prepared according to TP 5 by using (1S)-2-iodocyclohex-2-en-1-yl 2,3,4,5,6pentafluorobenzoate ((S)-45) (98% ee, 836 mg, 2.0 mmol), NMP (2.2 mL), but-3-en-1-ylzinc iodide (2.11 M in THF, 2.12 mL, 4.48 mmol, 2.24 equiv) and a CuCN-2LiCl solution (1.0 M in THF, 4.48 mL, 4.48 mmol, 2.40 equiv). The reaction mixture was warmed up to 25 °C and stirred for 66 h. Purification by column chromatography (silica gel, pentane) afforded the product (R)-48g as a colourless oil (445 mg, 85% yield).

GC (Chirasil-Dex CB, 25 mm x 0.25 mm); conditions: 60 °C (1 min), ramp of 5 °C/ min to $160 \, {}^{\circ}\text{C}$; $t_R \, (\text{min}) = 17.665 \, (\text{major}), 17.955 \, (\text{minor}); 98\% \, ee.$ $[\alpha]_D^{20}$ –2.1 (c 0.34, CH₂Cl₂)

¹**H NMR** (CDCl₃, 300 MHz): $\delta = 6.32$ (dt, J = 1.44, 4.09 Hz, 1H), 5.84-5.66 (m, 1H), 5.04-4.86 (m, 2H), 2.32-2.18 (m, 1H), 2.18-2.04 (m, 1H), 2.02-1.88 (m, 3H), 1.88-1.66 (m, 2H), 1.66-1.46 (m, 3H), 1.42-1.28 (m, 1H) ppm.

¹³C **NMR** (CDCl₃, 75 MHz): δ = 139.0, 138.8, 115.2, 107.0, 44.6, 34.2, 31.3, 30.0, 28.3, 18.8 ppm.

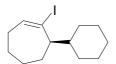
IR (film): 2931 (m), 1449 (m), 1327 (m), 992 (m), 959 (m), 908 (s) cm⁻¹.

MS (EI, 70 eV), *m/z* (%): 262 (M⁺, 3), 220 (100), 208 (15), 135 (32), 107 (5), 93 (34), 79 (33), 67 (10).

 $C_{10}H_{15}I$ HRMS (EI): Calcd.: 262.0218

Found: 262.0219

(7R)-7-Cyclohexyl-1-iodocyclohep-1-tene (48h)



Prepared according to TP 5 by using (1*S*)-2-iodocyclohep-2-ten-1-yl 2,3,4,5,6-pentafluorobenzoate ((*S*)-**46**) (98% *ee*, 432 mg, 1.0 mmol), NMP (1.3 mL), cyclohexylzinc iodide (1.01 M in THF, 1.98 mL, 2.0 mmol, 2.0 equiv) and a CuCN-2LiCl solution (1.0 M in THF, 2.0 mL, 2.0 mmol, 2.0 equiv). The reaction mixture was warmed to -10 °C and stirred for 16 h. Purification by column chromatography (silica gel, pentane) afforded the product (*R*)-**48h** as a colourless oil (264 mg, 87 % yield).

The separation of the enantiomers was not possible under a variety of conditions in chiral HPLC or capillary GC. The enantiomeric excess was determined for the corresponding ketone (R)-52i.

 $[\alpha]_D^{20}$ –19 (c 0.31, CH₂Cl₂)

¹**H NMR** (CDCl₃, 300 MHz): $\delta = 6.60\text{-}6.50$ (m, 1H), 2.58-2.48 (m, 1H), 2.30-2.16 (m, 1H), 2.10-2.00 (m, 1H), 1.96-1.52 (m, 11H), 1.48-1.10 (m, 5H), 0.96-0.80 (m, 1H) ppm.

¹³C NMR (CDCl₃, 75 MHz): $\delta = 141.8$, 107.4, 59.6, 39.3, 32.4, 30.7, 30.4, 27.2, 26.9 (2 carbons), 26.71, 26.68, 25.5 ppm.

IR (film): 2922 (s), 2850 (s), 1446 (s) cm⁻¹.

MS (EI, 70 eV), *m/z* (%): 304 (M⁺, 32), 222 (44), 177 (13), 121 (6), 95 (100), 83 (47).

 $C_{13}H_{21}I$ HRMS (EI): Calcd.: 304.0688

Found: 304.0702

[(1R)-2-Iodo-2-cyclohexen-1-yl]benzene (48i)



According to TP 6, the suspension of CuCN (108 mg, 1.20 mmol, 1.20 equiv) in THF (2 mL) was treated with PhMe₂CCH₂Li (0.50 M in Et₂O, 5.0 mL, 2.40 mmol, 2.0 equiv). A solution of phenyl iodide (245 mg, 1.20 mmol, 1.20 equiv) in THF (2 mL) was added to the resulting solution of (PhMe₂CCH₂)₂Cu(CN)Li. After the completion of I/Cu-exchange, a solution of (1*R*)-2-iodocyclohex-2-en-1-yl acetate (47) (98% *ee*, 266 mg, 1.0 mmol) in THF (1.5 mL) was added dropwise. The reaction mixture was stirred at -40 °C for 5 days. After purification

by column chromatography (silica gel, pentane), the cyclohexenyl iodide (R)-48i was obtained as a colourless oil (171 mg, 60% yield).

GC (Chirasil-Dex CB, 25 mm x 0.25 mm); conditions: 60 °C (2 min), ramp of 20 °C/ min to 160 °C; $t_R(min) = 12.453$ (major), 12.701 (minor); 93% *ee*.

 $[\alpha]_D^{20} + 4.2 \text{ (c } 0.24, \text{Et}_2\text{O)}$

¹**H NMR** (CDCl₃, 300 MHz): δ = 7.35-7.00 (m, 5H), 6.62-6.56 (m, 1H), 3.70-3.56 (br, s, 1H), 2.16-2.00 (m, 3H), 1.80-1.66 (m, 1H), 1.66-1.50 (m, 2H) ppm.

¹³C NMR (CDCl₃, 75 MHz): $\delta = 144.5$, 140.6, 128.7 (3 carbons), 127.0 (2 carbons), 101.7, 53.0, 34.1, 29.7, 18.2 ppm.

IR (film): 2935 (s), 1492 (m), 1451 (m), 986 (m), 700 (s) cm⁻¹.

MS (EI, 70 eV), *m/z* (%): 284 (M⁺, 100), 206 (38), 157 (41), 129 (55), 115 (30), 91 (47), 77 (13).

C₁₂H₁₃I HRMS (EI): Calcd.: 284.0062

Found: 284.0035

1-[(1R)-2-Iodo-2-cyclohexen-1-yl]-4-methoxybenzene (48j)

According to TP 6, the suspension of CuCN (54 mg, 0.60 mmol, 1.20 equiv) in THF (1 mL) was treated with PhMe₂CCH₂Li (0.50 M in Et₂O, 2.40 mL, 1.20 mmol, 2.0 equiv). A solution of 4-iodoanisole (140 mg, 0.60 mmol, 1.20 equiv) in THF (1 mL) was added to the resulting solution of (PhMe₂CCH₂)₂Cu(CN)Li. After the completion of I/Cu-exchange, a solution of (1*R*)-2-iodocyclohex-2-en-1-yl acetate (47) (98% *ee*, 133 mg, 0.50 mmol) in THF (0.75 mL) was added dropwise. The reaction mixture was stirred at –30 °C for 42 h. After purification by column chromatography (silica gel, 2% Et₂O:pentane), the cyclohexenyl iodide (*R*)-48j was obtained as a colourless oil (141 mg, 90% yield).

GC (Chirasil-Dex CB, 25 mm x 0.25 mm); conditions: 60 °C (1 min), ramp of 20 °C/ min to 160 °C; $t_R(min) = 27.756$ (major), 28.758 (minor); 98% *ee*. $[\alpha]_D^{20} + 15$ (c 1.04, CH_2CI_2)

¹**H NMR** (CDCl₃, 300 MH_z): δ = 7.04 (d, J = 8.4 Hz, 2H), 6.79 (d, J = 8.4 Hz, 2H), 6.56 (m, 1H), 3.73 (s, 3H), 3.57 (m, 1H), 2.12-1.54 (m, 6H) ppm.

¹³C NMR (CDCl₃, 75 MH_z): δ = 158.7, 140.4, 136.7 (2 carbons), 129.7 (2 carbons), 114.1, 102.5, 55.6, 52.2, 34.1, 29.7, 18.2 ppm.

IR (film): 2933 (s), 2832 (s), 1610 (s), 1510 (s), 1463 (s), 1302 (m), 1249 (s), 1176 (s), 1036 (s), 828 (m), 602 (w) cm⁻¹.

MS (EI, 70 eV), *m/z* (%): 314 (M⁺, 100), 286 (4), 208 (18), 187 (31), 171 (10), 159 (24), 144 (22), 121 (43), 108 (23), 77 (11).

C₁₃H₁₅IO HRMS (EI): Calcd.: 314.0168

Found: 314.0150

[(1S)-2-Iodo-6,6-dimethylcyclohex-2-en-1-yl]benzene (48k)

n-BuLi (1.60 M in hexane, 3.30 mL, 5.25 mmol, 1.05 equiv) was added dropwise to a solution of phenyl iodide (0.56 mL, 5.0 mmol, 5.0 equiv) in Et₂O (4 mL) at −78 °C, and then the reaction mixture was stirred for 10 min at −78 °C. A CuI·2LiCl solution (1.0 M in THF, 5.0 mL, 5.0 mmol, 5.0 equiv) and LiBr (130 mg, 1.50 equiv) were added to the resulting PhLi solution. The reaction mixture was stirred at 0 °C for 10 min, and then the solvents were removed under high vacuum. A CH₂Cl₂ (2 mL) was added and the reaction mixture was stirred for 5 min at 0 °C. After the removal of CH₂Cl₂, additional CH₂Cl₂ (10 mL) was added and the mixture was cooled to −78 °C. TMSCl (0.06 mL, 0.50 equiv) and a CH₂Cl₂ (1 mL) solution of (1*R*)-4,4-dimethyl-2-iodocyclohex-2-en-1-yl diethylphosphate (26) (99% *ee*, 388 mg, 1.0 mmol) were added. The reaction mixture was warmed to 0 °C and stirred for 5 days. A saturated aqueous NH₄Cl solution (20 mL) was added followed by 25% aqueous NH₃ solution (1 mL). The reaction mixture was stirred at 25 °C until the copper salts had dissolved, then was extracted with Et₂O (3 x 20 mL). The combined organic phase was washed with brine and dried over Na₂SO₄ anhydrous. Evaporation of the solvents and the purification by column chromatography (silica gel, pentane) afforded the product (*S*)-48k as a colourless oil.

GC (Chirasil-Dex CB, 25 mm x 0.25 mm); conditions: 40 °C (2 min), ramp of 20 °C/ min to 160 °C; $t_R(min) = 15.239$ (major), 15.435 (minor); 96% *ee*. $[\alpha]_D^{20} + 171$ (c 0.26, CH₂Cl₂)

¹**H NMR** (CDCl₃, 300 MHz): δ = 7.28-7.16 (m, 3H), 7.14-7.05 (m, 2H), 6.49 (t, J = 3.87 Hz, 1H), 3.23 (s, 1H), 2.23-2.14 (m, 2H), 1.60-1.42 (m, 1H), 1.22-1.12 (m, 1H), 1.08 (s, 3H), 0.53 (s, 3H) ppm.

¹³C NMR (CDCl₃, 75 MHz): $\delta = 148.1$, 145.1, 135.4 (2 carbons), 134.8, 134.5 (2 carbons), 108.9, 72.2, 43.3, 36.9, 36.8, 35.5, 34.7 ppm.

IR (film): 2925 (m), 1452 (m), 937 (m), 745 (s), 700 (s) cm⁻¹.

MS (EI, 70 eV), *m/z* (%): 312 (M⁺, 63), 256 (100), 185 (7), 155 (5), 129 (67), 91 (8).

C₁₄H₁₇I HRMS (EI): Calcd.: 312.0375 Found: 312.0360

Diethyl (1S)-2-iodocyclohex-2-en-1-yl phosphate (49)

OP(O)(OEt)₂

N-Methylimidazole (0.95 mL, 12.0 mmol, 2.40 equiv) was added to the solution of (1*S*)-2-iodocyclohex-2-en-1-ol (1.12 g, 5.0 mmol) in dry Et₂O (9 mL). The reaction mixture was cooled to 0 °C, and then diethyl chlorophosphate (1.74 mL, 12.0 mmol, 2.40 equiv) was added dropwise. The reaction mixture was stirred at 25 °C for 16 h, then was quenched with a saturated NaCl solution (20 mL) and extracted with Et₂O (3 x 20 mL). The combined organic phase was dried over Na₂SO₄ anhydrous. The crude product was purified by column chromatography (silica gel, 50% Et₂O:pentane) to afford the product (*S*)-49 as a colourless oil (1.53 g, 85% yield).

HPLC (Chiralcel OJ, heptane:*i*-PrOH = 99:1, 0.6 mL/min); t_R (min) = 21.16 (major), 25.51 (minor); 94% *ee*.

¹**H NMR** (CDCl₃, 300 MHz): $\delta = 6.61$ (t, J = 4.0 Hz, 1 H), 4.89-4.73 (m, 1H), 4.24-4.03 (m, 4H), 2.21-1.91 (m, 4 H), 1.82-1.63 (m, 2 H), 1.37-1.29 (m, 6 H) ppm.

¹³C NMR (CDCl₃, 75 MHz): $\delta = 144.3$, 95.6, 78.4, 64.6, 64.2, 31.5, 29.6, 18.7, 16.8, 16.5 ppm.

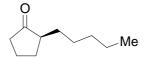
IR (film): 1273 (s), 1033 (s), 988 (s) cm⁻¹.

MS (EI, 70 eV), *m/z* (%): 356 (1), 315 (1), 233 (100), 205 (24), 177 (30), 155 (12), 127 (15), 99 (47), 79 (50), 67 (3).

 $C_{10}H_{18}IO_4P$ HRMS (EI): Calcd.: 359.9987

Found: 359.9977

(2S)-2-Pentylcyclopentanone (52a)



a) Prepared according to TP 7 from (5S)-1-iodo-5-pentylcyclopent-1-ene (**48a**) (250 mg, 0.95 mmol), THF (7.6 mL), t-BuLi (1.45 M in pentane, 1.31 mL, 1.90 mmol, 2.0 equiv), (TMSO)₂ (neat, 0.31 mL, 1.43 mmol, 1.50 equiv). The resulting silyl enol ether in THF (3.9 mL) was treated with a HF-pyridine complex (70%) (0.04 mL, 0.95 mmol) in dry pyridine (0.8 mL). After purification by column chromatography (silica gel, 10% Et₂O:pentane), the ketone (S)-**52a** was obtained as a colourless oil (102 mg, 70% yield).

b) Prepared according to TP 8 from (5S)-1-iodo-5-pentylcyclopent-1-ene (**48a**) (132 mg, 0.50 mmol), THF (4 mL), t-BuLi (1.60 M in pentane, 0.63 mL, 1.0 mmol), B(OMe)₃ (neat, 0.14 mL, 1.25 mmol, 2.50 equiv) and a suspension of NaBO₃·4H₂O (10.0 equiv, 769 mg, 5.0 mmol) in H₂O (6 mL). After purification by column chromatography (silica gel, 10% Et₂O:pentane), the ketone (S)-52a was obtained as a colourless oil (69 mg, 90% yield).

The separation of the enantiomers was not possible under a variety of conditions in chiral HPLC or capillary GC. The enantiomeric excess was determined for the corresponding lactone (see below).

¹**H NMR** (CDCl₃, 300 MHz): $\delta = 2.30 - 1.87$ (m, 6H), 1.85-1.60 (m, 2H), 1.55-1.38 (m, 1H), 1.35-1.10 (m, 6H), 0.90-0.75 (m, 3H) ppm.

¹³C NMR (CDCl₃, 75 MHz): $\delta = 221.9, 49.5, 38.5, 32.1, 30.0$ (2 carbons), 27.6, 22.9, 21.1, 14.4 ppm.

IR (film): 2959 (m), 2930 (m), 2858 (m), 1739 (s), 1454 (w), 1154 (m) cm⁻¹.

MS (EI, 70 eV), *m/z* (%): 154 (M⁺, 7), 112 (1), 111 (1), 97 (13), 84 (100), 69 (4), 55 (9).

 $C_{10}H_{18}O$ HRMS (EI): Calcd.: 154.1358

Found: 154.1362

(6S)-6-Pentyltetrahydro-2H-pyran-2-one

MMPP (396 mg, 0.80 mmol, 2.0 equiv) and NaHCO₃ (67 mg, 0.80 mmol, 2.0 equiv) were added to a solution of (2S)-2-pentylcyclopentanone (52a) (62 mg, 0.40 mmol) in a solvent mixture of MeOH:H₂O (1:1, 3.2 mL) at 25 °C. The reaction mixture was stirred at 25 °C for

18 h. The reaction mixture was poured into a saturated NH₄Cl solution, extracted with Et_2O (3 x 20 mL). The combined organic phase was washed with brine and dried over Na_2SO_4 anhydrous. The crude product was purified by column chromatography (silica gel, 50% Et_2O :pentane) to give the lactone as a colourless oil (67 mg, 99% yield).

GC (Chiralsil-Dex CB, 25 mm x 0.25 mm); conditions: 60 °C (1 min), ramp of 0.5 °C/ min to 160 °C; t_R (min) = 116.883 (major), 117.466 (minor); 93 % *ee*.

¹**H NMR** (CDCl₃, 300 MHz): δ = 4.27-4.15 (m, 1H), 2.58-2.45 (m, 1H), 2.44-2.29 (m, 1H), 1.94-1.12 (m, 12H), 0.92-0.74 (m, 3H) ppm.

¹³C NMR (CDCl₃, 75 MHz): $\delta = 172.4$, 81.0, 36.2, 32.0, 29.8, 28.2, 25.0, 22.9, 18.9, 14.3 ppm.

IR (film): 2932 (s), 1738 (s), 1464 (m), 1245 (s), 1052 (m), 1036 (m) cm⁻¹.

MS (EI, 70 eV), m/z (%): 170 (M⁺, 1), 152 (3), 134 (2), 114 (12), 99 (100), 71 (41), 55 (26).

 $C_{10}H_{18}O_2$ HRMS (EI): Calcd.: 171.1385 [M+H]⁺ Found: 171.1383 [M+H]⁺

(2S)-2-Isopropylcyclohexanone (52b)

a) Prepared according to TP 7 from (6*S*)-1-iodo-6-isopropylcyclohexene (**48b**) (125 mg, 0.50 mmol), THF (4 mL), *t*-BuLi (1.60 M in pentane, 0.63 mL, 1.0 mmol), (TMSO)₂ (neat, 0.16 mL, 0.75 mmol, 1.50 equiv). The resulting silyl enol ether in THF (2 mL) was treated with a HF-pyridine complex (70%) (0.02 mL, 0.50 mmol) in dry pyridine (0.4 mL). After purification by column chromatography (silica gel, 10% Et₂O:pentane), the ketone (*S*)-**52b** was obtained as a colourless oil (65 mg, 93% yield, 94% *ee*).

The deprotection of the corresponding silyl enol ether by using a TBAF solution: A TBAF solution (1.0 M in THF, 0.50 mL, 1.0 equiv) was added dropwise to the solution of the crude silyl enol ether (0.5 mmol) in THF (2 mL) at 0 °C. The reaction mixture was stirred at 0 °C for 1 h then was poured into water, extracted with Et₂O (3 x 25 mL). The combined organic phase was washed with brine and dried over MgSO₄ anhydrous. After purification by column chromatography (silica gel, 10% Et₂O:pentane), the ketone (S)-52b was obtained as a colourless oil (86% yield, 65% *ee*).

b) Prepared according to TP 8 from (6*S*)-1-iodo-6-isopropylcyclohexene (**48b**) (125 mg, 0.50 mmol), THF (4 mL), *t*-BuLi (1.60 M in pentane, 0.63 mL, 1.0 mmol), B(OMe)₃ (neat, 0.14 mL, 1.25 mmol, 2.50 equiv) and a suspension of NaBO₃·4H₂O (10.0 equiv, 769 mg, 5.0 mmol) in H₂O (6 mL). After purification by column chromatography (silica gel, 10% Et₂O:pentane), the ketone (*S*)-**52b** was obtained as a colourless oil (63 mg, 90% yield, 97% *ee*).

GC (Chirasil-Dex CB, 25 mm x 0.25 mm); conditions: 40 °C (1 min), ramp of 5 °C/ min to 150 °C; $t_R(min) = 15.141$ (minor), 15.196 (major).

 $[\alpha]_D^{20}$ –58 (c 0.24, MeOH)

¹**H NMR** (CDCl₃, 300 MHz): δ = 2.36-1.40 (m, 10 H), 0.83 (d, J = 2.88 Hz, 3 H), 0.81 (d, J = 2.88 Hz, 3 H) ppm.

¹³C NMR (CDCl₃, 75 MHz): δ = 213.8, 57.6, 42.4, 29.5, 28.3, 26.7, 24.6, 21.4, 19.4 ppm. IR (film): 2935 (s), 2867 (m), 1709 (s), 1448 (w), 1121 (w) cm⁻¹.

MS (EI, 70 eV), *m/z* (%): 140 (M⁺, 27), 125 (37), 111 (8), 98 (100), 83 (34), 69 (39), 55 (47).

C₉H₁₆O HRMS (EI): Calcd.: 140.1201

Found: 140.1197

(2R)-2-Pentylcyclohexanone (52c)

Prepared according to TP 7 from (6*R*)-1-iodo-6-pentylcyclohexene (**48c**) (278 mg, 1.0 mmol), THF (8 mL), *t*-BuLi (1.60 M in pentane, 1.25 mL, 2.0 mmol), (TMSO)₂ (neat, 0.32 mL, 1.50 mmol). The resulting silyl enol ether in THF (4 mL) was treated with a HF-pyridine complex (70%) (0.04 mL, 1.0 mmol) in dry pyridine (0.8 mL). After purification by column chromatography (silica gel, 10% Et₂O:pentane), the ketone (*R*)-**52c** was obtained as a colourless oil (153 mg, 91% yield, 97% *ee*).

GC (Chirasil-Dex CB, 25 mm x 0.25 mm); conditions: 40 °C (1 min), ramp of 4 °C/ min to 150 °C; t_R (min) = 23.818 (minor), 23.911 (major). $[\alpha]_D^{20}$ –22 (c 1, MeOH)

¹**H NMR** (CDCl₃, 300 MHz): δ = 2.37-2.12 (m, 3H), 2.09-1.85 (m, 2H), 1.84-1.50 (m, 4H), 1.39-1.05 (m, 8H), 0.80-0.75 (m, 3H) ppm.

¹³C NMR (CDCl₃, 75 MHz): δ = 213.9, 51.1, 42.3, 34.2, 32.3, 29.7, 28.4, 27.2, 25.2, 22.9, 14.4 ppm.

IR (film): 2931 (s), 2859 (m), 1712 (s), 1449 (m), 1378 (w), 1312 (w), 1122 (w) cm⁻¹. **MS** (EI, 70 eV), m/z (%): 168 (M⁺, 6), 158 (1), 139 (1), 135 (1), 125 (1), 111 (13), 98 (100), 83 (18), 70 (15), 55 (15).

 $C_{11}H_{20}O$ HRMS (EI): Calcd.: 168.1514

Found: 168.1516

(2S)-2-Cyclohexylcyclohexanone (52d)



Prepared according to TP 7 from (6*S*)-6-cyclohexyl-1-iodocyclohexene (**48d**) (290 mg, 1.0 mmol), THF (8 mL), *t*-BuLi (1.60 M in pentane, 1.25 mL, 2.0 mmol), (TMSO)₂ (neat, 0.32 mL, 1.50 mmol). The resulting silyl enol ether in THF (4 mL) was treated with a HF·pyridine complex (70%) (0.04 mL, 1.0 mmol) in dry pyridine (0.8 mL). After purification by column chromatography (silica gel, 10% Et₂O:pentane), the ketone (*S*)-**52d** was obtained as a colourless oil (158 mg, 88% yield, 98% *ee*).

GC (Chirasil-Dex CB, 25 mm x 0.25 mm); conditions: 40 °C (1 min), ramp of 2 °C/ min to 150 °C; $t_R(min) = 49.300$ (major), 49.691 (minor). $[\alpha]_D^{20} - 61$ (c 0.4, MeOH)

¹**H NMR** (CDCl₃, 300 MHz): δ = 2.31-2.07 (m, 2H), 2.02-1.90 (m, 1H), 1.88-1.34 (m, 12H), 1.26-0.68 (m, 5H) ppm.

¹³C NMR (CDCl₃, 75 MHz): δ = 214.0, 56.9, 42.2, 36.4, 31.9, 29.73, 29.67, 28.3, 26.86 (2 carbons), 26.79, 24.4 ppm.

IR (film): 2925 (s), 2852 (s), 1709 (s), 1449 (m), 1129 (w) cm⁻¹.

MS (EI, 70 eV), *m/z* (%): 180 (M⁺, 1), 137 (3), 123 (2), 98 (100), 83 (15), 67 (11), 55 (11).

C₁₂H₂₀O HRMS (EI): Calcd.: 180.1514 Found: 180.1513

(2R)-2-Phenylcyclohexanone (52e)



Prepared according to TP 7 from [(1*R*)-2-iodocyclohex-2-en-1-yl]benzene (**48i**) (85 mg, 0.30 mmol), THF (2.4 mL), *t*-BuLi (1.60 M in pentane, 0.38 mL, 0.60 mmol, 2.0 equiv), (TMSO)₂ (neat, 0.1 mL, 0.45 mmol, 1.50 equiv). The resulting silyl enol ether in THF (1.2 mL) was treated a with HF·pyridine complex (70%) (0.012 mL, 0.30 mmol) in dry pyridine (0.4 mL). After purification by column chromatography (silica gel, 10% Et₂O:pentane), the ketone (*R*)-**52e** was obtained as a colourless oil (37 mg, 71% yield, 86% *ee*).

GC (Chirasil-Dex CB, 25 mm x 0.25 mm); conditions: 60 °C (2 min), ramp of 2 °C/ min to 160 °C; t_R (min) = 44.795 (minor), 44.945 (major).

 $[\alpha]_D^{20} + 68 \text{ (c } 0.284, \text{CH}_2\text{Cl}_2)$

¹**H NMR** (CDCl₃, 300 MHz): δ = 7.27-7.18 (m, 2H), 7.17-7.10 (m, 1H), 7.07-6.99 (m, 2H), 3.50 (dd, J = 5.25, 11.7 Hz, 1H), 2.47-2.27 (m, 2H), 2.23-2.10 (m, 1H), 2.10-1.97 (m, 1H), 1.97-1.81 (m, 2H), 1.80-1.63 (m, 2H) ppm.

¹³C NMR (CDCl₃, 75 MHz): δ = 210.6, 139.1, 128.9 (2 carbons), 128.7 (2 carbons), 127.3, 57.8, 42.6, 35.5, 28.2, 25.7 ppm.

IR (film): 2948 (m), 2930 (m), 1701 (s), 1499 (w), 1446 (m), 1309 (w), 1126 (m), 758 (m), 701 (m) cm⁻¹.

MS (EI, 70 eV), *m/z* (%): 174 (M⁺, 42), 130 (100), 117 (52), 104 (33), 91 (28), 78 (10), 65 (5), 51 (6).

C₁₂H₁₄O HRMS (EI): Calcd.: 174.1045

Found: 174.1055

(2R)-2-(4-Methoxyphenyl)cyclohexanone (52f)

Prepared according to TP 7 from 1-[(1R)-2-iodocyclohex-2-en-1-yl]-4-methoxybenzene (**48j**) (146 mg, 0.46 mmol), THF (4 mL), t-BuLi (1.45 M in pentane, 0.63 mL, 0.92 mmol, 2.0 equiv), (TMSO)₂ (neat, 0.15 mL, 0.69 mmol, 1.50 equiv). The resulting silyl enol ether in THF (3 mL) was treated with a HF-pyridine complex (70%) (0.02 mL, 0.46 mmol, without additional pyridine). After recrystalization (Et₂O), the ketone (R)-**52f** was obtained as a white solid (76 mg, 81% yield, 86% ee).

HPLC (Chiralcel OD-H, heptane:i-PrOH = 90:10, 0.6 mL/min); t_R (min) = 15.71 (minor), 18.75 (major).

mp = 64.6-66.7 °C

 $[\alpha]_D^{20} + 15$ (c 0.26, CH₂Cl₂)

¹**H NMR** (CDCl₃, 300 MHz): δ = 7.02-6.93 (m, 2H), 6.84-6.74 (m, 2H), 3.70 (s, 3H), 3.47 (dd, J = 5.7, 11.7 Hz, 1H), 2.50-2.28 (m, 2H), 2.23-2.11 (m, 1H), 2.10-1.98 (m, 1H), 1.98-1.82 (m, 2H), 1.82-1.63 (m, 2H) ppm.

¹³C NMR (CDCl₃, 75 MHz): δ = 211.0, 158.8, 131.2, 129.8 (2 carbons), 114.2 (2 carbons), 57.0, 55.6, 42.6, 35.7, 28.2, 25.8 ppm.

IR (film): 2949 (m), 2927 (m), 1705 (s), 1615 (w), 1516 (s), 1448 (w), 1254 (s), 1180 (m), 1124 (m), 1032 (m), 829 (m), 812 (m) cm⁻¹.

MS (EI, 70 eV), *m/z* (%): 204 (M⁺, 59), 176 (17), 160 (14), 147 (100), 134 (28), 121 (34), 91 (24), 77 (11), 65 (9).

 $C_{13}H_{16}O_2$

HRMS (EI): Calcd.: 204.1150

Found: 204.1132

(2R)-3,3-Dimethyl-2-pentylcyclohexanone (52g)

- a) Prepared according to TP 7 from (6*R*)-5,5-dimethyl-1-iodo-6-pentylcyclohexene (**28a**) (129 mg, 0.42 mmol), THF (4 mL), *t*-BuLi (1.45 M in pentane, 0.58 mL, 2.0 equiv), (TMSO)₂ (neat, 0.14 mL, 0.63 mmol, 1.50 equiv). The resulting silyl enol ether in THF (2 mL) was treated with a HF·pyridine complex (70%) (0.017 mL, 0.42 mmol) in dry pyridine (0.35 mL). After purification by column chromatography (silica gel, 10% Et₂O:pentane), the ketone (*R*)-**52g** was obtained as a colourless oil (69 mg, 84% yield, 93% *ee*).
- b) Prepared according to TP 8 from (6R)-5,5-dimethyl-1-iodo-6-pentylcyclohexene (**28a**) (153 mg, 0.50 mmol), THF (4 mL), t-BuLi (1.60 M in pentane, 0.63 mL, 1.0 mmol), B(OMe)₃ (neat, 0.14 mL, 1.25 mmol, 2.50 equiv) and a suspension of NaBO₃·4H₂O (10.0 equiv, 769 mg, 5.0 mmol) in H₂O (6 mL). After purification by column chromatography (silica gel, 10% Et₂O:pentane), the ketone (R)-**52g** was obtained as a colourless oil (84 mg, 86% yield, 98% ee).

GC (Chirasil-Dex CB, 25 mm x 0.25 mm); conditions: 60 °C (1 min), ramp of 10 °C/ min to 160 °C; t_R (min) = 10.991 (minor), 11.080 (major). $[\alpha]_D^{20}$ –23 (c 0.41, Et₂O)

¹**H NMR** (CDCl₃, 300 MHz): δ = 2.27-2.05 (m, 2H), 2.00-1.90 (m, 1H), 1.83-1.63 (m, 2H), 1.62-1.40 (m, 3H), 1.25-1.05 (m, 6H), 1.04-0.83 (m, 4H), 0.82-0.70 (m, 3H), 0.66 (s, 3H) ppm.

IR (film): 2956 (s), 2872 (m), 1711 (s), 1460 (m), 1369 (w), 1261 (w), 1079 (w) cm⁻¹. **MS** (EI, 70 eV), m/z (%): 196 (M⁺, 1), 181 (12), 153 (3), 139 (4), 126 (18), 111 (100), 83 (3), 69 (7).

C₁₃H₂₄O HRMS (EI): Calcd.: 196.1827 Found: 196.1831

(2S)-3,3-Dimethyl-2-phenylcyclohexanone (52h)

Prepared according to TP 7 from (6S)-5,5-dimethyl-1-iodo-6-phenylcyclohexene (48k) (156 mg, 0.50 mmol), THF (4 mL), t-BuLi (1.45 M in pentane, 0.69 mL, 1.0 mmol, 2.0 equiv), $(TMSO)_2$ (neat, 0.16 mL, 0.75 mmol, 1.50 equiv). The resulting silyl enol ether in THF (2 mL) was treated with a HF-pyridine complex (70%) (0.02 mL, 0.50 mmol) in dry pyridine (0.4 mL). After recrystalization (Et₂O), the ketone (S)-52h was obtained as a white solid (70 mg, 69% yield, 93% ee).

GC (Chirasil-Dex CB, 25 mm x 0.25 mm); conditions: 40 °C (2 min), ramp of 20 °C/ min to 160 °C; t_R (min) = 13.120 (major), 13.441 (minor).

mp = 68.8-71.5 °C

 $[\alpha]_D^{20}$ –123 (c 0.24, CH₂Cl₂)

¹**H NMR** (CDCl₃, 300 MHz): δ = 7.29-7.16 (m, 3H), 7.16-7.08 (m, 2H), 3.41 (s, 1H), 2.48-2.28 (m, 2H), 2.00-1.62 (m, 4H), 0.85 (s, 3H), 0.78 (s, 3H) ppm.

¹³C NMR (CDCl₃, 75 MHz): δ = 209.9, 135.3, 131.5 (2 carbons), 127.8 (2 carbons), 127.2, 67.8, 41.8, 41.2, 41.0, 31.0, 22.9, 22.5 ppm.

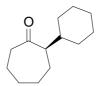
IR (film): 2959 (m), 2929 (m), 1702 (s), 1494 (w), 1456 (w), 1365 (m), 1173 (m), 1076 (m) cm⁻¹.

MS (EI, 70 eV), *m/z* (%): 202 (M⁺, 100), 146 (17), 133 (71), 118 (21), 98 (42), 91 (19), 69 (22).

C₁₄H₁₈O HRMS (EI): Calcd.: 202.1358

Found: 202.1352

(2R)-2-Cyclohexylcycloheptanone (52i)



- a) Prepared according to TP 7 from (7R)-7-cyclohexyl-1-iodocycloheptene (48h) (152 mg, 0.50 mmol), THF (4 mL), t-BuLi (1.60 M in pentane, 0.63 mL, 1.0 mmol, 2.0 equiv), $(TMSO)_2$ (neat, 0.16 mL, 0.75 mmol, 1.50 equiv). The resulting silyl enol ether in THF (2 mL) was treated with a HF-pyridine complex (70%) (0.02 mL, 0.50 mmol) in dry pyridine (0.4 mL). After purification by column chromatography (silica gel, 10% Et₂O:pentane), the ketone (R)-52i was obtained as a colourless oil (74 mg, 76% yield, 97% ee).
- b) Prepared according to TP 8 from (7R)-7-cyclohexyl-1-iodocycloheptene (48h) (122 mg, 0.4 mmol), THF (3.2 mL), t-BuLi (1.60 M in pentane, 0.50 mL, 0.80 mmol), B(OMe)₃ (neat, 0.11 mL, 1.0 mmol, 2.50 equiv) and a suspension of NaBO₃·4H₂O (10.0 equiv, 615 mg, 4.0 mmol) in H₂O (4.8 mL). After purification by column chromatography (silica gel, 10% Et₂O:pentane), the ketone (R)-52i was obtained as a colourless oil (47 mg, 60% yield, 97% ee).

GC (Chirasil-Dex CB, 25 mm x 0.25 mm); conditions: 60 °C (1 min), ramp of 2 °C/ min to 160 °C; t_R (min) = 44.308 (minor), 44.411 (major).

 $[\alpha]_D^{20} + 87$ (c 0.284, CH₂Cl₂)

¹**H NMR** (CDCl₃, 300 MHz): δ = 2.45 (dt, J = 2.88, 12.0 Hz, 1H), 2.32-2.21 (m, 1H), 2.19-2.07 (m, 1H), 1.94-1.72 (m, 4H), 1.71-1.38 (m, 7H), 1.38-1.00 (m, 6H), 1.00-0.80 (m, 2H) ppm.

ppm. ¹³C NMR (CDCl₃, 75 MHz): δ = 217.5, 59.6, 43.1, 40.9, 31.7, 30.5, 30.3, 28.2, 28.1, 26.76 (2

carbons), 26.73, 26.0 ppm.

IR (film): 2924 (s), 2852 (s), 1702 (s), 1450 (s), 1342 (m), 1323 (m), 1166 (m), 936 (m) cm⁻¹. **MS** (EI, 70 eV), m/z (%): 194 (M⁺, 1), 151 (3), 123 (3), 112 (100), 97 (11), 84 (14), 67 (8).

C₁₃H₂₂O HRMS (EI): Calcd.: 194.1671

Found: 194.1740

(2S)-2-(2-Phenylethyl)cyclohexanone (52j)

Prepared according to TP 8 from {2-[(1S)-2-iodocyclohex-2-en-1-yl]ethyl}benzene (**48e**) (156 mg, 0.50 mmol, 1.0 equiv), THF (4 mL), t-BuLi (1.60 M in pentane, 0.63 mL, 1.0 mmol, 2.0 equiv), B(OMe)₃ (neat, 0.14 mL, 1.25 mmol, 2.50 equiv) and a suspension of NaBO₃·4H₂O (769 mg, 5.0 mmol, 10.0 equiv) in H₂O (6 mL). After purification by column chromatography (silica gel, 10% Et₂O:pentane), the ketone (S)-**52j** was obtained as a colourless oil (62 mg, 61% yield, 95% ee).

GC (Chirasil-Dex CB, 25 mm x 0.25 mm); conditions: 60 °C (1 min), ramp of 2 °C/ min to 160 °C; t_R (min) = 50.501 (minor), 50.712 (major).

 $[\alpha]_D^{20}$ -6.4 (c 0.28, CH₂Cl₂)

¹**H NMR** (CDCl₃, 300 MHz): δ = 7.24-7.16 (m, 2H), 7.14-7.06 (m, 3H), 2.56 (t, J = 7.85 Hz, 2H), 2.38-2.28 (m, 1H), 2.28-2.14 (m, 2H), 2.14-2.02 (m, 2H), 2.02-1.92 (m, 1H), 1.84-1.72 (m, 1H), 1.70-1.48 (m, 2H), 1.48-1.28 (m, 2H) ppm.

¹³C NMR (CDCl₃, 75 MHz): δ = 213.5, 142.5, 128.8 (2 carbons), 128.7 (2 carbons), 126.2, 50.3, 42.5, 34.4, 33.6, 31.6, 28.4, 25.3 ppm.

IR (film): 2931 (m), 1705 (s), 1449 (m), 1128 (m), 748 (m), 698 (s) cm⁻¹.

MS (EI, 70 eV), *m/z* (%): 202 (M⁺, 6), 129 (1), 117 (3), 104 (9), 98 (100), 91 (9), 83 (8), 70 (8), 65 (4).

 $C_{14}H_{18}O$ HRMS (EI): Calcd.: 202.1358

Found: 202.1369

(2S)-2-Benzylcyclohexanone (52k)

Prepared according to TP 8 from {[(1*S*)-2-iodocyclohex-2-en-1-yl]methyl}benzene (**48f**) (87 mg, 0.29 mmol, 1.0 equiv), THF (2.3 mL), *t*-BuLi (1.60 M in pentane, 0.40 mL, 0.58 mmol,

2.0 equiv), B(OMe)₃ (neat, 0.08 mL, 0.73 mmol, 2.50 equiv) and a suspension of NaBO₃·4H₂O (446 mg, 2.90 mmol, 10.0 equiv) in H₂O (3.5 mL). After purification by column chromatography (silica gel, 10% Et₂O:pentane), the ketone (S)-52k was obtained as a colourless oil (25 mg, 45% yield, 55% ee).

GC (Chirasil-Dex CB, 25 mm x 0.25 mm); conditions: 60 °C (1 min), ramp of 2 °C/ min to 160 °C; t_R (min) = 45.702 (minor), 46.003 (major).

 $[\alpha]_D^{20}$ –20 (c 0.24, CH₂Cl₂)

¹**H NMR** (CDCl₃, 300 MHz): δ = 7.25-7.15 (m, 2H), 7.15-7.04 (m, 3H), 3.16 (dd, J = 4.64, 13.71 Hz, 1H), 2.55-2.41 (m, 1H), 2.41-2.18 (m, 3H), 2.05-1.89 (m, 2H), 1.81-1.70 (m, 1H), 1.69-1.42 (m, 2H), 1.37-1.17 (m, 1H) ppm.

¹³C NMR (CDCl₃, 75 MHz): δ = 212.9, 140.8, 129.5 (2 carbons), 128.7 (2 carbons), 126.3, 52.9, 42.5, 35.9, 33.8, 28.4, 25.4 ppm.

IR (film): 2933 (m), 1705 (s), 1495 (m), 1448 (m), 1128 (m), 731 (s), 698 (s) cm⁻¹.

MS (EI, 70 eV), *m/z* (%): 188 (M⁺, 99), 159 (25), 145 (17), 131 (18), 117 (26), 104 (13), 97 (35), 91 (100), 78 (9), 65 (11).

C₁₃H₁₆O HRMS (EI): Calcd.: 188.1201

Found: 188.1214

(2R)-2-But-3-envlcvclohexanone (52l)

0

Prepared according to TP 8 from (6R)-6-(but-3-en-1-yl)-1-iodocyclohexene (**48g**) (131 mg, 0.50 mmol, 1.0 equiv), THF (4 mL), t-BuLi (1.60 M in pentane, 0.63 mL, 1.0 mmol, 2.0 equiv), B(OMe)₃ (neat, 0.14 mL, 1.25 mmol, 2.50 equiv) and a suspension of NaBO₃·4H₂O (769 mg, 5.0 mmol, 10.0 equiv) in H₂O (6 mL). After purification by column chromatography (silica gel, 10% Et₂O:pentane), the ketone (R)-**52l** was obtained as a colourless oil (35 mg, 46% yield, 90% ee).

GC (Chirasil-Dex CB, 25 mm x 0.25 mm); conditions: 60 °C (1 min), ramp of 5 °C/ min to 160 °C; t_R (min) = 13.799 (major), 13.955 (minor).

 $[\alpha]_D^{20} + 15$ (c 0.26, CH₂Cl₂)

¹**H NMR** (CDCl₃, 300 MHz): δ = 5.80-5.62 (m, 1H), 5.00-4.84 (m, 2H), 2.37-2.15 (m, 3H), 2.10-1.71 (m, 6H), 1.69-1.50 (m, 2H), 1.40-1.12 (m, 2H) ppm.

¹³C **NMR** (CDCl₃, 75 MHz): δ = 213.6, 138.9, 115.1, 50.2, 42.4, 34.2, 31.6, 28.9, 28.4, 25.3 ppm.

IR (film): 2931 (m), 1708 (s), 1448 (m), 1126 (m), 995 (m), 908 (s) cm⁻¹.

MS (EI, 70 eV), *m/z* (%): 152 (M⁺, 8), 123 (1), 111 (2), 98 (100), 83 (18), 70 (23), 67 (9), 55 (13).

 $C_{10}H_{16}O$ HRMS (EI): Calcd.: 152.1201

Found: 152.1196

(2R)-3,3-Dimethyl-2-isopropylcyclohexanone (52m)

Prepared according to TP 8 from (6R)-5,5-dimethyl-1-iodo-6-isopropylcyclohexene (**28b**) (139 mg, 0.50 mmol, 1.0 equiv), THF (4 mL), t-BuLi (1.60 M in pentane, 0.63 mL, 1.0 mmol, 2.0 equiv), B(OMe)₃ (neat, 0.14 mL, 1,25 mmol, 2.50 equiv) and a suspension of NaBO₃·4H₂O (769 mg, 5.0 mmol, 10.0 equiv) in H₂O (6 mL). After purification by column chromatography (silica gel, pentane), the ketone (R)-**52m** was obtained as a colourless oil (47 mg, 56% yield, 98% ee).

GC (Chirasil-Dex CB, 25 mm x 0.25 mm); conditions: 60 °C (1 min), ramp of 5 °C/ min to 160 °C; t_R (min) = 13.746 (major), 13.908 (minor).

 $[\alpha]_D^{20} + 112$ (c 0.26, CH₂Cl₂)

¹**H NMR** (CDCl₃, 300 MHz): δ = 2.28-2.23 (m, 2H), 2.06-1.94 (m, 1H), 1.92-1.87 (br, d, J = 6.2 Hz, 1H), 1.85-1.75 (m, 2H), 1.75-1.65 (m, 1H), 1.44-1.36 (m, 1H), 1.03 (d, J = 6.78 Hz, 3H), 1.01 (s, 3H), 0.94 (s, 3H), 0.93 (d, J = 6.78 Hz, 3H) ppm.

¹³C NMR (CDCl₃, 75 MHz): δ = 215.0, 67.4, 41.5, 38.8, 37.3, 29.6, 27.6, 26.8, 25.1, 22.5, 21.6 ppm.

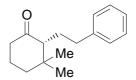
IR (film): 2957 (m), 1704 (s), 1462 (m), 1388 (m), 1370 (w), 1222 (w), 1071 (w) cm⁻¹.

MS (EI, 70 eV), *m/z* (%): 168 (M⁺, 26), 153 (25), 135 (11), 125 (27), 111 (100), 98 (18), 83 (20), 69 (23), 55 (16).

C₁₁H₂₀O HRMS (EI): Calcd.: 168.1514

Found: 168.1525

(2R)-3,3-Dimethyl-2-(2-phenylethyl)cyclohexanone (52n)



Prepared according to TP 8 from $\{2-[(1R)-2-iodo-6,6-dimethylcyclohex-2-en-1-yl]ethyl\}$ benzene (**28j**) (170 mg, 0.50 mmol, 1.0 equiv), THF (4 mL), t-BuLi (1.60 M in pentane, 0.63 mL, 1.0 mmol, 2.0 equiv), B(OMe)₃ (neat, 0.14 mL, 1,25 mmol, 2.50 equiv) and a suspension of NaBO₃·4H₂O (769 mg, 5.0 mmol, 10.0 equiv) in H₂O (6 mL). After purification by column chromatography (silica gel, 10% Et₂O:pentane), the ketone (R)-**52n** was obtained as a colourless oil (75 mg, 65% yield, 97% ee).

GC (Chirasil-Dex CB, 25 mm x 0.25 mm); conditions: 60 °C (1 min), ramp of 2 °C/ min to 160 °C; t_R (min) = 52.226 (minor), 52.735 (major). $[\alpha]_D^{20} - 9$ (c 0.3, CH₂Cl₂)

¹**H NMR** (CDCl₃, 300 MHz): δ = 7.26-7.16 (m, 2H), 7.16-7.06 (m, 3H), 2.70-2.56 (m, 1H), 2.36-2.12 (m, 3H), 2.08 (br, d, J = 10.62 Hz, 1H), 2.03-1.64 (m, 3H), 1.62-1.44 (m, 3H), 0.93 (s, 3H), 0.69 (s, 3H) ppm.

¹³C NMR (CDCl₃, 75 MHz): δ = 213.6, 142.8, 128.8 (2 carbons), 128.7 (2 carbons), 126.1, 60.6, 41.8, 40.1, 39.6, 35.3, 29.8, 26.4, 23.6, 22.4 ppm.

IR (film): 2956 (w), 1705 (s), 1455 (w), 746 (m), 698 (s) cm⁻¹.

MS (EI, 70 eV), m/z (%): 230 (M⁺, 1), 126 (28), 111 (100), 104 (3), 91 (9), 77 (1), 69 (3).

C₁₆H₂₂O HRMS (EI): Calcd.: 230.1671.

Found: 230.1684.

 $C_{16}H_{22}O$ Anal. Calcd.: C 83.43, H 9.63

Found: C 83.10, H 9.69

2-Iodo-3-methylcyclopent-2-en-1-one (55)

Prepared according to TP 1 from 3-methylcyclopent-2-en-1-one (4.90 mL, 50.0 mmol), CH_2Cl_2 (300 mL), PDC (5.64 g, 15.0 mmol) and I_2 (12.7 g, 50.0 mmol). The crude product was purified by column chromatography (silica gel, 10% Et_2O :pentane) to afford the product **55** as a white solid (6.16 g, 55% yield).

The data were in agreement with those reported. 126

 $mp = 44.6-46.9 \, ^{\circ}C$

¹**H** NMR (CDCl₃, 300 MHz): $\delta = 2.75-2.66$ (m, 2H), 2.56-2.48 (m, 2H), 2.16 (s, 3H) ppm.

¹³C NMR (CDCl₃, 75 MHz): $\delta = 204.0$, 180.2, 103.0, 34.70, 33.58, 22.49 ppm.

IR (film): 1695 (s), 1600 (s), 1426 (m), 1259 (m), 1156 (m) cm⁻¹.

MS (EI, 70 eV), m/z (%): 222 (M⁺, 100), 207 (4), 179 (3), 166 (2), 95 (13), 67 (22), 65 (6), 41 (17).

C₆H₇IO HRMS (EI): Calcd.: 221.9542

Found: 221.9536

(1*S*)-2-Iodo-3-methylcyclopent-2-en-1-ol (56)

Prepared according to TP 2 from (R)-diphenylprolinol (253 mg, 1.0 mmol, 5 mol%), THF (20 mL), B(OMe)₃ (0.12 mL, 1.0 mmol, 5 mol%), borane-N,N-diethylaniline complex (3.56 mL, 20.0 mmol, 1.0 equiv) and the solution of 2-iodo-3-methylcyclopent-2-en-1-one ($\mathbf{55}$) (4.44 g, 20.0 mmol) in THF (20 mL). The reaction mixture was continuously stirred for 1 h then was carefully quenched with MeOH (9 mL). The crude product was purified by column chromatography (silica gel, 25% Et₂O:pentane) to afford the product (S)- $\mathbf{56}$ as a white solid (3.0 g, 67% yield).

GC (Chirasil Dex CB, 25 mm x 0.25 mm); conditions: 60 $^{\circ}$ C (1 min), ramp of 20 $^{\circ}$ C/min to 160 $^{\circ}$ C: t_R /min = 6.868 (major), 6.960 (minor); 96% *ee*.

mp = 92.6-94.6 °C

 $[\alpha]_D^{20}$ –16 (c 0.5, CH₂Cl₂)

¹**H NMR** (CDCl₃, 300 MHz): $\delta = 4.68$ -4.58 (m, 1H), 2.54-2.38 (m, 1H), 2.36-2.16 (m, 2H), 1.94-1.76 (m, 2H), 1.75 (s, 3H) ppm.

¹³C NMR (CDCl₃, 75 MHz): $\delta = 148.7$, 99.0, 83.2, 35.6, 32.3, 19.6 ppm.

IR (film): 3401 (s), 2936 (s), 1435 (m), 1102 (m), 1056 (m), 1008 (m) cm⁻¹.

¹²⁶ Shipe, W. D.; Sorensen, E. J. Org. Lett. **2002**, 4, 2063.

MS (EI, 70 eV), *m/z* (%): 224 (M⁺, 64), 208 (6), 127 (5), 97 (100), 79 (16), 67 (8), 53 (12).

 C_6H_9IO HRMS (EI): Calcd.: 223.9698

Found: 223.9696

C₆H₉IO Anal. Calcd.: C 32.17, H 4.05

Found: C 32.40, H 3.81

(1S)-2-Iodo-3-methylcyclopent-2-en-1-yl 2,3,4,5,6-pentafluorobenzoate (57)

Pyridine (1.30 equiv, 0.53 mL, 6.50 mmol), DMAP (0.10 equiv, 61 mg, 0.50 mmol) and pentafluorobenzoyl chloride (1.30 equiv, 0.94 mL, 6.50 mmol) were added to the solution of (1*S*)-2-iodo-3-methylcyclopent-2-en-1-ol (**56**) (1.12 g, 5.0 mmol) in dry Et₂O (30 mL) at 25 °C. The resulting suspension was stirred at 25 °C for 3 h. The reaction mixture was poured into a saturated NH₄Cl solution (20 mL), extracted with Et₂O (3 x 20 mL). The combined organic phase was washed with brine and dried over Na₂SO₄ anhydrous. The crude product was purified by column chromatography (silica gel, 5% Et₂O:pentane) to afford the product (*S*)-**57** as a pale yellow solid (1.78 g, 85% yield).

HPLC (Chiralcel OD-H; heptane:i-PrOH = 95:5, 0.5 mL/min): t_R /min = 10.402 (major), 11.204 (minor); 97% ee.

mp = 38.8-40.4 °C

 $[\alpha]_D^{20}$ -6.8 (c 0.5, CH₂Cl₂)

¹**H NMR** (CDCl₃, 600 MHz): δ = 5.98-5.89 (m, 1H), 2.60-2.41 (m, 2H), 2.37-2-24 (m, 1H), 2.06-1.93 (m, 1H), 1.86-1.78 (m, 3H) ppm.

¹³C NMR (CDCl₃, 150 MHz): δ = 159.1, 154.0, 147.3, 144.0, 141.8, 139.8, 136.4, 108.9, 89.2, 88.5, 35.7, 30.7, 19.7 ppm.

IR (film): 1723 (s), 1650 (m), 1493 (s), 1322 (s), 986 (s) cm⁻¹.

MS (EI, 70 eV), *m/z* (%): 291 (43), 205 (15), 195 (100), 168 (10), 117 (7), 79 (38).

C₁₃H₈F₅IO₂ Anal. Calcd.: C 37.35, H 1.93 Found: C 37.29, H 1.98

(5S)-1-Iodo-5-methyl-5-pentylcyclopentene (58)

A flame-dried round bottom flask equipped with a magnetic stirring bar, an argon inlet and a rubber septum was charged with a CuCN·2LiCl solution (1.0 M in THF, 0.60 mL, 0.60 mmol, 1.20 equiv) and cooled to 0 °C (ice-bath). A dipentylzinc solution (5.60 M in THF, 0.21 mL, 1.20 mmol, 2.40 equiv) was added dropwise, and the reaction mixture was stirred at 0 °C for 10 min. The ice-bath was removed and a THF (1 mL) solution of (1S)-2-iodo-3-methyl-cyclopenten-1-yl 2,3,4,5,6-pentafluorobenzoate (57) (96% *ee*, 209 mg, 0.50 mmol, 1.0 equiv) was added dropwise. The reaction mixture was stirred at 25 °C for 4 h. A saturated aqueous NH₄Cl solution (20 mL) was added followed by 25% aqueous NH₃ solution (1 mL). The reaction mixture was stirred at 25 °C until the copper salts had dissolved then extracted with

Et₂O (3 x 20 mL). The combined organic phase was washed with brine and dried over Na₂SO₄ anhydrous. Evaporation of the solvents and the purification by column chromatography (silica gel, pentane) afforded the cyclopentenyl iodide (*S*)-**58** as a colourless oil (129 mg, 93% yield). **GC** (Chirasil-Dex CB, 25 mm x 0.25 mm); conditions: 60 °C (1 min), ramp of 20 °C/ min to 160 °C; $t_R(min) = 7.057$ (major), 7.151 (minor); 95% *ee*.

 $[\alpha]_D^{20} + 6.2 \text{ (c } 0.26, \text{CH}_2\text{Cl}_2)$

¹**H NMR** (CDCl₃, 300 MHz): δ = 5.95 (t, J = 2.54 Hz, 1H), 2.32-2.12 (m, 2H), 1.90-1.78 (m, 1H), 1.66-1.54 (m, 1H), 1.32-1.04 (m, 8H), 0.91 (s, 3H), 0.82 (t, J = 6.91 Hz, 3H) ppm.

¹³C NMR (CDCl₃, 75 MHz): $\delta = 138.3$, 111.0, 52.5, 40.6, 33.6, 32.8, 32.3, 27.6, 24.4, 23.0, 14.5 ppm.

IR (film): 2954 (s), 2925 (s), 2849 (s), 1738 (m), 1455 (m), 1374 (m), 1217 (m) cm⁻¹.

MS (EI, 70 eV), *m/z* (%): 278 (M⁺, 16), 207 (100), 192 (2), 151 (3), 91 (3), 80 (77).

C₁₁H₁₉I HRMS (EI): Calcd.: 278.0531

Found: 278.0544

(2S)-2-Methyl-2-pentylcyclopentanone (59)

Prepared according to TP 8 from (5S)-1-iodo-5-methyl-5-pentylcyclopentene (58) (217 mg, 0.78 mmol, 1.0 equiv), THF (6.2 mL), t-BuLi (1.88 M in pentane, 0.83 mL, 1.56 mmol, 2.0 equiv), B(OMe)₃ (neat, 0.22 mL, 1.95 mmol, 2.50 equiv) and a suspension of NaBO₃·4H₂O (1.20 g, 7.80 mmol, 10.0 equiv) in H₂O (9.4 mL). After purification by column chromatography (silica gel, 10% Et₂O:pentane), the ketone (S)-59 was obtained as a colourless oil (92 mg, 70% yield, 95% ee).

GC (Chirasil-Dex CB, 25 mm x 0.25 mm); conditions: 60 °C (1 min), ramp of 5 °C/ min to ${}^{\circ}$ C; t_R (min) = 14.223 (minor), 14.336 (major).

 $[\alpha]_D^{20} +53 \text{ (c } 0.24, \text{CH}_2\text{Cl}_2)$

¹**H NMR** (CDCl₃, 300 MHz): δ = 2.28-2.02 (m, 2H), 1.72 (m, 3H), 1.70-1.58 (m, 1H), 1.40-1.00 (m, 8H), 0.92 (s, 3H), 0.80 (t, J = 6.97 Hz, 3H) ppm.

¹³C NMR (CDCl₃, 75 MHz): δ = 224.3, 48.7, 38.1, 37.0, 36.0, 32.8, 24.3, 22.9, 22.2, 19.1, 14.4 ppm.

IR (film): 2958 (s), 2931 (s), 2860 (m), 1738 (s), 1461 (m), 1161 (w) cm⁻¹.

MS (EI, 70 eV), *m/z* (%): 99 (5), 98 (100), 83 (5), 69 (7), 56 (26).

C₁₁H₂₀O HRMS (EI): Calcd.: 168.1514 Found: 168.1516

(6S)-1-Iodo-6-(4-methylpentyl)cyclohexene (60)

Prepared according to TP 5 using (1S)-2-iodocyclohex-2-en-1-yl 2,3,4,5,6-pentafluorobenzoate ((S)-45) (98% ee, 418 mg, 1.0 mmol), NMP (1.1 mL), (4-methyl)pentylzinc iodide (1.68 M in THF, 1.90 mL, 2.0 mmol, 2.0 equiv) and a CuCN·2LiCl solution (1.0 M in THF, 2.0 mL, 2.0 mmol, 2.0 equiv). The resulting mixture was slowly warmed up to 25 $^{\circ}$ C and stirred for 15 h.

Purification by column chromatography (silica gel, pentane) afforded the cyclohexenyl iodide (S)-**60** as a colourless oil (257 mg, 88% yield, 96% ee).

GC (Chirasil-Dex CB, 25 mm x 0.25 mm); conditions: 40 °C (1 min), ramp of 20 °C/ min to 150 °C; $t_R(min) = 11.954$ (major), 12.167 (minor). $[\alpha]_D^{20} + 3.2$ (c 0.5, CH₂Cl₂)

¹**H NMR** (CDCl₃, 300 MHz): $\delta = 6.30$ (dt, J = 1.55, 3.6 Hz, 1H), 2.26-2.15 (m, 1H), 2.02-1.93 (m, 2H), 1.81-1.40 (m, 5H), 1.40-1.05 (m, 6H), 0.86-0.78 (m, 6H) ppm.

¹³C NMR (CDCl₃, 75 MHz): $\delta = 138.7$, 107.7, 45.3, 39.3, 35.3, 30.0, 28.5, 28.3, 24.9, 23.1, 22.9, 18.9 ppm.

IR (film): 2930 (s), 2858 (m), 1462 (w), 1384 (w), 1366 (w), 964 (w) cm⁻¹.

MS (EI, 70 eV), *m/z* (%): 292 (M⁺, 32), 208 (30), 165 (8), 149 (2), 123 (7), 109 (61), 95 (54), 81 (100), 67 (42), 55 (20).

C₁₂H₂₁I HRMS (EI): Calcd.: 292.0688 Found: 292.0705

(2R)-2-(4-Methylpentyl)cyclohexanone (61)

Prepared according to TP 7 from (6S)-1-iodo-6-(4-methylpentyl)cyclohexene (**60**) (247 mg, 0.85 mmol), THF (7 mL), *t*-BuLi (1.60 M in pentane, 1.06 mL, 2.0 equiv), (TMSO)₂ (neat, 0.27 mL, 1.28 mmol, 1.50 equiv). The resulting silyl enol ether in THF (3.5 mL) was treated with a HF-pyridine complex (70%) (0.04 mL, 0.85 mmol) in dry pyridine (0.7 mL). After purification by column chromatography (silica gel, 10% Et₂O:pentane), the ketone (*R*)-**61** was obtained as a colourless oil (138 mg, 89% yield, 95% *ee*).

GC (Chirasil-Dex CB, 25 mm x 0.25 mm); conditions: 40 °C (1 min), ramp of 3 °C/ min to 150 °C; t_R (min) = 31.815 (major), 32.077 (minor). $[\alpha]_D^{20} + 18$ (c 3.75, Et₂O)

¹**H NMR** (CDCl₃, 300 MHz): δ = 2.33-2.08 (m, 3H), 2.07-1.83 (m, 2H), 1.82-0.97 (m, 11H), 0.76 (d, J = 6.52 Hz, 6H) ppm.

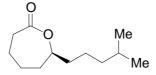
¹³C NMR (CDCl₃, 75 MHz): δ = 214.0, 51.2, 42.3, 39.4, 34.2, 30.0, 28.4, 28.2, 25.3, 25.2, 22.99, 22.94 ppm.

IR (film): 2932 (s), 2864 (m), 1712 (s), 1449 (w), 1366 (w), 1124 (w) cm⁻¹.

MS (EI, 70 eV), *m/z* (%): 182 (M⁺, 3), 149 (1), 121 (1), 111 (9), 98 (100), 83 (16), 70 (11), 55 (16).

C₁₂H₂₂O HRMS (EI): Calcd.: 182.1671 Found: 182.1679

(7R)-7-(4-Methylpentyl)oxepan-2-one (10-methyl-6-undecanolide; 62)



m-CPBA (70%, 200 mg, 1.16 mmol, 2.0 equiv) was added to a solution of (2R)-2-(4-methylpentyl)cyclohexanone (**61**; 106 mg, 0.58 mmol) in CH₂Cl₂(3 mL) at 0 °C. The reaction mixture was stirred at 25 °C for 18 h, and then was poured into an aqueous Na₂SO₃ solution (1 M), extracted with CH₂Cl₂ (3 x 25 mL). The combined organic phase was washed with a saturated NaHCO₃, brine and dried over anhydrous MgSO₄. Evaporation of the solvents and the purification by column chromatography (silica gel, 50% Et₂O:pentane) afforded the lactone (R)-**62** as a colourless oil (105 mg, 91% yield, 95% ee).

GC (Chirasil-Dex CB, 25 mm x 0.25 mm); conditions: 40 °C (1 min), ramp of 20 °C/ min to 160 °C; t_R (min) = 12.806 (major), 13.094 (minor).

 $[\alpha]_D^{20}$ –1.5 (c 3.2, Et₂O) [Lit. ⁷⁸ $[\alpha]_D^{25}$ -1.2 (c 3.2, Et₂O)]

¹**H NMR** (CDCl₃, 300 MHz): δ = 4.08-3.97 (br, s, 1H), 2.50-2.35 (m, 2H), 1.80-1.63 (m, 3H), 1.55-1.20 (m, 7H), 1.19-1.08 (m, 1H), 1.01-0.90 (m, 2H), 0.66 (d, J = 6.4 Hz, 6H) ppm.

¹³C NMR (CDCl₃, 75 MHz): δ = 177.3, 82.1, 40.2, 38.2, 36.5, 36.1, 29.9, 29.4, 24.8, 24.6, 24.11, 24.06 ppm.

IR (film): 2936 (s), 2867 (m), 1731 (s), 1448 (m), 1281 (m), 1256 (m), 1176 (m), 1014 (m) cm⁻¹.

MS (EI, 70 ev), *m/z* (%): 198 (M⁺, 1), 180 (1), 165 (2), 155 (4), 137 (4), 125 (5), 113 (43), 95 (8), 85 (100), 67 (3), 55 (30).

 $C_{12}H_{22}O_2$

HRMS (EI): Calcd.: 198.1620

Found: 198.1620

5. Formal total synthesis of (+)-estrone via asymmetric allylic substitution

cis-Hex-3-ene-2,5-dione (73)

A solution of magnesium methylperphthalate (MMPP) (12.4 g, 25.0 mmol, 0.50 equiv) in H_2O (100 mL) was added dropwise to a solution of 2,5-dimethylfuran (**72**) (5.33 mL, 50.0 mmol) in abs. EtOH (200 mL) at 25 °C. The reaction mixture was stirred at 25 °C for 12 h and then was extracted with CH_2Cl_2 (3 x 100 mL). The combined organic phase was washed with a saturated aqueous $NaHCO_3$ solution, brine and dried over $MgSO_4$ anhydrous. After evaporation of the solvents, the obtained cis-hex-3-ene-2,5-dione (**73**) was used in the next step without further purification. The crude product was identified by the NMR analysis and mass spectroscopy.

The data were in agreement with those reported. 100

¹**H NMR** (CDCl₃, 300 MHz): $\delta = 6.25$ (s, 2H), 2.22 (s, 6H) ppm. ¹³**C NMR** (CDCl₃, 75 MHz): $\delta = 200.9$ (2 carbons), 136.1 (2 carbons), 30.1 (2 carbons) ppm. **MS** (EI, 70 eV), m/z (%): 112 (M⁺, 15), 97 (100), 69 (36).

4-Hydroxy-3-methylcyclopent-2-en-1-one (rac-74)

The crude product of *cis*-3-hexene-2,5-dione (73) was slowly added over 2 h to a solution of 1% aqueous Na₂CO₃ (50 mL) which was heated at reflux. The reaction mixture was heated at reflux for 3 h. After cooling to 25 °C, the mixture was neutralized with 2 M HCl, extracted with EtOAc (3 x 50 mL). The combined organic phase was washed with brine and dried over Na₂SO₄ anhydrous. Removal of the solvents afforded the crude 4-hydroxy-3methylcyclopent-2-en-1-one (rac-74) as a brown oil, which was used in the next step without further purification. An analytical sample was obtained by column chromatography (silica gel, Et₂O).

The data were in agreement with those reported. 100

¹**H NMR** (CDCl₃, 300 MHz): $\delta = 5.92-5.86$ (m, 1H), 4.76-4.67 (br, s, 1H), 2.90-2.72 (br, s, 1H), 2.72 (dd, J = 6.19, 18.36 Hz, 1H), 2.25 (dd, J = 2.65, 18.36 Hz, 1H), 2.10 (br, s, 3H) ppm. ¹³**C NMR** (CDCl₃, 75 MHz): δ = 206.2, 177.8, 131.8, 73.0, 45.7, 16.2 ppm.

IR (neat): 3394 (br), 1683 (s), 1624 (m), 1379 (w), 1294 (w), 1194 (w), 1077 (w) cm⁻¹.

MS (EI, 70 eV), m/z (%): 112 (M⁺, 100), 97 (34), 84 (33), 69 (69), 55 (20).

4-[tert-Butyl(dimethyl)silyl]oxy-3-methylcyclopent-2-en-1-one (rac-75)

Imidazole (3.40 g, 50.0 mmol) was added to a solution of the crude product of 4-hydroxy-3methylcvclopent-2-en-1-one (rac-74) obtained as described above in DMF (60 mL) followed by gradually adding TBDMSCl (7.54 g, 50.0 mmol) at 25 °C. The reaction mixture was stirred at 25 °C for 12 h, then was poured into ice-cooled water, extracted with Et₂O (3 x 50 mL). The combined organic phase was washed with brine and dried over MgSO₄ anhydrous. Purification by column chromatography (silica gel, 25% Et₂O:pentane, 0.3% Et₃N) afforded 4-[tert-butyl(dimethyl)silyl]oxy-3-methylcyclopent-2-en-1-one (rac-75) as a brown oil (3.39) g, 30% yield, over 3 steps starting from 72).

¹**H NMR** (CDCl₃, 300 MHz): $\delta = 5.86-5.80$ (m, 1H), 4.66-4.59 (m, 1H), 2.62 (dd, J = 5.97, 17.91 Hz, 1H), 2.18 (dd, J = 2.88, 17.91 Hz, 1H), 2.05-1.95 (m, 3H), 0.82 (s, 9H), 0.05 (s, 3H), 0.02 (s, 3H) ppm.

¹³C NMR (CDCl₃, 75 MHz): $\delta = 205.6$, 177.9, 131.3, 73.3, 46.3, 26.0 (3 carbons), 18.4, 16.3, -4.2, -4.6 ppm.

IR (neat): 2956 (m), 2930 (m), 2858 (m), 1721 (s), 1630 (m), 1253 (m), 1094 (s), 839 (s) cm⁻¹. **MS** (EI, 70 eV), *m/z* (%): 211 (3), 169 (100), 127 (26), 95 (43), 75 (24).

 $C_{12}H_{22}O_2Si$ HRMS (EI): Calcd.: 226.1389

Found: 226.1402

4-{[tert-Butyl(dimethyl)silyl]oxy}-2-iodo-3-methylcyclopent-2-en-1-one (rac-76)

 I_2 (1.50 equiv, 4.76 g, 18.8 mmol) and PDC (0.30 equiv, 1.41 g, 3.75 mmol) were added to the solution of 4-{[tert-butyl(dimethyl)silyl]oxy}-3-methylcyclopent-2-en-1-one (rac-75) (2.75 g, 12.2 mmol) in dry CH_2Cl_2 (100 mL). The reaction flask was covered with an aluminium foil and the reaction mixture was stirred at 25 °C for 22 h. The progress of the reaction was followed by GC- or TLC-analysis. Additional I_2 (1.0 equiv, 3.10 mg, 12.2 mmol) was added and the reaction mixture was stirred for additional 24 h. The reaction mixture was filtered and the residue was washed with pentane. The combined organic phase was washed with H_2O , a saturated $Na_2S_2O_3$ solution, brine and dried over MgSO₄ anhydrous. After purification by column chromatography (silica gel, 25% Et_2O :pentane, 0.3% Et_3N), the product rac-76 was obtained as a yellow solid (3.31 g, 77% yield).

mp = 57.8-59.4 °C

¹**H NMR** (CDCl₃, 300 MHz): δ = 4.70-4.60 (m, 1H), 2.75 (dd, J = 6.08, 17.91 Hz, 1H), 2.26 (dd, J = 2.43, 17.91 Hz, 1H), 2.04 (s, 3H), 0.76 (s, 9H), 0.00 (s, 3H), -0.03 (s, 3H) ppm.

¹³C NMR (CDCl₃, 75 MHz): δ = 199.4, 179.8, 105.1, 73.9, 44.1, 26.0 (3 carbons), 19.3, 18.4, -4.2, -4.6 ppm.

IR (film): 2953 (m), 2930 (m), 1705 (s), 1615 (m), 1253 (m), 1088 (m), 886 (m), 840 (m) cm⁻¹.

MS (EI, 70 eV), *m/z* (%): 352 (M⁺, 1), 337 (2), 295 (100), 253 (46), 221 (21), 168 (18), 75 (49).

 $C_{12}H_{21}IO_2Si$ HRMS (EI): Calcd.: 352.0356

Found: 352.0350

The asymmetric reduction of rac-76

A flame-dried round bottom flask equipped with a magnetic stirring bar, an argon inlet and a rubber septum was charged with (*S*)-diphenylprolinol (60 mg, 0.23 mmol, 5 mol%) and THF (4.3 mL). B(OMe)₃ (27 μL, 0.23 mmol, 5 mol%) was added to the reaction mixture, and then it was stirred at 25 °C for 1 h. The borane-*N*,*N*-diethylaniline complex (0.83 mL, 4.66 mmol) was added dropwise followed by the slow addition of a solution of 4-{[*tert*-butyl(dimethyl)silyl]oxy}-3-methylcyclopent-2-en-1-one (*rac*-**76**) (1.64 g, 4.66 mmol) in THF (4.3 mL) over 30 min. The reaction mixture was stirred at 25 °C for 1.5 h then was carefully quenched with MeOH (2.1 mL). The solvents were evaporated under reduced pressure. The residue oil was partitioned between H₂O and Et₂O. The organic phase was collected and the aqueous phase was further extracted with Et₂O (3 x 25 mL). The combined organic phase was washed with 7% Na₂CO₃ solution, brine and dried over Na₂SO₄ anhydrous. After removal of the solvents, the crude product obtained as the mixture of the diastereoisomers was purified by column chromatography (silica gel, 20% Et₂O:pentane) to give the alcohols **77a** and **77b** in 94% total yield.

(1R,4S)-4-{[tert-Butyl(dimethyl)silyl]oxy}-2-iodo-3-methylcyclopent-2-en-1-ol (77a)

The product was obtained in pure form as a white solid (750 mg, 46% yield, 84% ee).

mp = 94.3-95.6 °C

HPLC (Chiralcel OD, heptane:i-PrOH = 99:1, 0.4 mL/min); t_R (min) = 30.63 (minor), 36.43 (major).

 $[\alpha]_D^{20} + 2 (c 0.3, CH_2Cl_2)$

¹**H NMR** (CDCl₃, 300 MHz): δ = 4.40-4.29 (m, 2H), 2.68 (dt, J = 7.19, 13.33 Hz, 1H), 1.98-1.80 (br, s, 1H), 1.71 (s, 3H), 1.62 (dt, J = 5.20, 13.33 Hz, 1H), 0.80 (s, 9H), 0.00 (s, 3H), -0.01 (s, 3H) ppm.

¹³C NMR (CDCl₃, 75 MHz): δ = 150.5, 104.1, 78.8, 76.5, 43.8, 26.1 (3 carbons), 18.5, 16.9, -4.1, -4.5 ppm.

IR (neat): 3435 (s), 1254 (m), 1112 (m), 1066 (s), 994 (s), 866 (s), 836 (s), 783 (s) cm⁻¹.

MS (EI, 70 eV), *m/z* (%): 297 (32), 279 (5), 170 (17), 95 (5), 75 (100).

 $C_{12}H_{23}IO_2Si$ HRMS (EI): Calcd.: 353.0434 [M-H]⁺

Found: 353.0444 [M-H]⁺

C₁₂H₂₃IO₂Si Anal. Calcd.: C 40.68, H 6.54

Found: C 40.75, H 6.53

(1R,4R)-4-{[tert-Butyl(dimethyl)silyl]oxy}-2-iodo-3-methylcyclopent-2-en-1-ol (77b)

The product was obtained in pure form as a white solid (800 mg, 49% yield, 99% ee).

mp = 75.4-76.5 °C

HPLC (Chiralcel OD, heptane:*i*-PrOH = 95:5, 0.5 mL/min); t_R (min) = 10.21 (major). $\left[\alpha\right]_D^{20} + 36$ (c 0.3, CH₂Cl₂)

¹**H NMR** (CDCl₃, 300 MHz): δ = 4.71-4.60 (m, 2H), 2.20 (ddd, J = 2.27, 6.75, 13.95 Hz, 1H), 1.99 (ddd, J = 4.28, 7.02, 13.95 Hz, 1H), 1.78 (br, s, 1H), 1.70 (s, 3H), 0.80 (s, 9H), 0.00 (s, 3H), -0.01 (s, 3H) ppm.

¹³C NMR (CDCl₃, 75 MHz): δ = 151.8, 103.1, 81.0, 77.1, 43.6, 26.1 (3 carbons), 18.5, 16.9, -4.2, -4.5 ppm.

IR (neat): 3292 (s), 1249 (m), 1068 (s), 1049 (s), 887 (s), 843 (s), 773 (s) cm⁻¹.

MS (EI, 70 eV), m/z (%): 354 (M⁺, 1), 297 (56), 279 (16), 205 (10), 170 (38), 96 (9), 75 (100).

C₁₂H₂₃IO₂Si HRMS (EI): Calcd.: 354.0512 Found: 354.0515

(1R,4S)-4-{[tert-Butyl(dimethyl)silyl]oxy}-2-iodo-3-methylcyclopent-2-en-1-yl 2,3,4,5,6-pentafluorobenzoate (78a)

Pyridine (1.30 equiv, 0.30 mL, 3.67 mmol), DMAP (0.10 equiv, 34 mg, 0.28 mmol) and pentafluorobenzoyl chloride (1.30 equiv, 0.53 mL, 3.67 mmol) were added to the solution of (1*R*,4*S*)-4-{[*tert*-butyl(dimethyl)silyl]oxy}-2-iodo-3-methylcyclopent-2-en-1-ol (**77a**) (1.0 g, 2.82 mmol) in dry Et₂O (17 mL) at 25 °C. The resulting suspension was stirred at 25 °C for 2 h, and then was poured into a saturated NH₄Cl solution. The mixture was extracted with Et₂O (3 x 25 mL). The combined organic phase was washed with a saturated NaHCO₃ solution,

brine and dried over MgSO₄ anhydrous. Purification by column chromatography (silica gel, 10% CH₂Cl₂:pentane) afforded the product **78a** as a white solid (1.41 g, 91% yield, 81% *ee*).

 $mp = 40.9-42.8 \, {}^{\circ}C$

HPLC (Chiralcel OD, heptane:i-PrOH = 99:1, 0.5 mL/min); t_R (min) = 8.93 (minor), 12.47 (major).

 $[\alpha]_D^{20}$ –2 (c 0.3, CH₂Cl₂)

¹**H NMR** (CDCl₃, 300 MHz): δ = 5.71-5.66 (m, 1H), 4.44-4.37 (m, 1H), 2.90 (dt, J = 7.30, 13.71 Hz, 1H), 1.80-1.69 (m, 4H), 0.79 (s, 9H), 0.00 (s, 3H), -0.02 (s, 3H) ppm.

¹³C NMR (CDCl₃, 75 MHz): δ = 159.0, 154.5, 147.7, 141.6, 139.8, 136.4, 134.9, 108.5, 94.1, 82.7, 76.2, 41.7, 26.1 (3 carbons), 18.4, 17.0, -4.2, -4.5 ppm.

IR (neat): 1740 (s), 1497 (s), 1354 (m), 1323 (m), 1225 (s), 1085 (s), 990 (s), 882 (s), 836 (s), 777 (s) cm⁻¹.

MS (EI, 70 eV), *m/z* (%): 491 (3), 269 (100), 195 (15), 168 (10), 75 (14).

 $C_{19}H_{22}F_5IO_3Si$

Anal.

Calcd.: C 41.62, H 4.04

Found: C 41.63, H 4.39

(1R,4R)-4-{[tert-Butyl(dimethyl)silyl]oxy}-2-iodo-3-methylcyclopent-2-en-1-yl 2,3,4,5,6-pentafluorobenzoate (78b)

Pyridine (1.30 equiv, 0.53 mL, 6.50 mmol), DMAP (0.10 equiv, 73 mg, 0.50 mmol) and pentafluorobenzoyl chloride (1.30 equiv, 0.94 mL, 6.50 mmol) were added to the solution of (1*R*,4*R*)-4-{[tert-butyl(dimethyl)silyl]oxy}-2-iodo-3-methylcyclopent-2-en-1-ol (**77b**) (1.77 g, 5.0 mmol) in dry Et₂O (34 mL) at 25 °C. The resulting suspension was stirred at 25 °C for 2 h, and then was poured into a saturated NH₄Cl solution. The mixture was extracted with Et₂O (3 x 25 mL). The combined organic phase was washed with a saturated NaHCO₃ solution, brine and dried over MgSO₄ anhydrous. Purification by column chromatography (silica gel, 10% CH₂Cl₂:pentane) afforded the product **78b** as a white solid (2.47 g, 90% yield, 99% *ee*).

mp = 56.3-57.4 °C

HPLC (Chiralcel OD-H, heptane:*i*-PrOH = 99:1, 0.4 mL/min); t_R (min) = 12.82 (major). [α]_D²⁰+34 (c 0.3, CH₂Cl₂)

¹**H NMR** (CDCl₃, 600 MHz): 5.92 (m, 1H), 4.77-4.71 (m, 1H), 2.30 (ddd, J = 1.67, 6.91, 14.40 Hz, 1H), 2.17 (ddd, J = 4.50, 6.91, 14.40 Hz, 1H), 2.06 (s, 3H), 0.79 (s, 9H), 0.00 (s, 3H), -0.02 (s, 3H) ppm.

¹³C NMR (CDCl₃, 150 MHz): δ = 159.2, 157.1, 146.5, 144.5, 142.7, 139.0, 137.2, 108.6, 93.0, 86.0, 76.6, 42.0, 26.1 (3 carbons), 18.5, 17.0, -4.2, -4.5 ppm.

IR (neat): 1739 (s), 1498 (s), 1354 (m), 1323 (s), 1225 (s), 1084 (s), 990 (s), 882 (s), 836 (s), 777 (s) cm⁻¹.

MS (EI, 70 eV), *m/z* (%): 491 (3), 473 (4), 421 (2), 336 (31), 279 (16), 195 (46), 168 (38), 75 (100).

C₁₉**H**₂₂**F**₅**IO**₃**Si** Anal. Calcd.: C 41.62, H 4.04

Found: C 41.67, H 4.25

(1S,2R)-tert-Butyl[(3-iodo-2-methyl-2-pentylcyclopent-3-en-1-yl)oxy]dimethylsilane (79a)

A flame-dried round bottom flask equipped with a magnetic stirring bar, an argon inlet and a rubber septum was charged with a CuCN·2LiCl solution (1.0 M in THF, 0.75 mL, 0.75 mmol, 1.50 equiv). The solution was cooled to 0 °C in an ice bath, and then dipentylzinc (5.60 M in THF, 0.21 mL, 1.20 mmol, 2.40 equiv) was added. The reaction mixture was stirred at 0 °C for 10 min. The ice bath was removed then the solution of (1*R*,4*S*)-4-{[*tert*-butyl(dimethyl)silyl]oxy}-2-iodo-3-methylcyclopent-2-en-1-yl 2,3,4,5,6-pentafluorobenzoate (78a) (274 mg, 0.50 mmol) in THF (1 mL) was added dropwise at 25 °C. The reaction mixture was stirred at 25 °C for 12 h, and then was poured into a saturated NH₄Cl solution (contained 25 % of aqueous NH₃). The mixture was extracted with Et₂O (3 x 25 mL). The combined organic phase was washed with brine and dried over MgSO₄ anhydrous. After purification by column chromatography (silica gel, pentane), the product 79a was obtained as a colourless oil (110 mg, 54% yield, 81% *ee*).

GC (Chirasil-Dex CB, 25 mm x 0.25 mm); conditions: 60 °C (1 min), ramp of 5 °C/min to 140 °C (20 min), ramp of 1 °C/min to 160 °C (30 min); t_R (min) = 42.322 (minor), 42.777 (major).

 $[\alpha]_D^{20} + 0.71$ (c 0.28, CH₂Cl₂)

¹**H NMR** (CDCl₃, 300 MHz): 5.96 (t, J = 2.53 Hz, 1H), 4.17 (t, J = 6.82 Hz, 1H), 2.43 (ddd, J = 2.53, 6.82, 15.6 Hz, 1H), 2.14 (ddd, J = 2.53, 6.82, 15.6 Hz, 1H), 1.36-1.08 (m, 8H), 0.88-0.78 (m, 15H), -0.001 (s, 3H), -0.012 (s, 3H) ppm.

¹³C NMR (CDCl₃, 75 MHz): 135.5, 109.6, 72.9, 54.8, 42.3, 38.7, 32.9, 26.1 (3 carbons), 24.2, 23.0, 19.8, 18.4, 14.5, -4.0, -4.6 ppm.

IR (neat): 2927 (m), 1250 (m), 1115 (s), 864 (s), 834 (s), 773 (s) cm⁻¹.

MS (EI, 70 eV), *m/z* (%): 408 (M⁺, 1), 393 (3), 351 (100), 281 (70), 211 (6), 75 (69).

C₁₇H₃₃IOSi HRMS (EI): Calcd.: 408.1345

Found: 408.1307

 $(1R,2R)\text{-}tert\text{-}Butyl[(3\text{-}iodo\text{-}2\text{-}methyl\text{-}2\text{-}pentylcyclopent\text{-}3\text{-}en\text{-}1\text{-}yl)oxy}] dimethylsilane (79b)$

A flame-dried round bottom flask equipped with a magnetic stirring bar, an argon inlet and a rubber septum was charged with a CuCN·2LiCl solution (1.0 M in THF, 0.75 mL, 0.75 mmol, 1.50 equiv). The solution was cooled to 0 °C in an ice bath and then dipentylzinc (5.60 M in THF, 0.21 mL, 1.20 mmol, 2.40 equiv) was added. The reaction mixture was stirred at 0 °C for 10 min. The ice bath was removed then the solution of (1*R*,4*R*)-4-{[*tert*-butyl(dimethyl)silyl]oxy}-2-iodo-3-methylcyclopent-2-en-1-yl 2,3,4,5,6-pentafluorobenzoate (78b) (274 mg, 0.50 mmol) in THF (1 mL) was added dropwise at 25 °C. The reaction mixture was stirred at 25 °C for 12 h, then was poured into a saturated NH₄Cl solution (contained 25 % of aqueous NH₃). The mixture was extracted with Et₂O (3 x 25 mL). The combined organic phase was washed with brine and dried over MgSO₄ anhydrous. After

purification by column chromatography (silica gel, pentane), the product **79b** was obtained as a colourless oil (138 mg, 68% yield, 99% *ee*).

GC (Chirasil-Dex CB, 25 mm x 0.25 mm); conditions: 60 °C (1 min), ramp of 5 °C/min to 140 °C (20 min), ramp of 1 °C/min to 160 °C (30 min); t_R (min) = 39.628 (major). [α]_D²⁰+1.9 (c 0.32, CH₂Cl₂)

¹**H NMR** (CDCl₃, 300 MHz): 6.02 (dd, J = 2.10, 2.64 Hz, 1H), 4.04 (t, J = 7.80 Hz), 2.39 (ddd, J = 2.64, 7.80, 15.68 Hz, 1H), 2.14 (ddd, J = 2.10, 7.80, 15.68 Hz, 1H), 1.50-1.02 (m, 8H), 0.92 (s, 3H), 0.86-0.76 (m, 12H), -0.009 (s, 3H), -0.032 (s, 3H) ppm.

¹³C NMR (CDCl₃, 75 MHz): 135.8, 108.9, 73.5, 54.5, 43.4, 35.9, 33.2, 28.0, 26.1 (3 carbons), 24.5, 23.0, 18.3, 14.5, -4.2, -4.6 ppm.

IR (neat): 1462 (w), 1256 (m), 1112 (s), 862 (s), 835 (s), 809 (m), 773 (s) cm⁻¹.

MS (EI, 70 eV), *m/z* (%): 393 (2), 351 (84), 281 (100), 211 (8), 184 (5), 149 (6), 73 (24).

 $C_{17}H_{33}IOSi$ HRMS (EI): Calcd.: 407.1267 [M-H]⁺ Found: 407.1277 [M-H]⁺

Enzymatic resolution of 4-hydroxy-3-methylcyclopent-2-enone (*rac-74*) via porcine pancreatic lipase (PPL) in vinyl acetate.

A mixture of 4-hydroxy-3-methylcyclopent-2-enone (*rac*-**74**) (1.21 g, 10.8 mmol) and porcine pancreatic lipase (PPL; 1.21 g) in vinyl acetate (30 mL) was stirred at 25 °C. The separation of the alcohol *rac*-**74** was not possible under a variety of conditions by HPLC or capillary GC. Therefore the course of the reaction (the conversion and the enantiomeric excess) was monitored from the corresponding acetate (**80**) by using HPLC (chiracel OJ column, *i*-PrOH:heptane, 10:90, flow rate 0.5 mL/min). An additional portion of PPL (1.2 g)

was added after stirring for 4 days (14% conversion, 100% *ee* of the resulting acetate (*R*)-**80**), and the reaction mixture was stirred for additional 5 days. The crude mixture was then filtered. The residue was washed with CH₂Cl₂. The combined filtrate was concentrated to give the crude product which was purified by column chromatography (silica gel, Et₂O) to give the acetate (*R*)-**80** (437 mg, 26% yield, 91% *ee*) and the unreacted alcohol (*S*)-**74** (706 mg, 6.3 mmol, 58% recovered). The unreacted alcohol was again submitted to enzymatic resolution conditions as described above. Purification by column chromatography (silica gel, Et₂O) gave the additional acetate (*R*)-**80** as a brown oil (194 mg, 20% yield, 91% *ee*) and the unreacted alcohol (*S*)-**74** (487 mg, 90% *ee* (determined for the corresponding acetate)), which could be inverted into the desired (*R*)-**74** by using the Mitsunobu reaction (see below).

Deacetylation of (1R)-2-methyl-4-oxo-2-cyclopenten-1-yl acetate (80)

A stock solution of guanidine (0.5 M in methanol) was prepared by adding sodium (350 mg, 15.0 mmol) to ice-cooled methanol (30 mL) under an argon atmosphere. When all the sodium had reacted, guanidine carbonate (2.77 g, 15.0 mmol) was added. The resulting solution was stirred at 25 °C for 30 min, and then the mixture was allowed to settle out the precipitated salts.

A flamed-dried round bottom flask was charged with (1*R*)-2-methyl-4-oxo-2-cyclopenten-1-yl acetate ((*R*)-**80**) (420 mg, 2.73 mmol) in abs. methanol (3 mL) under an argon atmosphere. The reaction mixture was cooled to 0 °C and the solution of 0.5 M guanidine in methanol prepared as described above was added dropwise. The reaction mixture was stirred below 15 °C for 5 min. The completion of the reaction was checked by TLC (Et₂O). Glacial acetic acid (0.17 mL) was then added to the reaction mixture to neutralize the guanidine. The reaction mixture was stirred for 5 min, and then the solvent was evaporated at reduced pressure to give a thick slurry. The residue was partitioned between water (100 mL) and toluene-EtOAc (1:1, 100 mL). The aqueous layer was neutralized by 2 M HCl and further extracted with EtOAc. The combined organic layer was washed with H₂O, brine and dried over Na₂SO₄. After removal of the solvents, the obtained crude product was purified by column chromatography (Et₂O) to give (4*R*)-4-hydroxy-2-iodo-3-methyl-2-cyclopenten-1-one [(*R*)-**74**; 217 mg, 71%, 91% *ee* (determined for the corresponding acetate (*R*)-**80**)].

 $[\alpha]_{D}^{20}$ –4.7 (c 0.35, CH₂Cl₂)

HPLC (Determined for the corresponding acetate (R)-80) (Chiralcel OJ, heptane:i-PrOH = 90:10, 0.5 mL/min); t_R (min) = 25.118 (major), 30.043 (minor); 91% ee.

¹**H NMR** (CDCl₃, 300 MHz): δ = 5.92-5.86 (m, 1H), 4.76-4.67 (br, s, 1H), 2.90-2.72 (br, s, 1H), 2.72 (dd, J = 6.19, 18.36 Hz, 1H), 2.25 (dd, J = 2.65, 18.36 Hz, 1H), 2.10 (br, s, 3H) ppm.

IR (neat): 3394 (br), 1683 (s), 1624 (m), 1379 (w), 1294 (w), 1194 (w), 1077 (w) cm⁻¹.

MS (EI, 70 eV), *m/z* (%): 112 (M⁺, 100), 97 (34), 84 (33), 69 (69), 55 (20).

C₆H₈O₂ HRMS (EI): Calcd.: 112.0524 Found: 112.0517

Mitsunobu inversion of (4S)-4-hydroxy-2-iodo-3-methylcyclopent-2-en-1-one ((S)-74)

Formic acid (0.23 mL, 6.0 mmol) was added dropwise to a mixture of (4S)-4-hydroxy-2-iodo-3-methylcyclopent-2-en-1-one ((S)-74) (336 mg, 3.0 mmol) and PPh₃ (1.57 g, 6.0 mmol) in THF (10 mL) under an argon atmosphere. The reaction mixture was cooled to 10 °C (ice bath), and was maintained below 15 °C while DEAD (1.10 mL, 6.0 mmol) was added dropwise. The reaction mixture was warmed to 25 °C and stirred for 12 h. The solvents were evaporated at reduced pressure and the residue was dissolved in tert-butyl methyl ether (TBME; 20 mL). To reaction mixture was slowly added hexane (40 mL). The was stirred for 20 min at 25 °C and then was filtered. The residue was washed with 1:1 TBME:hexane (2 x 100 mL). The combined filtrate was concentrated to give an oil, which was further dissolved in abs. methanol (30 mL). To the solution was added gradually neutral alumina (20.0 g). The reaction mixture was stirred at 25 °C for 5 h to saponified the formate ester intermediate. The mixture was filtered through a glass-fritted funnel, and the residue was washed with methanol (3 x 100 mL). After removal of the solvents, the resulting crude product was purified by column chromatography (Et₂O) to give (4R)-4-hydroxy-2-iodo-3methylcyclopent-2-en-1-one ((R)-74) as a brown oil (252 mg, 75% yield, 91% ee (determined for the corresponding acetate)).

(4R)-4-{[tert-Butyl(dimethyl)silyl]oxy}-2-iodo-3-methylcyclopent-2-en-1-one ((R)-76)

Imidazole (2.13 g, 31.4 mmol, 1.50 equiv) was added to a solution of (4R)-4-hydroxy-3-methylcyclopent-2-en-1-one ((R)-**74**) (2.34 g, 20.9 mmol) in DMF (50 mL) followed by gradually adding TBDMSCl (4.73 g, 31.4 mmol, 1.50 equiv) at 25 °C. The reaction mixture was stirred at 25 °C for 12 h. The reaction mixture was poured into ice-cooled water, and was extracted with Et₂O (3 x 50 mL). The combined organic phase was washed with brine and dried over MgSO₄. The crude product which was obtained as a brown oil was used in the next step without purification.

 I_2 (1.50 equiv, 8.0 g, 31.4 mmol) and PDC (0.30 equiv, 2.36 g, 6.27 mmol) were added to the solution of the crude (4*R*)-4-{[tert-butyl(dimethyl)silyl]oxy}-3-methylcyclopent-2-en-1-one obtained as described above in dry CH_2Cl_2 (180 mL). The reaction mixture was stirred at 25 °C for 24 h. Additional I_2 (1.0 equiv, 5.30 g, 20.9 mmol) was added and the reaction mixture was stirred for additional 24 h. The mixture was filtered and the residue was washed with pentane. The combined organic layer was washed with H_2O , a saturated $Na_2S_2O_3$ solution, brine and dried over $MgSO_4$. After purification by column chromatography (silica gel, 25% Et_2O :pentane, 0.3% Et_3N), the product (*R*)-76 was obtained as a yellow solid (5.37 g, 73% yield).

The data were in agreement with *rac-***76**.

(1R,4R)-4-{[tert-Butyl(dimethyl)silyl]oxy}-2-iodo-3-methylcyclopent-2-en-1-ol (77b)

A flame-dried round bottom flask equipped with a magnetic stirring bar, an argon inlet and a rubber septum was charged with (*S*)-diphenylprolinol (193 mg, 0.76 mmol, 5 mol%) and THF (16 mL). B(OMe)₃ (90 μL, 0.76 mmol, 5 mol%) was added to the solution, and the reaction mixture was stirred at 25 °C for 1 h. The borane-*N*,*N*-diethylaniline complex (2.71 mL, 15.3 mmol) was added dropwise followed by the slow addition of a solution of (4*R*)-4-{[*tert*-butyl(dimethyl)silyl]oxy}-3-methylcyclopent-2-en-1-one ((*R*)-**76**) (5.37 g, 15.3 mmol) in THF (16 mL) over 1 h. The reaction mixture was stirred at 25 °C for 1.5 h, then was carefully quenched with MeOH (7 mL). The solvents were evaporated under reduced pressure. The residue oil was partitioned between H₂O and Et₂O. The organic phase was collected and the aqueous phase was further extracted with Et₂O (3 x 50 mL). The combined organic phase was washed with 7% Na₂CO₃ solution, brine and dried over Na₂SO₄. The solvents were evaporated affording the crude product which was purified by column chromatography (silica gel, 20% Et₂O:pentane) to give the pure allylic alcohol (1*R*, 4*R*)-**77b** as a major product in 95% yield (5.13 g, 99% *ee*). The separable minor product, diastereoisomer (1*R*, 4*S*)-**77a**, was obtained in less than 5% yield.

(1R,4R)-4-{[tert-Butyl(dimethyl)silyl]oxy}-2-iodo-3-methylcyclopent-2-en-1-yl 2,3,4,5,6-pentafluorobenzoate (78b)

TBSO Me

$$F_5C_6COCI$$
, Pyridine,

 $DMAP$, Et_2O , rt , $2h$
 $TBSO Me$
 $(1R, 4R)$ -77b

 $(1R, 4R)$ -78b

Pyridine (1.30 equiv, 1.52 mL, 18.8 mmol), DMAP (0.10 equiv, 177 mg, 1.45 mmol) and pentafluorobenzoyl chloride (1.30 equiv, 2.71 mL, 18.8 mmol) were added to the solution of the allylic alcohol (1R, 4R)-77b (5.13 g, 14.5 mmol) in dry Et₂O (85 mL) at 25 °C. The resulting suspension was stirred at 25 °C for 2 h, and then was poured into a saturated NH₄Cl solution. The mixture was extracted with Et₂O (3 x 50 mL). The combined organic phase was washed with a saturated NaHCO₃ solution, brine and dried over MgSO₄. Purification by column chromatography (silica gel, 10% CH₂Cl₂:pentane) afforded the product (1R, 4R)-78b as a white solid (7.23 g, 91% yield, 99% ee).

7-Methoxy-4-vinyl-1,2-dihydronaphthalene (Dane's diene; 81)

A solution of 6-methoxytetralone (6.34 g, 36.0 mmol) in THF (36 mL) was added to a solution of vinylmagnesium bromide (1.60 M in THF, 1.20 equiv, 25.0 mL) over 30 min. The reaction mixture was heated at reflux for 1 h. The reaction mixture was cooled in ice bath and a saturated NH₄Cl solution was added. The layers were separated, and the aqueous layer was extracted with Et_2O (3 x 50 mol). The etheral phases were combined, washed with brine, dried over Na₂SO₄. The solvents were evaporated to give the resulting allylic alcohol as a brown oil.

Quinoline (0.5 equiv, 2.25 mL) and a crystal of iodine were added to a solution of the crude allylic alcohol obtained as described above in dry benzene (135 mL). The reaction flask was fitted with a Dean-Stark apparatus, and the reaction mixture was heated at reflux under a nitrogen atmosphere until the theoretical amount of water had been removed. The reaction mixture was cooled, washed with a saturated NaHCO₃ solution, brine and dried over MgSO₄. Purification by column chromatography (silica gel: 25% Et₂O:pentane) gave 7-methoxy-4-vinyl-1,2-dihydronaphthalene (Dane's diene; **81**) in 5.54 g (83% yield). The data were in agreement with those reported.

¹**H NMR** (CDCl₃, 300 MHz): δ = 7.19 (d, J = 8.85 Hz, 1H), 6.69-6.60 (m, 2H), 6.58-6.45 (m, 1H), 5.98 (dt, J = 0.89, 4.87 Hz, 1H), 5.43 (dd, J = 1.77, 17.36 HZ, 1H), 5.09 (dd, J = 1.77, 10.84 Hz, 1H), 3.72 (s, 3H), 2.65 (t, J = 7.80 Hz, 2H), 2.27-2.14 (m, 2H) ppm. ¹³**C NMR** (CDCl₃, 75 MHz): δ = 159.0, 138.9, 136.6, 136.1, 127.6, 125.4, 124.5, 115.3, 114.2, 111.2, 55.6, 29.1, 23.6 ppm.

Di[2-(6-methoxy-3,4-dihydro-1-naphthalenyl)ethyl]zinc (71)

- <u>a) Hydroboration step:</u> A flame-dried Schlenk flask equipped with a magnetic stirring bar, an argon inlet and a rubber septum was charged with Dane's diene (**81**) (3.56 g, 19.1 mmol) and cooled to 0 °C in an ice bath. Diethylborane (Et₂BH; 1.0 equiv, 4.92 mL) which was prepared by mixing BH₃·Me₂S (1.64 mL) and Et₃B (3.28 mL) in ratio 1:2 was added dropwise. The reaction mixture was stirred at 0 °C for 3 h. The volatiles were evaporated under high vacuum (0.1 mmHg) at 0 °C affording the crude hydroboration product.
- b) Boron-Zinc exchange step: The organoborane prepared above was placed under an argon atmosphere, and then Et_2Zn (2.0 equiv, 4.11 mL) was added at 0 °C. The reaction mixture was warmed to 25 °C and stirred for 16 h. The excess of Et_2Zn and Et_3B which was formed were evaporated under high vacuum (0.1 mmHg) at 25 °C. The resulting dialkylzinc was dissolved in toluene (5 mL) and stirred for 10 min then was evaporated under high vacuum. The process (addition of toluene (5 mL), then pumping off) was repeated 2 times to ensure the removal of residual Et_2Zn . The resulting dialkylzinc was dissolved in THF (5 mL) and titrated yielding the dialkylzinc **71** as a solution in THF.

(1R, 2R)-tert-Butyl $(\{3\text{-iodo-}2\text{-}[2\text{-}(6\text{-methoxy-}3\text{,}4\text{-dihydronaphthalen-}1\text{-yl})\text{ethyl}]$ -2-methylcvclopent-3-en-1-vl}oxv)dimethylsilane (82)

A flame-dried round bottom flask equipped with a magnetic stirring bar, an argon inlet and a rubber septum was charged with a CuCN-2LiCl solution (1.0 M in THF, 2.40 mL, 2.40 mmol, 2.40 equiv). The solution was cooled to 0 °C in an ice bath, and then the dialkylzinc **71** (2.40 M in THF, 1.0 mL, 2.40 mmol, 2.40 equiv) was added. The reaction mixture was stirred at 0 °C for 30 min. The ice bath was removed then the solution of (1R, 4R)-78b (548 mg, 1.0 mmol) in THF (2 mL) was added dropwise at 25 °C. The reaction mixture was stirred at 25 °C. The complete consumption of the starting material was checked by TLC. The reaction mixture was poured into a saturated NH₄Cl solution (contained 25 % of aqueous NH₃), extracted with Et₂O (3 x 25 mL). The combined organic phase was washed with brine and dried over MgSO₄. After purification by column chromatography (silica gel, 5% CH₂Cl₂:pentane), the product (1R, 2R)-82 was obtained as a colourless oil (346 mg, 66% yield).

HPLC (Determined for the resulting alcohol) (Chiralcel OJ, heptane:*i*-PrOH = 85:15, 0.5 mL/min); t_R (min) = 16.134 (minor), 18.919 (major), 97% ee. $[\alpha]_D^{20}$ -10.4 (c 0.365, Et₂O)

¹**H NMR** (for the resulting alcohol) (C₆D₆, 400 MHz): δ = 7.31 (d, J = 8.38 Hz, 1H), 6.53 (dd, J = 2.61, 8.38 Hz, 1H), 6.47 (d, J = 2.61 Hz, 1H), 5.55-5.52 (m, 1H), 5.52-5.48 (m, 1H), 3.46-3.39 (m, 1H), 3.11 (s, 3H), 2.46-2.35 (m, 1H), 2.35-2.23 (m, 3H), 1.88 (ddd, J = 2.81, 7.70, 16.00 Hz, 1H), 1.84-1.76 (m, 2H), 1.69 (ddd, J = 2.22, 6.10, 16.00 Hz, 1H), 1.53-1.36 (m, 2H), 0.87 (br, s, 1H), 0.62 (s, 3H) ppm.

¹³C NMR (for the resulting alcohol) (C_6D_6 , 100 MHz): $\delta = 158.9$, 138.7, 137.6, 135.7, 128.4, 124.8, 122.3, 114.2, 111.3, 108.6, 76.7, 54.6, 54.4, 42.4, 35.3, 29.2, 28.7, 26.1, 23.4 ppm. **IR** (neat): 2927 (m), 1606 (w), 1499 (w), 1249 (s), 1114 (s), 861 (s), 835 (s), 774 (s) cm⁻¹.

MS (EI, 70 eV), *m/z* (%): 522 (4), 465 (4), 397 (26), 265 (27), 187 (100), 73 (43).

 $C_{25}H_{37}IO_2Si$ HRMS (EI): Calcd.: 522.1451 [M-H₂]⁺

Found: 522.1428 [M-H₂]⁺

(6bR,8aS,9R,11aS,11bR)-4-Methoxy-8a-methyl-1,7,8,8a,9,11b-hexahydro-2H-pentaleno-[6a',1':3,1]cvclopropa[1,2-a]naphthalen-9-ol (85)

A flame-dried round bottom flask equipped with a magnetic stirring bar, an argon inlet and a rubber septum was charged with the cycloalkenyl iodide (1R, 2R)-82 (173 mg, 0.33 mmol) and THF (20 mL). Ph₃P (26 mg, 0.10 mmol, 0.30 equiv), Ag₂CO₃ (100 mg, 0.36 mmol, 1.10

equiv) and $Pd(OAc)_2$ (11 mg, 0.05 mmol, 0.15 equiv) were added to the reaction mixture. The resulting suspension was stirred at 25 °C for 15 min, and then was heated at 65 °C for 16 h. A black suspension resulted after 10-20 min at 65 °C. After GC-analysis of a filtered aliquot showed that the reaction had proceeded to the completion, the suspension was cooled to 25 °C and filtered through a plug of silica gel (Et₂O), and the filtrate was concentrated to give the crude Heck product as a yellow oil. This sample was dissolved in THF (3.3 mL), and a TBAF solution (1.0 M in THF, 1.0 mL) was added at 0 °C. The reaction mixture was stirred at 25 °C for 16 h and quenched with a saturated NH₄Cl solution. The mixture was extracted with Et₂O (3 x 25 mL). The combined organic phase was washed with brine and dried over Na₂SO₄. The crude product was purified by column chromatography (silica gel, 40% Et₂O:pentane) to provide the product **85** as a colourless oil (53 mg, 57% yield).

The product decomposes slowly in a chloroform solution.

¹**H NMR** (C₆D₆, 400 MHz): δ = 7.26 (d, J = 9.39 Hz, 1H), 6.67-6.63 (m, 2H), 5.60 (dd, J = 2.35, 5.87 Hz, 1H), 5.48 (d, J = 5.87 Hz, 1H), 3.89 (br, s, 1H), 3.31 (s, 3H), 2.75-2.63 (m, 1H), 2.61-2.50 (m, 1H, 2.31-2.21 (m, 1H), 2.13-2.03 (m, 1H), 1.96-1.85 (m, 2H), 1.66-1.55 (m, 1H), 1.42 (dd, J = 5.09, 7.04 Hz, 1H), 1.09-0.97 (m, 1H), 0.85 (s, 3H), 0.79 (br, s, 1H) ppm. ¹³**C NMR** (C₆D₆, 100 MHz): δ = 157.7, 138.0, 134.9, 132.5, 129.6, 128.4, 114.2, 112.1, 81.9, 57.5, 55.3, 54.6, 37.0, 35.1, 30.3, 29.2, 25.1, 23.1, 22.2 ppm.

IR (neat): 3386 (br), 2930 (m), 1725 (m), 1606 (m), 1497 (m), 1454 (m), 1243 (s), 1111 (s), 1034 (s), 811 (s), 734 (s) cm⁻¹.

MS (EI, 70 eV), *m/z* (%): 282 (M⁺, 7), 264 (100), 249 (57), 234 (16), 221 (10), 202 (17), 189 (12), 178 (12), 165 (16), 152 (9), 141 (7), 128 (12), 115 (15), 101 (7), 91 (11).

 $C_{19}H_{22}O_2$

HRMS (EI):

Calcd.: 282.1620 Found: 282.1628

(2R,3R)-3- $\{[tert$ -Butyl(dimethyl)silyl]oxy}-2-[2-(6-methoxy-3,4-dihydronaphthalen-1-yl)ethyl]-2-methylcyclopentanone (87)

A flame-dried round bottom flask equipped with a magnetic stirring bar, an argon inlet and a rubber septum was charged with the cycloalkenyl iodide **82** (131 mg, 0.25 mmol) and THF (2 mL). The reaction mixture was cooled to –78 °C, and then *t*-BuLi (1.53 M in pentane, 0.50 mmol, 0.33 mL) was added dropwise. The reaction mixture was stirred at –78 °C for 30 min, and then B(OMe)₃ (neat, 70 μL, 0.63 mmol) was added dropwise. The reaction mixture was stirred at temperatures from –78 °C to 25 °C for 24 h, then a suspension of NaBO₃·4H₂O (385 mg, 2.50 mmol) in H₂O (3 mL) was added at 25 °C. After stirring at 25 °C for 24 h, the reaction mixture was poured into water, extracted with Et₂O (3 x 25 mL). The combined organic phase was washed with brine and dried over MgSO₄. The solvents were evaporated and the crude product was purified by column chromatography (silica gel, 10% Et₂O:pentane, 0.1% Et₃N) to yield the ketone (2*R*, 3*R*)-87 as a colourless oil (46 mg, 45% yield).

 $[\alpha]_D^{20} + 4.2 \text{ (c } 0.29, \text{CH}_2\text{Cl}_2)$

¹**H NMR** (C₆D₆, 300 MHz): δ = 7.68 (d, J = 8.82 Hz, 1H), 6.75 (dd, J = 2.65, 8.82 Hz, 1H), 6.57 (d, J = 2.65 Hz, 1H), 6.15-6.05 (m, 1H), 3.80 (t, J = 5.29 Hz, 1H), 3.34 (s, 3H), 2.60-2.49

(m, 4H), 2.49-2.35 (m, 2H), 2.30-2.15 (m, 1H), 1.98-1.82 (m, 1H), 1.75-1.57 (m, 4H), 0.92 (s, 3H), 0.90 (s, 9H), 0.02 (s, 3H), 0.01 (s, 3H) ppm.

¹³C NMR (C_6D_6 , 75 MHz): δ = 221.85, 163.01, 142.72, 140.11, 133.59, 129.32, 121.64, 117.51, 116.81, 82.33, 58.61, 57.80, 38.22, 34.98, 33.71, 32.50, 30.93, 29.80 (3 carbons), 27.50, 23.89, 22.05, -0.38, -0.90 ppm.

IR (neat): 2929 (m), 1739 (s), 1606 (m), 1496 (m), 1463 (m), 1255 (s), 1157 (m), 1110 (m), 1039 (m), 836 (s), 776 (s) cm⁻¹.

MS (EI, 70 eV), m/z (%): 414 (M⁺, 8), 187 (100), 174 (2), 161 (2), 146 (2), 73 (2).

C₂₅H₃₈O₃Si HRMS (EI): Calcd.: 414.2590 Found: 414.2571

3-Methoxyestra-1(10),2,4,8,14-pentaen-17-one (Torgov diene) (67)

A flame-dried round bottom flask equipped with a magnetic stirring bar, an argon inlet and a rubber septum was charged with the ketone (2R, 3R)-87 (40 mg, 0.10 mmol), dry benzene (10 mL) and anhydrous p-TsOH (114 mg). The reaction mixture was stirred at 25 °C for 12 h then was diluted with Et₂O, washed with 5% Na₂CO₃, and dried over MgSO₄.

The crude product was dissolved in THF (1 mL) and cooled to 0 $^{\circ}$ C. A TBAF solution (1.0 M in THF, 0.2 mL) was added to the reaction mixture. The reaction mixture was stirred at 25 $^{\circ}$ C for 16 h then was poured into a saturated NH₄Cl solution, extracted with Et₂O (3 x 10 mL). The combined organic phase was washed with brine and dried over Na₂SO₄.

The crude alcohol was dissolved in Et_2O (4 mL) and CH_2Cl_2 (12 mL). The reaction mixture was cooled to 0 °C. To the mixture were added *Celite* (77 mg) and CrO_3 (30 mg). The reaction mixture was stirred at 25 °C for 12 h. The resulting suspension was filtered and washed with Et_2O . The solvents were evaporated. The crude product was purified by column chromatography (silica gel, 20% Et_2O :pentane) affording the Torgov diene (67) as a yellow solid (17 mg, 61% yield).

mp = 141-144 °C (Lit.: mp = 144-145 °C)^{96, 99}

HPLC (Chiralcel OJ, heptane:i-PrOH = 80:20, 0.5 mL/min); t_R (min) = 19.896 (major), 38.345 (major); 99% ee.

 $[\alpha]_D^{20} = -95.6$ (c 0.50, CHCl₃) (Lit.: $[\alpha]_D^{20} = -102.6$ (c 0.904, CHCl₃)^{96, 99}

¹**H NMR** (CDCl₃, 400 MHz): $\delta = 7.24$ (d, J = 8.22 Hz, 1H), 6.76-6.70 (m, 2H), 5.85 (t, J = 2.54 Hz, 1H), 3.80 (s, 3H), 3.30 (d, J = 23.48 Hz, 1H), 2.92 (dd, J = 3.13, 23.48 Hz, 1H), 2.82-2.75 (m, 2H), 2.68-2.54 (m, 3H), 2.35-2.24 (m, 1H), 2.06-1.99 (m, 1H), 1.63-1.53 (m, 1H), 1.13 (s, 3H) ppm.

¹³C NMR (CDCl₃, 100 MHz): δ = 220.18, 158.91, 147.15, 138.40, 130.09, 128.83, 125.55, 124.35, 114.89, 113.86, 111.38, 55.50, 49.27, 42.17, 28.67, 27.57, 23.18, 22.98, 20.81 ppm.

IR (neat): 1735 (s), 1425 (m), 1250 (s), 1139 (s), 1037 (s), 816 (s), 792 (s) cm⁻¹.

MS (EI, 70 eV), *m/z* (%): 280 (M⁺, 91), 252 (100), 237 (30), 223 (10), 165 (8).

C₁₉H₂₀O₂ HRMS (EI): Calcd.: 280.1463 Found: 280.1454 Abbreviations 119

6. Abbreviations

Ac acetyl br broad tert-butyl t-Bu cat. catalytic cyclohexyl *c*-Hex ° C degree celcius

doublet d

chemical shift δ

DEAD diethyl azodicarboxylate **DMAP** 4-dimethylaminopyridine dimethylformamide **DMF** dimethylsulfoxide **DMSO**

1,1´-bisdiphenylphosphinoferrocene dppf

dibenzylideneacetone dba enantiomeric excess ee

equivalent equiv. Et ethyl

EtOAc ethyl acetate ΕI electron ionization FG functional group GC gas chromatography

h

HPLC high-pressure liquid chromatography **HRMS** high resolution mass spectroscopy

Hz herz *i*-Pr isopropyl

IR infrared spectroscopy coupling constant JLG leaving group multiplet m molar M Me methyl min. minute melting point mp.

MMPP magnesium methylperphtalate

MS mass spectroscopy M^{+} molecular ion peak

millimole mmol

N-methyl-pyrrolidinone **NMP** nuclear magnetic resonance **NMR**

Nu nucleophile

PDC pyridinium dichlorochromate

Pent pentyl

PG protecting group

Ph phenyl pyridine рy quartet q quant. quantitative racemic rac

Abbreviations 120

singlet S triplet t

THF

tetrahydrofuran thin layer chromatography chlorotrimethylsilane typical procedure retention time TLC TMSCl TP t_R

Curriculum vitae 121

Curriculum vitae

Name: Darunee Soorukram
Date of birth: 15 September 1977
Place of birth: Buriram/Thailand

Nationality: Thai Marital status: Single

Education Background

06/2003-present: Ph.D. student at the Ludwig-Maximilians-University, Munich,

Germany under the guidance of Prof. Dr. Paul Knochel

Thesis title: "Copper(I)-Mediated Regio- and Stereoselective Allylic Substitution Reactions and Their Applications to Natural Product

Syntheses"

2000-2003: Master of Science (Organic Chemistry) at Mahidol University,

Bangkok, Thailand under the guidance of Prof. Dr. Manat Pohmakotr **Thesis title**: "Reactions of Vicinal Dianion of Chiral Succinic Acid

Derivatives" **Scholarships**:

-The Development and Promotion of Science and Technology Talents

Project (DPST), Thailand

-Partially support from Postgraduate Education and Research

Program in Chemistry (PERCH), Thailand

1996-1999: Bachelor of Science (Chemistry) at Khon Kaen University, Thailand

Scholarship:

-The Development and Promotion of Science and Technology Talents

Project (DPST), Thailand

Publications

- [1] Pohmakotr, M.; <u>Soorukram, D.</u>; Tuchinda, P.; Prabpai, S.; Kongsaeree, P.; Reutrakul, V., "Highly diastereoselective alkylation of vicinal dianions of chiral succinic acid derivatives: a new general strategy to (*R*)-β-arylmethyl-γ-butyrolactones" *Tetrahedron Lett.* **2004**, *45*, 4315-4318.
- [2] Calaza, I. M.; Yang, X.; <u>Soorukram, D.</u>; Knochel, P., "Stereoselective S_N2-substitutions using polyfunctional lithium arylcuprates prepared by an iodine-copper exchange" *Org. Lett.* **2004**, *6*, 529-531.
- [3] Soorukram, D.; Knochel, P., "Enantioselective Synthesis of α -Ionone Derivatives Using an Anti S_N2 ' Substitution of Functionalized Zinc Organometallics" *Org. Lett.* **2004**, *6*, 2409-2411.
- [4] <u>Soorukram, D.</u>; Knochel, P., "Copper Catalyzed Preparation of Ketones bearing an α-Chiral Center" *Angew. Chem. Int. Ed.* **2006**, *45*, 3686-3689.
- [5] <u>Soorukram, D.</u>; Knochel, P., "A Practical Synthesis of Optically Active Chiral Ketones in High Enantiomeric Excess" *Synthesis (accepted)*.
- [6] <u>Soorukram, D.</u>; Knochel, P., "Enantioselective Synthesis of (+)-Estrone" (*manuscript submitted for publication*).
- [7] <u>Soorukram, D.</u>; Metzger, A.; Knochel, P., "Copper-Mediated Stereoselective Allylic Substitution Reactions" (*manuscript in preparation*).

Curriculum vitae 122

Oral communication and poster presentations

[1] Soorukram, D.; Knochel, P.; "Stereoselective Allylic Substitutions of Functionalized Zinc Organometallic" Poster at OMCOS13, 17 -21 July, 2005, Geneva, Switzerland

- [2] 9. International SFB-Symposium, 10-11 October, 2005, Aachen, Germany
- [3] "Formal Total Synthesis of (+)-Estrone via Asymmetric Allylic Substitution" Oral presentation, 2006, Ludwig-Maximilians-Universität, Munich, Germany
- [4] Soorukram, D.; Knochel, P.; "Copper Catalyzed Preparation of Ketones bearing an α-Stereogenic Center" Poster at 1st European Chemistry Congress, 27-31 August, 2006, Budapest, Hungary

Languages

Thai Mother Tongue

English Fluent written and spoken

German Basic Level